

# DESIGN ENVELOPE 4380 VIL 50-125 (2×2×5) 5012H-001.1 SUBMITTAL

File No: 101.5743IEC Date: NOVEMBER 08, 2021 Supersedes: NEW Date: NEW

Job:	Representative:	
	Order No:	Date:
Engineer:	Submitted by:	Date:
Contractor:	Approved by:	Date:

# PUMP DESIGN DATA

No. of pumps:	Tag:
Capacity:L/s (USgpm)	Head:m (ft)
Liquid:	Viscosity:
Temperature: °C (°F)	Specific gravity:
Suction: 50 mm (2")	Discharge: 50 mm (2")

MEI ≥ 0.70

# MATERIALS OF CONSTRUCTION

## □ PN 16

- CONSTRUCTION: LPDESF E-coated ductile iron A536 Gr 65-45-12, stainless fitted CONSTRUCTION: SS Cast Stainless Steel ASTM A743 CF8M Type 316 □ PN 25
  - CONSTRUCTION: HPDESF E-coated ductile iron A536 Gr 120-90-2, stainless fitted

## MAXIMUM PUMP OPERATING CONDITIONS

- PN 16 16 bars at 49°C (232 psig at 120°F) 7 bars at 150°C (100 psig at 300°F)
- PN 25 25 bars at 65°c (362 psig at 149°F) 21 bars at 150°C (304 psig at 300°F)

## FLOW READOUT ACCURACY

The Design Envelope model selected will provide flow reading on the controls local keypad & digitally for the вмs. The model readout will be factory tested to ensure ±5% accuracy.

# DEPM MOTOR AND CONTROL DATA

kW:	1.1		
RPM:	3000		
Motor enclosure:	TEFC		
Volts / Phase:	□ 200-240V/1ph □ 380-480V/3ph		
	For 200-240V/3ph or 575V/3ph,		
	see File #:101.5506IEC		
Efficiency:	IE5		
Orientation:	□ L5 (default) □ L6		
Protocol (standard):	□ BACNET <sup>™</sup> MS/TP		
	□ BACnet <sup>™</sup> TCP/IP		
	🗆 Modbus rtu		
Control enclosure:	🗆 Indoor – IP 55		
	🗆 Outdoor – IP 66		
Fused disconnect switch:	See File 100.8131		
EMI/RFI control:	Integrated filter designed to meet		
	en61800-3		
Harmonic suppression:	Equivalent: 5% Ac line reactor - Sup-		
	porting IEEE 519-1992 requirements**		
-	Fan-cooled, surface cooling		
Ambient temperature:	$\therefore$ -10°C to +40°C up to 1000 meters		
	above sea level (+14°F to +104°F,		
Analogija	3300 ft)		
Analog I/0:	Two inputs, one output. Output can be configured for voltage		
	or current		
Digital 1/0:	Two inputs, two outputs. Outputs		
Digital 1/01	can be configured as inputs		
Relay outputs:	Two programmable		
Communication port:			
•			

\*\* If supplied with the system electrical details, Armstrong will run a computer simulation of the system wide harmonics. If system harmonic levels are exceeded Armstrong can also recommend additional harmonic mitigation and the costs for such mitigation.

## MECHANICAL SEAL DESIGN DATA

Seal type: 2A Stationary seat: Silicone carbide Secondary seal: EPDM Spring: Stainless steel Rotating hardware: Stainless steel

FLUID TYPE	ALL GLYCOLS >	30% WT CONC	ALL OTHER NO	N-POTABLE FLUIDS	POTABLE (DRII	NKING) WATER
Temperature	up to 93°C / 200°F	over 93°C / 200°F	up to 93°c / 200°F	over 93°C / 200°F	up to 93°C / 200°F	over 93°C / 200°F
Rotating face	Silicone	carbide	Resin bonded carbon	Antimony loaded carbon	Resin bond	led carbon
Seat elastomer	EPDM (L-cup)	EPDM (O-ring)	EPDM (L-cup)	EPDM (O-ring)	EPDM (L-cup)	EPDM (O-ring)
Material code	SCsc l epss 2a	SCsc o epss 2A	C-sc l epss 2A	ACsc 0 epss 2A	C-sc l epss 2A	C-sc o epss 2A

Design Envelope 4380 VIL

## 2

# OPTIONS

# SENSORLESS BUNDLE (STANDARD)



Operation of pump without a remote sensor. Includes:

- Sensorless control
- Flow readout
- Constant flow
- Constant pressure

Minimum system pressure to be maintained

m (ft)

\* If minimum maintained system pressure is not known: Default to 40% of design head

# □ PARALLEL SENSORLESS



Operation of multiple pumps without a remote sensor

Minimum system pressure to be maintained m (ft)

 If minimum maintained system pressure is not known: Default to 40% of design head

# ENERGY PERFORMANCE BUNDLE



Provides energy savings on oversized systems by adjusting pump parameters to on-site conditions. Includes:

- Auto-flow balancing Automatically determines control curve between design flow at on-site system head, and minimum (zero-head) flow for energy savings
- Maximum flow control Limits flow rate to pre-set maximum for potential energy savings

Maximum flow rate

L/s (gpm)

\*Only available if sensorless bundle is enabled \*Available in single pump operation only

# **PROTECTION BUNDLE**



Protects other flow sensitive equipment by setting limits of pump operation. Includes: • Minimum flow control - Attempts to

- maintain flow rate to pre-set minimum to protect equipment in system
- Bypass valve control Actuates a bypass valve to protect flow sensitive equipment if pre-set minimum flow rate is reached

Minimum flow rate L/s (gpm)

\*Only available if sensorless bundle is enabled

# DUAL SEASON SETUP



Pre-sets heating and cooling parameters for pumps in 2-pipe systems

Cooling

Duty point \_\_\_\_\_ L/s (gpm) at m (ft)

Minimum system pressure to be maintained m (ft)

## Heating

Duty point L/s (gpm) at

\_\_\_\_\_ m (ft) Minimum system pressure to be maintained

m (ft)

\*Available in single pump operation only

# **OPTIONAL SERVICES**

# **ON-SITE PUMP COMMISSIONING**



## PUMP MANAGER

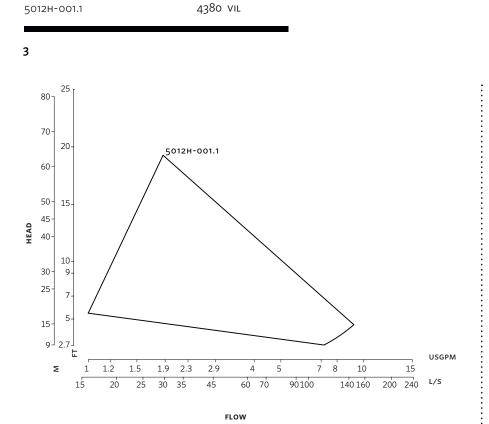


Online service for sustained pump performance and enhanced reliability.

Available in 3 or 5 year terms

\* Requires an internet connection to be provided by building

\* Includes an extended warranty for parts and labour (wearable parts excluded)



Design Envelope

## DIMENSION DATA

	INDOOR (IP55/TEFC)	OUTDOOR (IP66/TEFC)
Size:	50-125	50-125
кW:	1.1	1.1
RPM:	3000	3000
Frame:	71	71
AB:	365 (18.11)	394 (20.30)
в:	109 (4.31)	109 (4.31)
C:	89 (3.49)	89 (3.49)
CI:	-	70 (2.75)
D:	153 (6.02)	153 (6.02)
E:	152 (5.98)	163 (6.42)
s:	178 (7.01)	178 (7.01)
SD:	331 (13.03)	331 (13.03)
т:	79 (3.12)	79 (3.12)
Weight:	28.0 (62)	28.0 (62)

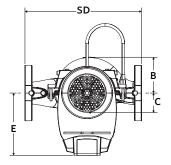
Dimensions – mm (inch) Weight – kg (lbs)

• Tolerance of ±3 mm (±0.125") should be used

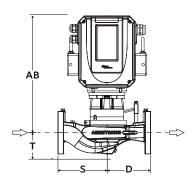
• For exact installation, data please write factory for certified dimensions

## INDOOR

SUBMITTAL

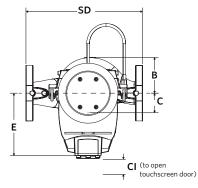


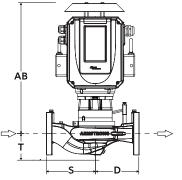
Performance curves are for reference only.



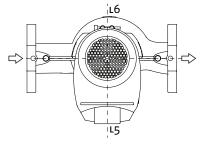
## OUTDOOR

Confirm current performance data with Armstrong ADEPT Quote or ADEPT Select selection software.





# CONTROL ORIENTATIONS



#### TORONTO

23 BERTRAND AVENUE TORONTO, ONTARIO CANADA, M1L 2P3 +1 416 755 2291

#### BUFFALO

93 EAST AVENUE NORTH TONAWANDA, NEW YORK U.S.A., 14120-6594 +1 716 693 8813

#### DROITWICH SPA

POINTON WAY, STONEBRIDGE CROSS BUSINESS PARK DROITWICH SPA, WORCESTERSHIRE UNITED KINGDOM, WR9 OLW +44 8444 145 145

#### MANCHESTER

WOLVERTON STREET MANCHESTER UNITED KINGDOM, M11 2ET +44 8444 145 145

#### BANGALORE

#59, FIRST FLOOR, 3RD MAIN MARGOSA ROAD, MALLESWARAM BANGALORE, INDIA, 560 003 +91 80 4906 3555

#### SHANGHAI

unit 903, 888 north sichuan rd. hongkou district, shanghai china, 200085 +86 21 5237 0909

#### SÃO PAULO

rua josé semião rodrigues agostinho, 1370 galpão 6 embu das artes sao paulo, brazil +55 11 4785 1330

#### LYON

93 RUE DE LA VILLETTE LYON, 69003 FRANCE +33 4 26 83 78 74

#### DUBAI

JAFZA VIEW 19, OFFICE 402 P.O.BOX 18226 JAFZA, DUBAI - UNITED ARAB EMIRATES +971 4 887 6775

#### MANNHEIM

DYNAMOSTRASSE 13 68165 mannheim germany +49 621 3999 9858

#### JIMBOLIA

STR CALEA MOTILOR NR. 2C JIMBOLIA 305400, JUD.TIMIS ROMANIA +40 256 360 030

ARMSTRONG FLUID TECHNOLOGY ESTABLISHED 1934

ARMSTRONGFLUIDTECHNOLOGY.COM