

DESIGN ENVELOPE 4380 VIL

1.25×1.25×5 (32-125) | 1205-002.0 | SUBMITTAL

_____ Representative: _

File No: 101.5737

Date: NOVEMBER 08, 2021

Supersedes: NEW

Date: NEW

	Or	rder No:	Date:		
Engineer:		bmitted by:			
Contractor:		pproved by:			
PUMP DESIGN DATA		DEPM MOTOR AND C	ONTROL DATA		
No. of pumps:	Tag:	_ HP:	2		
Capacity:USgpm (L/s)	Head: ft (m)	RPM:	3600		
Liquid:		Motor enclosure:			
•	•	: voits/Phase:	□ 200-240V/1ph □ 380-480V/3ph		
Temperature: °F (°C)		•	For 200-240V/3ph or 575V/3ph,		
Suction: 1.25" (32 mm)	Discharge: 1.25" (32 mm)		see File #: 101.5715		
UL STD 778 & CSA STD C22.2 NO.1	o8 certified	Efficiency:	cy: 1E5 on: □ L5 (default) □ L6		
Test report is supplied with each pump		· · · ·	: ☐ BACnet™ MS/TP ☐ BACnet™ TCP/IF		
rest report is supplied with each p	amp	: Frotocoi (Standard).	☐ Modbus RTU		
		: Control enclosure:	☐ Indoor – UL TYPE 12		
MATERIALS OF CONSTRUCTION		:	☐ Outdoor - UL TYPE 12,		
☐ ANSI 125			tested to TYPE 4X		
CONSTRUCTION: LPDEBF		Fused disconnect switch:	_		
E-coated ductile iron A 536 Gr	565-45-12, bronze fitted	ЕМІ/RFI control:	Integrated filter designed to meet		
		:	EN61800-3		
		Harmonic suppression:	Equivalent: 5% Ac line reactor - Sup-		
MAXIMUM PUMP OPERATIN	IG CONDITIONS		porting IEEE 519-1992 requirements*		
☐ ANSI 125			Fan-cooled, surface cooling		
175 psig at 150°F (12 bar at 65°C)		: Ambient temperature:	: -10°C to +40°C up to 1000 meters abov sea level (+14°F to +104°F, 3300 ft)		
140 psig at 250°F (10 bar at 121°C	<u>()</u>	: Analog (/o	Two inputs, one output. Output can		
		,alog 1/ 0.	be configured for voltage or current		
		Digital ı/o:	Two inputs, two outputs. Outputs ca		
FLOW READOUT ACCURACY			be configured as inputs		

MECHANICAL SEAL DESIGN DATA

The Design Envelope model selected will provide flow reading

on the controls local keypad & digitally for the BMs. The model readout will be factory tested to ensure $\pm 5\%$ accuracy.

Seal type: 2A Stationary seat: Silicone carbide Secondary seal: EPDM Spring: Stainless steel

Rotating hardware: Stainless steel

FLUID TYPE	ALL GLYCOLS > 30% WT CONC		ALL OTHER NON-POTABLE FLUIDS		POTABLE (DRINKING) WATER	
Temperature	up to 200°F / 93°C	over 200°F / 93°C	up to 200°F / 93°C	over 200°F / 93°C	up to 200°F / 93°C	over 200°F / 93°C
Rotating face	Silicone carbide		Resin bonded carbon	Antimony loaded carbon	Resin bonded carbon	
Seat elastomer	EPDM (L-cup)	EPDM (0-ring)	EPDM (L-cup)	EPDM (0-ring)	EPDM (L-cup)	EPDM (0-ring)
Material code	SCsc L EPSS 2A	SCsc o epss 2A	C-SC L EPSS 2A	ACsc o epss 2A	C-SC L EPSS 2A	C-SC O EPSS 2A

Relay outputs: Two programmable

** If supplied with the system electrical details, Armstrong will run a computer simulation of the system wide harmonics. If system harmonic levels are exceeded Armstrong can also recommend additional harmonic mitigation and the costs for such mitigation.

Communication port: 1-RS485

2

OPTIONS

SENSORLESS BUNDLE (STANDARD)



Operation of pump without a remote sensor. Includes:

- Sensorless control
- Flow readout
- Constant flow
- Constant pressure

Minimum system pressure to be maintained ft (m)

* If minimum maintained system pressure is not known: Default to 40% of design head

□ PARALLEL SENSORLESS



Operation of multiple pumps without a remote sensor

Minimum system pressure to be maintained ft (m)

* If minimum maintained system pressure is not known: Default to 40% of design head

☐ ENERGY PERFORMANCE BUNDLE



Provides energy savings on oversized systems by adjusting pump parameters to on-site conditions. Includes:

- Auto-flow balancing Automatically determines control curve between design flow at on-site system head, and minimum (zerohead) flow for energy savings
- Maximum flow control Limits flow rate to pre-set maximum for potential energy savings

Maximum flow rate gpm (L/s)

□ PROTECTION BUNDLE



Protects other flow sensitive equipment by setting limits of pump operation. Includes:

- Minimum flow control Attempts to maintain flow rate to pre-set minimum to protect equipment in system
- Bypass valve control Actuates a bypass valve to protect flow sensitive equipment if pre-set minimum flow rate is reached

Minimum flow rate gpm (L/s)

☐ DUAL SEASON SETUP



Pre-sets heating and cooling parameters for pumps in 2-pipe systems

Cooling

Cooling		
Duty point	gpm (L/s) at	ft (m)
Minimum system	m pressure to be maint	ained
	ft (m)	
Heating		
Duty point	gpm (L/s) at	ft (m)
Minimum system	m pressure to be maint	ained
	ft (m)	

OPTIONAL SERVICES

ON-SITE PUMP COMMISSIONING



PUMP MANAGER



Online service for sustained pump performance and enhanced reliability.

Available in 3 or 5 year terms

- * Requires an internet connection to be provided by building
- * Includes an extended warranty for parts and labour (wearable parts excluded)

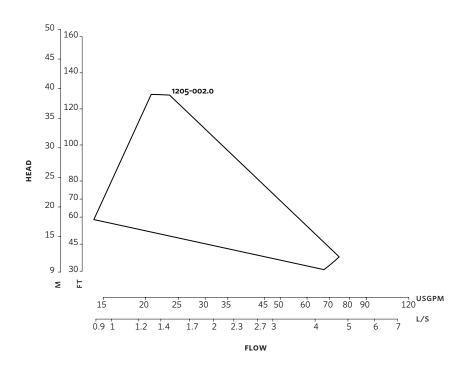
^{*}Only available if sensorless bundle is enabled

^{*}Available in single pump operation only

^{*}Only available if sensorless bundle is enabled

^{*}Available in single pump operation only

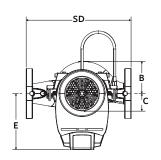
3



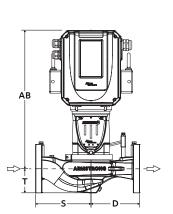
Performance curves are for reference only.

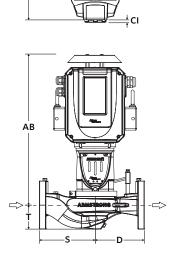
Confirm current performance data with Armstrong ADEPT Quote or ADEPT Select selection software.

OUTDOOR



INDOOR





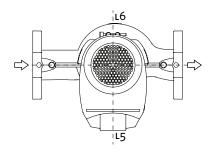
DIMENSION DATA

	INDOOR (UL TYPE 12/TEFC)	OUTDOOR (UL TYPE 12,
		TESTED TO TYPE 4X)
Size:	1.25×1.25×5	1.25×1.25×5
HP:	2	2
RPM:	3600	3600
Frame:	71	71
AB:	14.53 (369)	15.66 (398)
в:	3.51 (89)	3.51 (89)
c:	3.20 (81)	3.20 (81)
CI:	_	2.75 (70)
D:	5.26 (134)	5.26 (134)
E:	5.99 (152)	6.41 (163)
s:	5.76 (146)	5.76 (146)
SD:	11.02 (280)	11.02 (280)
T:	3.00 (76)	3.00 (76)
Weight:	52 (23.6)	52 (23.6)

Dimensions - inch (mm) Weight - lbs (kg)

- Tolerance of ± 0.125 " (± 3 mm) should be used
- For exact installation, data please write factory for certified dimensions

CONTROL ORIENTATIONS



TORONTO

23 BERTRAND AVENUE TORONTO, ONTARIO CANADA, M1L 2P3 +1 416 755 2291

BUFFALO

93 EAST AVENUE NORTH TONAWANDA, NEW YORK U.S.A., 14120-6594 +1 716 693 8813

DROITWICH SPA

POINTON WAY,
STONEBRIDGE CROSS BUSINESS PARK
DROITWICH SPA, WORCESTERSHIRE
UNITED KINGDOM, WR9 OLW
+44 8444 145 145

MANCHESTER

WOLVERTON STREET
MANCHESTER
UNITED KINGDOM, M11 2ET
+44 8444 145 145

BANGALORE

#59, FIRST FLOOR, 3RD MAIN MARGOSA ROAD, MALLESWARAM BANGALORE, INDIA, 560 003 +91 80 4906 3555

SHANGHAI

unit 903, 888 north sichuan rd. Hongkou district, shanghai China, 200085 +86 21 5237 0909

SÃO PAULO

RUA JOSÉ SEMIÃO RODRIGUES AGOSTINHO, 1370 GALPÃO 6 EMBU DAS ARTES SAO PAULO, BRAZIL +55 11 4785 1330

LYON

93 RUE DE LA VILLETTE LYON, 69003 FRANCE +33 4 26 83 78 74

DUBAI

JAFZA VIEW 19, OFFICE 402 P.O.BOX 18226 JAFZA, DUBAI - UNITED ARAB EMIRATES +971 4 887 6775

MANNHEIM

DYNAMOSTRASSE 13 68165 MANNHEIM GERMANY +49 621 3999 9858

JIMBOLIA

STR CALEA MOTILOR NR 2C PO: 305400, JIMBOLIA ROMANIA +40 256 360 030

ARMSTRONG FLUID TECHNOLOGY ESTABLISHED 1934