

## DESIGN ENVELOPE 4380 VIL

1×1×3 (25-80) 0103-000.5 SUBMITTAL

File No: 101.5731 Date: NOVEMBER 08, 2021 Supersedes: NEW Date: NEW

Job:	Representative:	
	Order No:	_ Date:
Engineer:	Submitted by:	_ Date:
Contractor:	Approved by:	_Date:

## PUMP DESIGN DATA

No. of pumps:		Tag:
Capacity:	_USgpm (L/s)	Head:ft (m)
Liquid:		Viscosity:
Temperature:	°F (°C)	Specific gravity:
Suction:1.5" MNPT		Discharge:1.5" MNPT

#### UL STD 778 & CSA STD C22.2 NO.108 certified

Test report is supplied with each pump

#### MATERIALS OF CONSTRUCTION

# CONSTRUCTION: LPDESF

E-coated ductile iron A536 Gr 65-45-12, stainless fitted

## ANSI 250 CONSTRUCTION: HPDESF

E-coated ductile iron A536 Gr 120-90-2, stainless fitted

#### MAXIMUM PUMP OPERATING CONDITIONS

#### 🗆 ANSI 125

175 psig at 150°F (12 bar at 65°C) 140 psig at 250°F (10 bar at 121°C)

□ **ANSI 250** 300 psig at 150°F (20 bar at 65°C)

250 psig at 250°F (17 bar at 121°C)

#### MECHANICAL SEAL DESIGN DATA

Seal type: 2A	Stationary seat: Silicone carbide	
Secondary seal: EPDM	Spring: Stainless steel	
Rotating hardware: Stainless steel		

### DEPM MOTOR AND CONTROL DATA

HP:	0.5	
RPM:	3600	
Motor enclosure:	TEFC	
Volts / Phase:	□ 200-240V/1ph □ 380-480V/3ph	
	For 200-240V/3ph or 575V/3ph,	
	see File #: 101.5703	
Efficiency:	IE5	
Orientation:	□ L5 (default) □ L6	
	): □ BACNEt <sup>™</sup> MS/TP □ BACNEt <sup>™</sup> TCP/IP	
	□ Modbus rtu	
Control enclosure:	🗆 Indoor – UL TYPE 12	
	🗆 Outdoor – UL TYPE 12,	
	tested to TYPE 4X	
Fused disconnect switch:		
	Integrated filter designed to meet	
	EN61800-3	
Harmonic suppression:	Equivalent: 5% Ac line reactor - Sup-	
	porting IEEE 519-1992 requirements**	
Cooling:	Fan-cooled, surface cooling	
Ambient temperature:	-10°c to +40°c up to 1000 meters above	
	sea level (+14°F to +104°F, 3300 ft)	
Analog ı/o:	Two inputs, one output. Output can	
-	be configured for voltage or current	
Digital ı/o:	Two inputs, two outputs. Outputs can	
-	be configured as inputs	
Relay outputs:	Two programmable	
Communication port:	1-rs485	

\*\* If supplied with the system electrical details, Armstrong will run a computer simulation of the system wide harmonics. If system harmonic levels are exceeded Armstrong can also recommend additional harmonic mitigation and the costs for such mitigation.

#### FLOW READOUT ACCURACY

The Design Envelope model selected will provide flow reading on the controls local keypad & digitally for the BMS. The model readout will be factory tested to ensure  $\pm 5\%$  accuracy.

FLUID TYPE	ALL GLYCOLS >	30% WT CONC	ALL OTHER NO	N-POTABLE FLUIDS	POTABLE (DRI	NKING) WATER
Temperature	up to 200°F / 93°C	over 200°F / 93°C	up to 200°F / 93°C	over 200°F / 93°C	up to 200°F / 93°C	over 200°F / 93°C
Rotating face	Silicone	carbide	Resin bonded carbon	Antimony loaded carbon	Resin bond	led carbon
Seat elastomer	EPDM (L-CUP)	EPDM (O-ring)	EPDM (L-CUP)	EPDM (O-ring)	EPDM (L-CUP)	EPDM (O-ring)
Material code	SCsc l epss 2A	SCsc o epss 2A	C-SC L EPSS 2A	ACsc o epss 2A	C-SC L EPSS 2A	C-SC O EPSS 2A

Design Envelope 4380 VIL

2

## OPTIONS

#### SENSORLESS BUNDLE (STANDARD)



Operation of pump without a remote sensor. Includes:

- Sensorless control
- Flow readout
- Constant flow
- Constant pressure

Minimum system pressure to be maintained

ft (m)

 If minimum maintained system pressure is not known: Default to 40% of design head

## PARALLEL SENSORLESS



Operation of multiple pumps without a remote sensor

Minimum system pressure to be maintained ft (m)

\* If minimum maintained system pressure is not known: Default to 40% of design head

## ENERGY PERFORMANCE BUNDLE



Provides energy savings on oversized systems by adjusting pump parameters to on-site conditions. Includes:

- Auto-flow balancing Automatically determines control curve between design flow at on-site system head, and minimum (zerohead) flow for energy savings
- Maximum flow control Limits flow rate to pre-set maximum for potential energy savings

Maximum flow rate

ow rate gpm (L/s)

\*Only available if sensorless bundle is enabled \*Available in single pump operation only

## PROTECTION BUNDLE



Protects other flow sensitive equipment by setting limits of pump operation. Includes:

- Minimum flow control Attempts to maintain flow rate to pre-set minimum to protect equipment in system
- Bypass valve control Actuates a bypass valve to protect flow sensitive equipment if pre-set minimum flow rate is reached

Minimum flow rate gpm (L/s)

\*Only available if sensorless bundle is enabled

## DUAL SEASON SETUP



Pre-sets heating and cooling parameters for pumps in 2-pipe systems



Duty point \_\_\_\_\_ gpm (L/s) at \_\_\_\_\_ ft (m) Minimum system pressure to be maintained \_\_\_\_\_\_ ft (m)

## Heating

Duty point \_\_\_\_\_ gpm (L/s) at \_\_\_\_\_ ft (m) Minimum system pressure to be maintained ft (m)

\*Available in single pump operation only

## **OPTIONAL SERVICES**

### **ON-SITE PUMP COMMISSIONING**



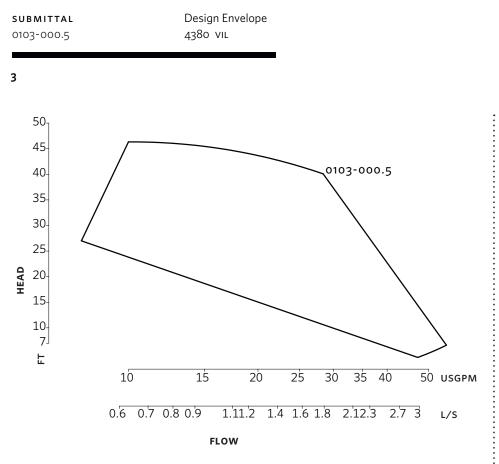
### PUMP MANAGER



Online service for sustained pump performance and enhanced reliability.

Available in 3 or 5 year terms

- \* Requires an internet connection to be provided by building
- \* Includes an extended warranty for parts and labour (wearable parts excluded)



#### DIMENSION DATA

	INDOOR (UL TYPE 12/TEFC)	OUTDOOR (UL TYPE 12, TESTED TO TYPE 4X
Size:	1×1×3	1×1×3
HP:	0.5	0.5
RPM:	3600	3600
Frame:	71	71
AB:	13.51 (343)	14.64 (372)
в:	2.47 (63)	2.47 (63)
c:	2.22 (56)	2.22 (56)
CI:	-	2.75 (70)
D:	4.01 (102)	4.01 (102)
E:	5.99 (152)	6.41 (163)
s:	4.64 (118)	4.64 (118)
SD:	8.66 (220)	8.66 (220)
т:	2.64 (67)	2.64 (67)
Weight:	30 (13.6)	30 (13.6)

Performance curves are for reference only.

Confirm current performance data with Armstrong ADEPT Quote or ADEPT Select selection software.

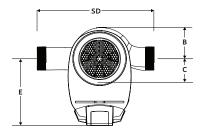
Dimensions – inch (mm) Weight – Ibs (kg)

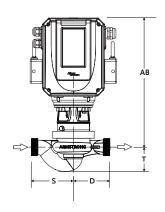
÷

• Tolerance of ±0.125" (±3 mm) should be used

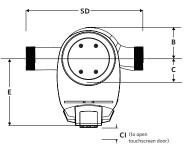
• For exact installation, data please write factory for certified dimensions

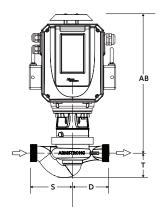
#### INDOOR



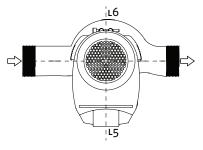


## OUTDOOR





## CONTROL ORIENTATIONS



#### TORONTO

23 BERTRAND AVENUE TORONTO, ONTARIO CANADA, M1L 2P3 +1 416 755 2291

#### BUFFALO

93 EAST AVENUE NORTH TONAWANDA, NEW YORK U.S.A., 14120-6594 +1 716 693 8813

#### DROITWICH SPA

POINTON WAY, STONEBRIDGE CROSS BUSINESS PARK DROITWICH SPA, WORCESTERSHIRE UNITED KINGDOM, WR9 OLW +44 8444 145 145

#### MANCHESTER

WOLVERTON STREET MANCHESTER UNITED KINGDOM, M11 2ET +44 8444 145 145

#### BANGALORE

#59, FIRST FLOOR, 3RD MAIN MARGOSA ROAD, MALLESWARAM BANGALORE, INDIA, 560 003 +91 80 4906 3555

#### SHANGHAI

unit 903, 888 north sichuan rd. hongkou district, shanghai china, 200085 +86 21 5237 0909

#### SÃO PAULO

rua josé semião rodrigues agostinho, 1370 galpão 6 embu das artes sao paulo, brazil +55 11 4785 1330

#### LYON

93 RUE DE LA VILLETTE LYON, 69003 FRANCE +33 4 26 83 78 74

#### DUBAI

JAFZA VIEW 19, OFFICE 402 P.O.BOX 18226 JAFZA, DUBAI - UNITED ARAB EMIRATES +971 4 887 6775

#### MANNHEIM

DYNAMOSTRASSE 13 68165 mannheim germany +49 621 3999 9858

#### JIMBOLIA

STR CALEA MOTILOR NR 2C PO: 305400, JIMBOLIA ROMANIA +40 256 360 030

ARMSTRONG FLUID TECHNOLOGY ESTABLISHED 1934

ARMSTRONGFLUIDTECHNOLOGY.COM