

# DESIGN ENVELOPE 4380 VIL

40-125 (1.5×1.5×5) | 4012-004.0 | SUBMITTAL

File No: 101.5727IEC

Date: MARCH 25, 2021

Supersedes: 101.5727IEC

Date: SEPTEMBER 30, 2019

Job:	Repres	entative:		
	Order l	No:	Date:	
Engineer:	Submit	ted by:	Date:	
Contractor:	Approv	ved by:	Date:	
PUMP DESIGN DATA		: DEPM MOTOR AND CO	ONTROL DATA	
No. of pumps:	Tag:	kW:	4.0	
Capacity:L/s (USgpm)	_	: RPM:	3600	
Liquid:		: Motor enclosure:	TEFC	
Temperature: °C (°F)		Volts:		
	Discharge: 40 mm (1.5")	Phase:		
MEI ≥ 0.70		Efficiency: Orientation:	□ 15 (default) □ 16	
		Protocol (standard):	_	
MATERIALS OF CONSTRUCT	ION	· •	☐ BACnet™ TCP/IP	
□ PN 16			☐ Modbus RTU	
CONSTRUCTION: LPDESF		Control enclosure:	= =	
E-coated ductile iron A536 Gr 65	-45-12, stainless fitted	: Fused disconnect switch:	Outdoor - IP 66	
CONSTRUCTION: SS  Cast Stainless Steel ASTM A743 (	CF 9 M Typo 216		Integrated filter designed to	
PN 25	LFOM Type 310	:	meet EN61800-3	
CONSTRUCTION: HPDESF		Harmonic suppression:	Equivalent: 5% Ac line reac-	
E-coated ductile iron A536 Gr 120-90-2, stainless fitted		•	tor - Supporting IEEE 519-1992 requirements**	
		: Cooling:	Fan-cooled, surface cooling	
MAXIMUM PUMP OPERATIN	G CONDITIONS		-10°C to +45°C up to 1000 meters	
□ PN 16		•	above sea level (+14°F to +113°F,	
16 bars at 49°C (232 psig at 120		•	3300 ft)	
7 bars at 150°C (100 psig at 300	) <sup>-</sup> F)	: Analog ı/o: :	Two inputs, one output. Output	
PN 25 25 bars at 65°C (362 psig at 149)	2°F)	•	can be configured for voltage	
21 bars at 150°C (304 psig at 30		: Digital 1/0:	or current Two inputs, two outputs. Out-	
3 3 11 3 3			puts can be configured as input	
FLOW READOUT ACCURACY		Relay outputs:	Two programmable	
The Design Envelope model selected	will provide flow reading	Communication port:	1-RS485	
on the controls local keypad & digital		•		
readout will be factory tested to ensu		** If supplied with the system elect	rical details, Armstrong will run a compute	

# MECHANICAL SEAL DESIGN DATA

Seal type: 2A Stationary seat: Silicone carbide Secondary seal: EPDM Spring: Stainless steel Rotating hardware: Stainless steel

simulation of the system wide harmonics. If system harmonic levels are exceeded Armstrong can also recommend additional harmonic mitigation

and the costs for such mitigation.

FLUID TYPE	ALL GLYCOLS > 30% WT CONC		ALL OTHER NON-POTABLE FLUIDS		POTABLE (DRINKING) WATER	
Temperature	up to 93°C / 200°F	over 93°C / 200°F	up to 93°C / 200°F	over 93°C / 200°F	up to 93°c / 200°F	over 93°C / 200°F
Rotating face	Silicone carbide		Resin bonded carbon	Antimony loaded carbon	Resin bonded carbon	
Seat elastomer	EPDM (L-cup)	EPDM (O-ring)	EPDM (L-cup)	EPDM (0-ring)	EPDM (L-cup)	EPDM (0-ring)
Material code	SCsc L EPSS 2A	SCsc o epss 2A	C-SC L EPSS 2A	ACsc o epss 2A	C-SC L EPSS 2A	C-SC O EPSS 2A

2

### **OPTIONS**

### SENSORLESS BUNDLE (STANDARD)



Operation of pump without a remote sensor. Includes:

- Sensorless control
- Flow readout
- Constant flow
- Constant pressure

Minimum system pressure to be maintained m (ft)

\* If minimum maintained system pressure is not known: Default to 40% of design head

# ☐ PARALLEL SENSORLESS



Operation of multiple pumps without a remote sensor

Minimum system pressure to be maintained m (ft)

\* If minimum maintained system pressure is not known: Default to 40% of design head

### ☐ ENERGY PERFORMANCE BUNDLE



Provides energy savings on oversized systems by adjusting pump parameters to on-site conditions. Includes:

- Auto-flow balancing Automatically determines control curve between design flow at on-site system head, and minimum (zero-head) flow for energy savings
- Maximum flow control Limits flow rate to pre-set maximum for potential energy savings

Maximum flow rate L/s (gpm)

### □ PROTECTION BUNDLE



Protects other flow sensitive equipment by setting limits of pump operation. Includes:

- Minimum flow control Attempts to maintain flow rate to pre-set minimum to protect equipment in system
- Bypass valve control Actuates a bypass valve to protect flow sensitive equipment if pre-set minimum flow rate is reached

Minimum flow rate L/s (gpm)

# ☐ DUAL SEASON SETUP



Pre-sets heating and cooling parameters for pumps in 2-pipe systems

# Cooling

Outy point	L/s (gpm) at m (ft)
Minimum system pre m (	essure to be maintained (ft)
Heating	
Outy point	L/s (gpm) at m (ft)
Minimum system pre	essure to be maintained m (ft)

### **OPTIONAL SERVICES**

### **ON-SITE PUMP COMMISSIONING**



# **PUMP MANAGER**



Online service for sustained pump performance and enhanced reliability.

Available in 3 or 5 year terms

- \* Requires an internet connection to be provided by building
- \* Includes an extended warranty for parts and labour (wearable parts excluded)

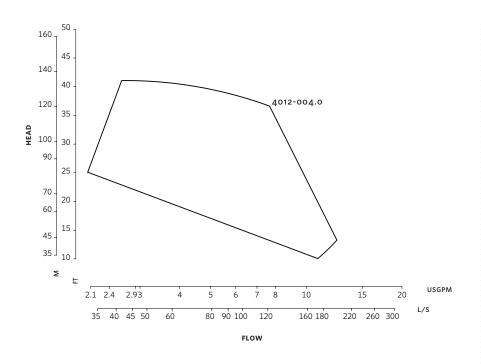
<sup>\*</sup>Only available if sensorless bundle is enabled

<sup>\*</sup>Available in single pump operation only

<sup>\*</sup>Only available if sensorless bundle is enabled

<sup>\*</sup>Available in single pump operation only

3



# **DIMENSION DATA**

	INDOOR	OUTDOOR
	(IP55/TEFC)	(IP66/TEFC)
Size:	40-125	40-125
κW:	4.0	4.0
RPM:	3600	3600
Frame:	90	90
AB:	464 (18.27)	520 (20.47)
в:	99 (3.91)	99 (3.91)
c:	89 (3.50)	89 (3.50)
CI:	-	127 (5.00)
D:	141 (5.55)	141 (5.55)
E:	208 (8.20)	219 (8.62)
s:	159 (6.27)	159 (6.27)
SD:	300 (11.81)	300 (11.81)
T:	91 (3.59)	91 (3.59)
Weight:	44.0 (97)	44.0 (97)

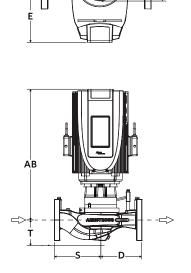
Dimensions - mm (inch) Weight - kg (lbs)

- Tolerance of  $\pm 3$  mm ( $\pm 0.125$ ") should be used
- For exact installation, data please write factory for certified dimensions

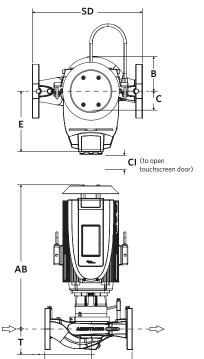
Performance curves are for reference only.

Confirm current performance data with Armstrong ADEPT Quote or ADEPT Select selection software.

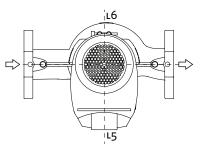
# INDOOR



# OUTDOOR



# CONTROL ORIENTATIONS



### TORONTO

23 BERTRAND AVENUE TORONTO, ONTARIO CANADA, M1L 2P3 +1 416 755 2291

#### BUFFALO

93 EAST AVENUE NORTH TONAWANDA, NEW YORK U.S.A., 14120-6594 +1 716 693 8813

### DROITWICH SPA

POINTON WAY, STONEBRIDGE CROSS BUSINESS PARK DROITWICH SPA, WORCESTERSHIRE UNITED KINGDOM, WR9 OLW +44 8444 145 145

### MANCHESTER

WOLVERTON STREET MANCHESTER UNITED KINGDOM, M11 2ET +44 8444 145 145

#### BANGALORE

#59, FIRST FLOOR, 3RD MAIN MARGOSA ROAD, MALLESWARAM BANGALORE, INDIA, 560 003 +91 80 4906 3555

# SHANGHAI

unit 903, 888 north sichuan rd. Hongkou district, shanghai China, 200085 +86 21 5237 0909

### SÃO PAULO

RUA JOSÉ SEMIÃO RODRIGUES AGOSTINHO, 1370 GALPÃO 6 EMBU DAS ARTES SAO PAULO, BRAZIL +55 11 4785 1330

### LYON

93 RUE DE LA VILLETTE LYON, 69003 FRANCE +33 4 26 83 78 74

### DUBAI

JAFZA VIEW 19, OFFICE 402 P.O.BOX 18226 JAFZA, DUBAI - UNITED ARAB EMIRATES +971 4 887 6775

### MANNHEIM

DYNAMOSTRASSE 13 68165 MANNHEIM GERMANY +49 621 3999 9858

### JIMBOLIA

STR CALEA MOTILOR NR. 2C JIMBOLIA 305400, JUD.TIMIS ROMANIA +40 256 360 030

ARMSTRONG FLUID TECHNOLOGY ESTABLISHED 1934

ARMSTRONGFLUIDTECHNOLOGY.COM