

## DESIGN ENVELOPE 4380 VIL

# 1.25×1.25×5 (32-125) | 1205-001.5 | SUBMITTAL

File No: 101.5713

Date: MARCH 25, 2021

Supersedes: 101.5713

Date: SEPTEMBER 30, 2019

Job:	Representative:	Representative:	
	Order No:	Date:	
Engineer:	Submitted by:	Date:	
Contractor:	Approved by:	Date:	
PUMP DESIGN DATA	DEPM MOTOR AND	O CONTROL DATA	
No. of pumps: Tag:	:	<b>HP:</b> 1.5	

## Suction: 1.25" (32 mm) Discharge: 1.25" (32 mm)

UL STD 778 & CSA STD C22.2 NO.108 certified

Test report is supplied with each pump

### MATERIALS OF CONSTRUCTION

□ ANSI 125

CONSTRUCTION: LPDEBF

E-coated ductile iron A 536 Gr 565-45-12, bronze fitted

Capacity: \_\_\_\_\_\_\_ USqpm (L/s) Head: \_\_\_\_\_\_ ft (m)

Temperature: \_\_\_\_\_\_ °F (°C) Specific gravity: \_\_\_\_\_

Viscosity:

## MAXIMUM PUMP OPERATING CONDITIONS

☐ ANSI 125

175 psig at 150°F (12 bar at 65°C) 140 psig at 250°F (10 bar at 121°C)

#### FLOW READOUT ACCURACY

The Design Envelope model selected will provide flow reading on the controls local keypad & digitally for the BMS. The model readout will be factory tested to ensure  $\pm 5\%$  accuracy.

HP: 1.5

RPM: 3000

Motor enclosure: TEFC

Volts:

Phase: 3

Efficiency: IE5

**Orientation:**  $\square$  L5 (default)  $\square$  L6

**Protocol (standard):**  $\square$  BACNet<sup>TM</sup> MS/TP  $\square$  BACNet<sup>TM</sup> TCP/IP

☐ Modbus RTU

Control enclosure: ☐ Indoor - UL Type 12

☐ Outdoor - UL Type 4x

Fused disconnect switch: Consult factory

**EMI/RFI control:** Integrated filter designed to meet

EN61800-3

Harmonic suppression: Equivalent: 5% Ac line reactor - Sup-

porting IEEE 519-1992 requirements\*\*

Cooling: Fan-cooled, surface cooling

**Ambient temperature:** -10°C to +45°C up to 1000 meters above

sea level (+14°F to +113°F, 3300 ft)

Analog I/o: Two inputs, one output. Output can

be configured for voltage or current

Digital I/o: Two inputs, two outputs. Outputs can

be configured as inputs

Relay outputs: Two programmable

Communication port: 1-RS485

\*\* If supplied with the system electrical details, Armstrong will run a computer simulation of the system wide harmonics. If system harmonic levels are exceeded Armstrong can also recommend additional harmonic mitigation and the costs for such mitigation.

## MECHANICAL SEAL DESIGN DATA

Seal type: 2A Stationary seat: Silicone carbide Secondary seal: EPDM Spring: Stainless steel

Rotating hardware: Stainless steel

FLUID TYPE	ALL GLYCOLS >	30% WT CONC	ALL OTHER NO	N-POTABLE FLUIDS	POTABLE (DRII	NKING) WATER
Temperature	up to 200°F / 93°C	over 200°F / 93°C	up to 200°F / 93°C	over 200°F / 93°C	up to 200°F / 93°C	over 200°F / 93°C
Rotating face	Silicone carbide		Resin bonded carbon	Antimony loaded carbon	Resin bonded carbon	
Seat elastomer	EPDM (L-cup)	EPDM (o-ring)	EPDM (L-cup)	EPDM (O-ring)	EPDM (L-cup)	EPDM (o-ring)
Material code	SCsc L EPSS 2A	SCsc o epss 2A	C-SC L EPSS 2A	ACsc o epss 2A	C-SC L EPSS 2A	C-SC O EPSS 2A

2

## **OPTIONS**

## SENSORLESS BUNDLE (STANDARD)



Operation of pump without a remote sensor. Includes:

- Sensorless control
- Flow readout
- Constant flow
- Constant pressure

Minimum system pressure to be maintained ft (m)

\* If minimum maintained system pressure is not known: Default to 40% of design head

## □ PARALLEL SENSORLESS



Operation of multiple pumps without a remote sensor

Minimum system pressure to be maintained ft (m)

\* If minimum maintained system pressure is not known: Default to 40% of design head

### ☐ ENERGY PERFORMANCE BUNDLE



Provides energy savings on oversized systems by adjusting pump parameters to on-site conditions. Includes:

- Auto-flow balancing Automatically determines control curve between design flow at on-site system head, and minimum (zerohead) flow for energy savings
- Maximum flow control Limits flow rate to pre-set maximum for potential energy savings

Maximum flow rate gpm (L/s)

## □ PROTECTION BUNDLE



Protects other flow sensitive equipment by setting limits of pump operation. Includes:

- Minimum flow control Attempts to maintain flow rate to pre-set minimum to protect equipment in system
- Bypass valve control Actuates a bypass valve to protect flow sensitive equipment if pre-set minimum flow rate is reached

Minimum flow rate gpm (L/s)

## □ DUAL SEASON SETUP



Pre-sets heating and cooling parameters for pumps in 2-pipe systems

#### Cooling

Cooling		
Duty point	gpm (L/s) at	ft (m)
Minimum system	m pressure to be maint	ained
	ft (m)	
Heating		
Duty point	gpm (L/s) at	ft (m)
Minimum system	m pressure to be maint	ained
	ft (m)	

#### **OPTIONAL SERVICES**

#### **ON-SITE PUMP COMMISSIONING**



## **PUMP MANAGER**



Online service for sustained pump performance and enhanced reliability.

Available in 3 or 5 year terms

- \* Requires an internet connection to be provided by building
- \* Includes an extended warranty for parts and labour (wearable parts excluded)

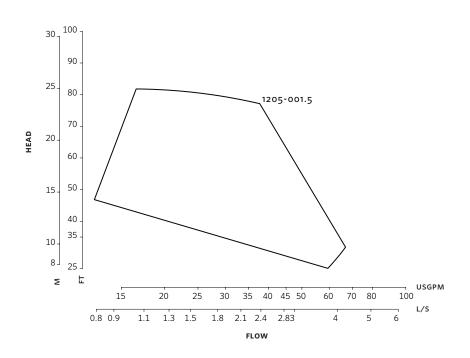
<sup>\*</sup>Only available if sensorless bundle is enabled

<sup>\*</sup>Available in single pump operation only

<sup>\*</sup>Only available if sensorless bundle is enabled

<sup>\*</sup>Available in single pump operation only

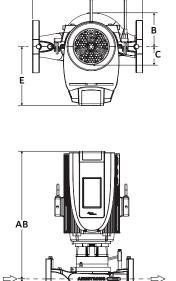
3



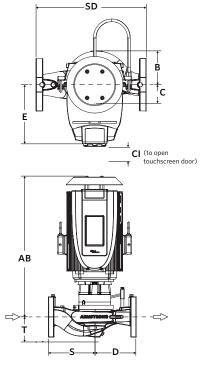
Performance curves are for reference only.

Confirm current performance data with Armstrong ADEPT Quote or ADEPT Select selection software.

## INDOOR



## OUTDOOR



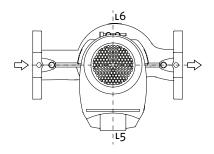
### **DIMENSION DATA**

	INDOOR	OUTDOOR
	(UL TYPE 12/TEFC)	(UL TYPE 4X/TEFC
Size:	1.25×1.25×5	1.25×1.25×5
HP:	1.5	1.5
RPM:	3000	3000
Frame:	90S	90S
AB:	18.27 (464)	20.48 (520)
в:	3.51 (89)	3.51 (89)
c:	3.20 (81)	3.20 (81)
CI:	-	5.00 (127)
D:	5.26 (134)	5.26 (134)
E:	8.20 (208)	8.62 (219)
s:	5.76 (146)	5.76 (146)
SD:	11.02 (280)	11.02 (280)
T:	3.00 (76)	3.00 (76)
Weight:	69 (31.2)	69 (31.2)

Dimensions - inch (mm) Weight - Ibs (kg)

- Tolerance of  $\pm 0.125$ " ( $\pm 3$  mm) should be used
- For exact installation, data please write factory for certified dimensions

## CONTROL ORIENTATIONS



#### TORONTO

23 BERTRAND AVENUE TORONTO, ONTARIO CANADA, M1L 2P3 +1 416 755 2291

#### BUFFALO

93 EAST AVENUE NORTH TONAWANDA, NEW YORK U.S.A., 14120-6594 +1 716 693 8813

#### DROITWICH SPA

POINTON WAY,
STONEBRIDGE CROSS BUSINESS PARK
DROITWICH SPA, WORCESTERSHIRE
UNITED KINGDOM, WR9 OLW
+44 8444 145 145

#### MANCHESTER

WOLVERTON STREET
MANCHESTER
UNITED KINGDOM, M11 2ET
+44 8444 145 145

#### BANGALORE

#59, FIRST FLOOR, 3RD MAIN MARGOSA ROAD, MALLESWARAM BANGALORE, INDIA, 560 003 +91 80 4906 3555

#### SHANGHAI

unit 903, 888 north sichuan rd. Hongkou district, shanghai China, 200085 +86 21 5237 0909

#### SÃO PAULO

RUA JOSÉ SEMIÃO RODRIGUES AGOSTINHO, 1370 GALPÃO 6 EMBU DAS ARTES SAO PAULO, BRAZIL +55 11 4785 1330

#### LYON

93 RUE DE LA VILLETTE LYON, 69003 FRANCE +33 4 26 83 78 74

#### DUBAI

JAFZA VIEW 19, OFFICE 402 P.O.BOX 18226 JAFZA, DUBAI - UNITED ARAB EMIRATES +971 4 887 6775

#### MANNHEIM

DYNAMOSTRASSE 13 68165 MANNHEIM GERMANY +49 621 3999 9858

#### JIMBOLIA

STR CALEA MOTILOR NR 2C PO: 305400, JIMBOLIA ROMANIA +40 256 360 030

ARMSTRONG FLUID TECHNOLOGY ESTABLISHED 1934