

# DESIGN ENVELOPE 4380 VIL 50-125 (2×2×5) 5012H-001.5 SUBMITTAL

File No: 101.5508IEC Date: MARCH 25, 2021 Supersedes: 101.5508IEC Date: SEPTEMBER 30, 2019

Job:	Representative:		
	_ Order No:	_Date:	
Engineer:	_ Submitted by:	_Date:	
Contractor:	_ Approved by:	_Date:	

## PUMP DESIGN DATA

No. of pumps:	т	- ag:
Capacity:L/s (USg	om) ⊦	lead:m (ft)
Liquid:	V	/iscosity:
Temperature: °c	(°F) S	pecific gravity:
Suction: 50 mm (2")	D	)ischarge: 50 mm (2")

MEI ≥ 0.70

## MATERIALS OF CONSTRUCTION

## □ PN 16

- CONSTRUCTION: LPDESF E-coated ductile iron A536 Gr 65-45-12, stainless fitted CONSTRUCTION: SS Cast Stainless Steel ASTM A743 CF8M Type 316
- □ PN 25 CONSTRUCTION: HPDESF E-coated ductile iron A536 Gr 120-90-2, stainless fitted

## MAXIMUM PUMP OPERATING CONDITIONS

- PN 16 16 bars at 49°C (232 psig at 120°F) 7 bars at 150°C (100 psig at 300°F)
- PN 25 25 bars at 65°c (362 psig at 149°F) 21 bars at 150°C (304 psig at 300°F)

## FLOW READOUT ACCURACY

The Design Envelope model selected will provide flow reading on the controls local keypad & digitally for the вмз. The model readout will be factory tested to ensure ±5% accuracy.

## DEPM MOTOR AND CONTROL DATA

kW:	1.5
RPM:	3000
Motor enclosure:	TEFC
Volts:	
Phase:	3
Efficiency:	5
•	$\Box$ L5 (default) $\Box$ L6
Protocol (standard):	
	□ BACnet <sup>™</sup> TCP/IP
	□ Modbus rtu
Control enclosure:	🗆 Indoor – IP 55
	🗆 Outdoor – IP 66
Fused disconnect switch:	Consult factory
EMI/RFI control:	Integrated filter designed to
	meet EN61800-3
Harmonic suppression:	Equivalent: 5% Ac line reac-
	tor - Supporting IEEE 519-1992
	requirements**
<b>•</b>	Fan-cooled, surface cooling
Ambient temperature:	-10°c to +45°c up to 1000 meters
	above sea level (+14°F to +113°F,
	3300 ft)
Analog I/0:	Two inputs, one output. Output
	can be configured for voltage
	or current
Digital I/0:	Two inputs, two outputs. Out-
Delay autoutor	puts can be configured as inputs
Communication port:	Two programmable
-	I-RS405 rical details. Armstrong will run a computer
	ncal details. Attristiond will full a Computer

\*\* If supplied with the system electrical details, Armstrong will run a computer simulation of the system wide harmonics. If system harmonic levels are exceeded Armstrong can also recommend additional harmonic mitigation and the costs for such mitigation.

## MECHANICAL SEAL DESIGN DATA

Seal type: 2A Stationary seat: Silicone carbide Secondary seal: EPDM Spring: Stainless steel Rotating hardware: Stainless steel

FLUID TYPE	ALL GLYCOLS >	30% WT CONC	ALL OTHER NO	N-POTABLE FLUIDS	POTABLE (DRI	NKING) WATER
Temperature	up to 93°C / 200°F	over 93°C / 200°F	up to 93°C / 200°F	over 93°C / 200°F	up to 93°c / 200°F	over 93°C / 200°F
Rotating face	Silicone	carbide	Resin bonded carbon	Antimony loaded carbon	Resin bond	led carbon
Seat elastomer	EPDM (L-cup)	EPDM (O-ring)	EPDM (L-cup)	EPDM (O-ring)	EPDM (L-cup)	EPDM (O-ring)
Material code	SCsc l epss 2A	SCsc o epss 2A	C-SC L EPSS 2A	ACsc 0 epss 2a	C-SC L EPSS 2A	C-SC O EPSS 2A

2

# OPTIONS

# SENSORLESS BUNDLE (STANDARD)



Operation of pump without a remote sensor. Includes:

- Sensorless control
- Flow readout
- Constant flow
- Constant pressure

Minimum system pressure to be maintained

m (ft)

\* If minimum maintained system pressure is not known: Default to 40% of design head

# □ PARALLEL SENSORLESS



Operation of multiple pumps without a remote sensor

Minimum system pressure to be maintained m (ft)

If minimum maintained system pressure is not known:
Default to 40% of design head

# ENERGY PERFORMANCE BUNDLE



Provides energy savings on oversized systems by adjusting pump parameters to on-site conditions. Includes:

- Auto-flow balancing Automatically determines control curve between design flow at on-site system head, and minimum (zero-head) flow for energy savings
- Maximum flow control Limits flow rate to pre-set maximum for potential energy savings

Maximum flow rate

L/s (gpm)

\*Only available if sensorless bundle is enabled \*Available in single pump operation only

# □ PROTECTION BUNDLE



Protects other flow sensitive equipment by setting limits of pump operation. Includes: • Minimum flow control - Attempts to

- maintain flow rate to pre-set minimum to protect equipment in system
- Bypass valve control Actuates a bypass valve to protect flow sensitive equipment if pre-set minimum flow rate is reached

Minimum flow rate L/s (gpm)

\*Only available if sensorless bundle is enabled

# DUAL SEASON SETUP



Pre-sets heating and cooling parameters for pumps in 2-pipe systems

Cooling

Duty point

\_\_\_\_\_ m (ft)

Minimum system pressure to be maintained m (ft)

L/s (gpm) at

# Heating

Duty point \_\_\_\_\_ L/s (gpm) at

\_\_\_\_\_ m (ft) Minimum system pressure to be maintained

m (ft)

\*Available in single pump operation only

# **OPTIONAL SERVICES**

# **ON-SITE PUMP COMMISSIONING**



# PUMP MANAGER



Online service for sustained pump performance and enhanced reliability.

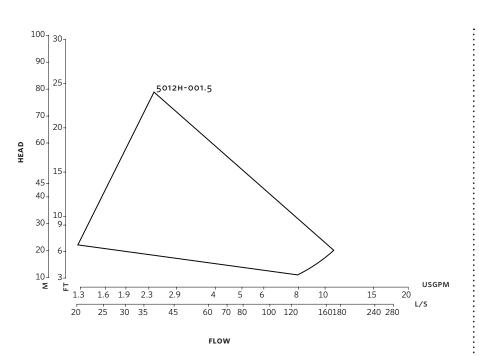
Available in 3 or 5 year terms

\* Requires an internet connection to be provided by building

\* Includes an extended warranty for parts and labour (wearable parts excluded)







## DIMENSION DATA

	INDOOR (IP55/TEFC)	OUTDOOR (IP66/TEFC)
Size:	50-125	50-125
кW:	1.5	1.5
RPM:	3000	3000
AB:	460 (18.11)	516 (20.30)
в:	109 (4.31)	109 (4.31)
c:	89 (3.49)	89 (3.49)
CI:	-	127 (5.00)
D:	153 (6.02)	153 (6.02)
E:	208 (8.20)	219 (8.62)
s:	178 (7.01)	178 (7.01)
SD:	331 (13.03)	331 (13.03)
т:	79 (3.12)	79 (3.12)
Weight:	36.0 (79)	36.0 (79)

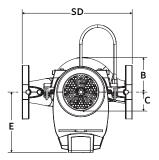
Dimensions – mm (inch) Weight – kg (lbs)

.....

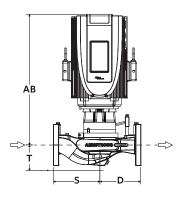
• Tolerance of ±3 mm (±0.125") should be used

• For exact installation, data please write factory for certified dimensions

## INDOOR

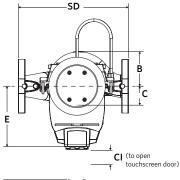


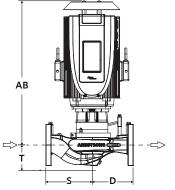
Performance curves are for reference only.



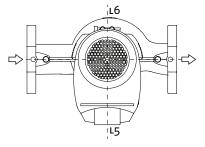
# OUTDOOR

Confirm current performance data with Armstrong ADEPT Quote or ADEPT Select selection software.





# CONTROL ORIENTATIONS



#### TORONTO

23 BERTRAND AVENUE TORONTO, ONTARIO CANADA, M1L 2P3 +1 416 755 2291

#### BUFFALO

93 EAST AVENUE NORTH TONAWANDA, NEW YORK U.S.A., 14120-6594 +1 716 693 8813

#### DROITWICH SPA

POINTON WAY, STONEBRIDGE CROSS BUSINESS PARK DROITWICH SPA, WORCESTERSHIRE UNITED KINGDOM, WR9 OLW +44 8444 145 145

#### MANCHESTER

WOLVERTON STREET MANCHESTER UNITED KINGDOM, M11 2ET +44 8444 145 145

#### BANGALORE

#59, FIRST FLOOR, 3RD MAIN MARGOSA ROAD, MALLESWARAM BANGALORE, INDIA, 560 003 +91 80 4906 3555

#### SHANGHAI

unit 903, 888 north sichuan rd. hongkou district, shanghai china, 200085 +86 21 5237 0909

#### SÃO PAULO

rua josé semião rodrigues agostinho, 1370 galpão 6 embu das artes sao paulo, brazil +55 11 4785 1330

## LYON

93 RUE DE LA VILLETTE LYON, 69003 FRANCE +33 4 26 83 78 74

#### DUBAI

JAFZA VIEW 19, OFFICE 402 P.O.BOX 18226 JAFZA, DUBAI - UNITED ARAB EMIRATES +971 4 887 6775

### MANNHEIM

DYNAMOSTRASSE 13 68165 mannheim germany +49 621 3999 9858

#### JIMBOLIA

STR CALEA MOTILOR NR. 2C JIMBOLIA 305400, JUD.TIMIS ROMANIA +40 256 360 030

ARMSTRONG FLUID TECHNOLOGY ESTABLISHED 1934

ARMSTRONGFLUIDTECHNOLOGY.COM