

DESIGN ENVELOPE DEPM IVS 4380 VIL

0307-020.0 | SUBMITTAL

MECHANICAL SEAL DESIGN DATA

Seal type: 2A

Secondary seal: EPDM

Rotating hardware: Stainless steel

Stationary seat: Silicone carbide

Spring: Stainless steel

Job: ___

File No: 101.5770

Date: FEBRUARY 08, 2024

Supersedes: NEW

Date: NEW

	Orde	Order No:							
Engineer: Subr		nitted by:	Date:						
		roved by:		Date:					
PUMP DESIGN DATA		. DEPMH MOTOR AND	CONTROLS DATA	A					
No. of pumps:	Tag:	HP:							
Capacity:USgpm (L/s)		Motor enclosure:							
Liquid:		: Voits: Phase:	2	_					
·	•	Efficiency:							
Temperature: °F (°C)		•	☐ L2 (default) ☐ L4						
Suction: 3" (75mm)	Discharge: 3" (75mm)	Protocol (standard):	☐ BACnet™ MS/TP	☐ BACnet™ TCP/IP					
UL STD 778 & CSA STD C22.2 NO.108 certified			☐ Modbus RTU						
Test report is supplied with each pump		Enclosure:	☐ Indoor - UL TYPE 12	:+ - \A/+ C -:- -					
рания и политический политический рании р	Р	☐ Outdoor – UL TYPE 4X with Weather Shield Touchscreen cover: ☐ Option for Indoor units							
MATERIALS OF CONSTRUCTION		: Fused disconnect switch:							
□ ANSI 125		EMI/RFI control: Integrated filter designed to meet							
CONSTRUCTION: SF E-coated cast iron, 316 stainless steel fitted ☐ Upgrade impeller to duplex stainless steel fitted (DF)		EN61800-3 Harmonic suppression: Dual DC-link reactors (Equivalent: 5% AC line reactor) Supporting IEEE 519-1992 requirements**							
					□ ANSI 250		•	Cooling: Fan-cooled through back channel	
					CONSTRUCTION: DSF		Ambient temperature: -10°C to +45°C up to 1000 meters above sea level (+14°F to +113°F, 3300 ft)		
					E-coated ductile iron, 316 stainless steel fitted Upgrade impeller to duplex stainless steel fitted (DDF)		: Analog 1/0:	Analog i/o: Two current or voltage inputs,	
•	one speed output								
Digital I/o: Two inputs, two outputs									
MAXIMUM PUMP OPERATING CONDITIONS		Pulse inputs: Two programmable							
□ ANSI 125		Relay outputs: Two programmable							
175 psig at 150°F (12 bar at 65°C)		Communication port:	1-RS485						
140 psig at 250°F (10 bar at 121°C)		**The IVS drive is a low harmonic drive via built-in DC line reactors. This does not guaranty							
□ ANSI 250 300 psig at 150°F (20 bar at 65°C) 250 psig at 250°F (17 bar at 121°C)		performance to any system wide harmonic specification or the costs to meet a system wide specification. If supplied with the system electrical details, Armstrong will run a computer simulation of the system wide harmonics. If system harmonic levels are exceeded Armstrong can also recommend additional harmonic mitigation and the costs for such mitigation.							
							•		

Representative: ___

FLOW READOUT ACCURACY

The Design Envelope model selected will provide flow reading on the controls local keypad & digitally for the BMs and Pump Manager. The model readout will be factory tested to ensure $\pm 5\%$ accuracy.

FLUID TYPE	ALL GLYCOLS >	30% WT CONC	ALL OTHER NO	N-POTABLE FLUIDS	POTABLE (DRII	NKING) WATER
Temperature	up to 200°F / 93°C	over 200°F / 93°C	up to 200°F / 93°C	over 200°F / 93°C	up to 200°F / 93°C	over 200°F / 93°C
Rotating face	Silicone	carbide	Resin bonded carbon	Antimony loaded carbon	Resin bond	led carbon
Seat elastomer	EPDM (L-cup)	EPDM (O-ring)	EPDM (L-cup)	EPDM (O-ring)	EPDM (L-cup)	EPDM (0-ring)
Material code	SCSC L EPSS 2A	SCsc o epss 2A	C-SC L EPSS 2A	ACsc o epss 2A	C-SC L EPSS 2A	C-SC O EPSS 2A

2

OPTIONS

SENSORLESS BUNDLE (STANDARD)



Operation of pump without a remote sensor. Includes:

- Sensorless control
- Flow readout
- Constant flow
- Constant pressure

Minimum system pressure to be maintained ft (m)

* If minimum maintained system pressure is not known: Default to 40% of design head

☐ PARALLEL SENSORLESS



Operation of multiple pumps without a remote sensor

Minimum system pressure to be maintained ft (m)

* If minimum maintained system pressure is not known: Default to 40% of design head

☐ ENERGY PERFORMANCE BUNDLE



Provides energy savings on oversized systems by adjusting pump parameters to on-site conditions. Includes:

- Auto-flow balancing Automatically determines control curve between design flow at on-site system head, and minimum (zerohead) flow for energy savings
- Maximum flow control Limits flow rate to pre-set maximum for potential energy savings

Maximum flow rate gpm (L/s)

*Only available if sensorless bundle is enabled

□ PROTECTION BUNDLE



Protects other flow sensitive equipment by setting limits of pump operation. Includes:

- Minimum flow control Attempts to maintain flow rate to pre-set minimum to protect equipment in system
- Bypass valve control Actuates a bypass valve to protect flow sensitive equipment if pre-set minimum flow rate is reached

Minimum flow rate gpm (L/s)

□ ZONE OPTIMIZATION BUNDLE



Controls pumps to ensure multiple zones are satisfied for heating or cooling

 2 sensor control - Controls pumps in a 2-zone application to ensure both zones are always satisfied for heating or cooling

□ DUAL SEASON SETUP



Pre-sets heating and cooling parameters for pumps in 2-pipe systems

Cooling

Duty point	gpm (L/s) at	ft (m)		
Minimum system pressure to be maintained				
	ft (m)			
Heating				
Duty point	gpm (L/s) at	ft (m)		
Minimum system pressure to be maintained				
	ft (m)			

OPTIONAL SERVICES

ON-SITE PUMP COMMISSIONING



Where purchased and applicable, onsite commissioning by an Armstrong representative will include setting up communication with the Pump (not wiring to BAS), adjusting parameters to match on-site conditions, register the pumps for enhanced warranty and connect the pumps to the router as part of the activation of Pump Manager.

PUMP MANAGER



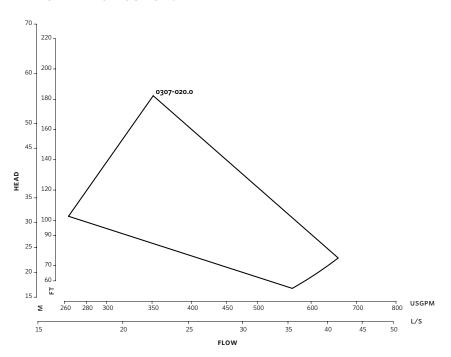
As a Performance Management Service, Pump Manager is an online automated fault detection and diagnostic service for sustained performance and enhanced reliability. It includes advanced trending, alerts of variance in performance and automated reports.

Available in yearly increments. Includes an option for a price discount on the Extended Warranty Service.

^{*}Only available if sensorless bundle is enabled

^{*}The Service requires an active internet connection.

PERFORMANCE CURVES

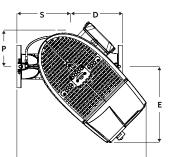


Performance curves are for reference only.

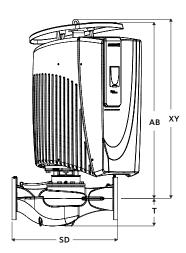
Confirm current performance data with Armstrong ADEPT Quote or ADEPT Select selection software.

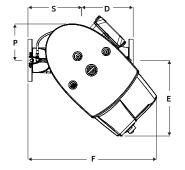
INDOOR

AB XY



OUTDOOR





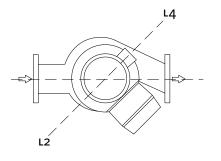
DIMENSION DATA

	INDOOR (UL TYPE 12/TEFC)	OUTDOOR (UL TYPE 4X/TEFC)
	(01 111 12, 12, 0)	(02 1 11 2 477 1 21 07
Size:	3×3×7.5	3×3×7.5
HP:	20	20
AB:	38.00 (965)	41.00 (1041)
D:	10.00 (254)	10.00 (254)
E:	17.87 (454)	17.87 (454)
F:	30.00 (762)	30.00 (762)
P:	11.42 (290)	11.42 (290)
s:	12.00 (305)	12.00 (305)
SD:	22.00 (559)	22.00 (559)
T:	6.70 (170)	6.70 (170)
XY:	39.00 (991)	39.00 (991)
Weight:	479 (217.0)	482 (218.4)

Dimensions - inch (mm) Weight - lbs (kg)

- Tolerance of ±0.125" (±3 mm) should be used
- For exact installation, data please write factory for certified dimensions

CONTROL ORIENTATIONS



TORONTO

23 BERTRAND AVENUE, TORONTO, ONTARIO, CANADA, M1L 2P3 +1 416 755 2291

BUFFALO

93 EAST AVENUE, NORTH TONAWANDA, NEW YORK, USA, 14120-6594 +1 716 693 8813

DROITWICH SPA

POINTON WAY, STONEBRIDGE CROSS BUSINESS PARK, DROITWICH SPA, WORCESTERSHIRE, UNITED KINGDOM, WR9 OLW +44 121 550 5333

MANCHESTER

WOLVERTON STREET, MANCHESTER UNITED KINGDOM, M11 2ET +44 161 223 2223

BANGALORE

#18, LEWIS WORKSPACE, 3⁸⁰ FLOOR, OFF MILLERS - NANDIDURGA ROAD, JAYAMAHAL CBD, BENSON TOWN, BANGALORE, INDIA 560 046 +91 80 4906 3555

SHANGHAI

unit 903, 888 north sichuan rd. Hongkou district, shanghai China, 200085 +86 21 5237 0909

BEIJING

ROOM 1612, NANYIN BUILDING NO.2 NORTH EAST THRID RING ROAD CHAOYANG DISTRICT, BEIJING, CHINA 100027 +86 21 5237 0909

SÃO PAULO

RUA JOSÉ SEMIÃO RODRIGUES AGOSTINHO, 1370 GALPÃO 6 EMBU DAS ARTES, SAO PAULO, BRAZIL +55 11 4785 1330

LYON

93 RUE DE LA VILLETTE LYON, 69003 FRANCE +33 4 26 83 78 74

DUBAI

JAFZA VIEW 19, OFFICE 402 P.O.BOX 18226 JAFZA, DUBAI - UNITED ARAB EMIRATES +971 4 887 6775

JIMBOLIA

STR CALEA MOTILOR NR. 2C JIMBOLIA 305400, JUD.TIMIS ROMANIA +40 256 360 030

FRANKFURT

WESTERBACHSTRASSE 32, D-61476 KRONBERG IM TAUNUS GERMANY +49 6173 999 77 55

ARMSTRONG FLUID TECHNOLOGY® ESTABLISHED 1934

ARMSTRONGFLUIDTECHNOLOGY.COM