

Date:

\_\_ Date: \_\_

Date:

# DESIGN ENVELOPE DEPM IVS 4380 VIL

65-190 (2.5×2.5×7.5) | 6519-011.0 | SUBMITTAL

File No: 101.5765IEC Date: FEBRUARY 08, 2024 Supersedes: NEW Date: NEW

Job: R		resentative:		
	Order	No:		
Engineer: Submit  Contractor: Approx		ted by:		
		ved by:		
PUMP DESIGN DATA		DEPMH MOTOR AN	D CO	
No. of pumps:	Tag:	kW:	11	
Capacity:L/s (USgpm) Liquid:		Motor enclosure: Volts:		
Temperature: °C (°F)	Specific gravity:	Phase: Efficiency:	_	
Suction: 65 mm (2.5") MEI ≥ 0.70	Discharge: 65 mm (2.5")	Orientation: Protocol (standard):		
MATERIALS OF CONSTRUCT	TION	Control enclosure: Touchscreen cover: Fused disconnect switch:		
CONSTRUCTION: SF E-coated cast iron, 316 stainless ☐ Upgrade impeller to duplex st		емі/RFI control: Harmonic suppression:	EN61	
□ PN 25 CONSTRUCTION: DSF		Cooling:	line requ Fan-c	
E-coated ductile iron, 316 stainle  Upgrade impeller to duplex st		Ambient temperature:	-10°0 sea le	
MAXIMUM PUMP OPERATIN	NG CONDITIONS	Analog ı/o: Digital ı/o:	one s	
□ PN 16	to conditions	Pulse inputs:		
16 bar at 49°C (232 psig at 120°F) 7 bar at 150°C (100 psig at 300°F)		Relay outputs: Communication port:	Two	
□ PN 25		:		
25 bar at 65°C (362 psig at 149°F) 21 bar at 150°C (304 psig at 300°F)		** If supplied with the system e simulation of the system wid		

## MECHANICAL SEAL DESIGN DATA

Seal type: 2A Stationary seat: Silicone carbide

Secondary seal: EPDM **Spring:** Stainless steel

Rotating hardware: Stainless steel

# DEPMH MOTOR AND CONTROLS DATA

Volts:		
Phase:	3	
Efficiency:	IE5	
Orientation:	☐ L2 (default) ☐ L4	
Protocol (standard):	$\square$ BACNet <sup>TM</sup> MS/TP $\square$ BACNet <sup>TM</sup> TCP/IP	
	☐ Modbus rtu	
Control enclosure:	☐ Indoor - IP 55 ☐ Outdoor - IP 66	
Touchscreen cover:	$\square$ Option for Indoor units	
Fused disconnect switch:		
емі/RFI control:	: Integrated filter designed to meet	
	EN61800-3	

Harmonic suppression: Dual Dc-link reactors (Equivalent: 5% AC line reactor) Supporting IEEE 519-1992

requirements\*\*

Cooling: Fan-cooled through back channel

Ambient temperature: -10°C to +45°C up to 1000 meters above

sea level (+14°F to +113°F, 3300 ft)

Analog I/o: Two current or voltage inputs,

one speed output

Digital I/o: Two inputs, two outputs Pulse inputs: Two programmable Relay outputs: Two programmable

Communication port: 1-RS485

\*\* If supplied with the system electrical details, Armstrong will run a computer simulation of the system wide harmonics. If system harmonic levels are exceeded Armstrong can also recommend additional harmonic mitigation and the costs for such mitigation.

### FLOW READOUT ACCURACY

The Design Envelope model selected will provide flow reading on the controls local keypad & digitally for the BMS and Pump Manager. The model readout will be factory tested to ensure ±5% accuracy.

			:			
FLUID TYPE	ALL GLYCOLS	30% WT CONC	ALL OTHER NO	N-POTABLE FLUIDS	POTABLE (DRI	NKING) WATER
Temperature	up to 200°F / 93°C	over 200°F / 93°C	up to 200°F / 93°C	over 200°F / 93°C	up to 200°F / 93°C	over 200°F / 93°C
Rotating face	Silicone	e carbide	Resin bonded carbon	Antimony loaded carbon	Resin bond	led carbon
Seat elastomer	EPDM (L-cup)	EPDM (O-ring)	EPDM (L-cup)	EPDM (O-ring)	EPDM (L-cup)	EPDM (O-ring)
Material code	SCsc L EPSS 2A	SCsc o epss 2A	C-SC L EPSS 2A	ACsc o epss 2A	C-SC L EPSS 2A	C-SC O EPSS 2A

2

## **OPTIONS**

### SENSORLESS BUNDLE (STANDARD)



Operation of pump without a remote sensor. Includes:

- Sensorless control
- Flow readout
- Constant flow
- Constant pressure

Minimum system pressure to be maintained m (ft)

\* If minimum maintained system pressure is not known: Default to 40% of design head

# □ PARALLEL SENSORLESS



Operation of multiple pumps without a remote sensor

Minimum system pressure to be maintained m (ft)

\* If minimum maintained system pressure is not known: Default to 40% of design head

# ☐ ENERGY PERFORMANCE BUNDLE



Provides energy savings on oversized systems by adjusting pump parameters to on-site conditions. Includes:

- Auto-flow balancing Automatically determines control curve between design flow at on-site system head, and minimum (zerohead) flow for energy savings
- Maximum flow control Limits flow rate to pre-set maximum for potential energy savings

Maximum flow rate L/s (gpm)

### □ PROTECTION BUNDLE



Protects other flow sensitive equipment by setting limits of pump operation. Includes:

- Minimum flow control Attempts to maintain flow rate to pre-set minimum to protect equipment in system
- Bypass valve control Actuates a bypass valve to protect flow sensitive equipment if pre-set minimum flow rate is reached

Minimum flow rate L/s (gpm)

# ☐ ZONE OPTIMIZATION BUNDLE



Controls pumps to ensure multiple zones are satisfied for heating or cooling

• 2 sensor control – Controls pumps in a 2-zone application to ensure both zones are always satisfied for heating or cooling

### $\square$ DUAL SEASON SETUP



Pre-sets heating and cooling parameters for pumps in 2-pipe systems

# Cooling

Duty point	L/s (gpm) at	m (ft)
Minimum syster	m pressure to be mainta	ained
	_ m (ft)	
Heating		
Duty point	L/s (gpm) at	m (ft)
Minimum syster	m pressure to be mainta	ained

m (ft)

# **OPTIONAL SERVICES**

# **ON-SITE PUMP COMMISSIONING**



Where purchased and applicable, onsite commissioning by an Armstrong representative will include setting up communication with the Pump (not wiring to BAS), adjusting parameters to match on-site conditions, register the pumps for enhanced warranty and connect the pumps to the router as part of the activation of Pump Manager.

### **PUMP MANAGER**



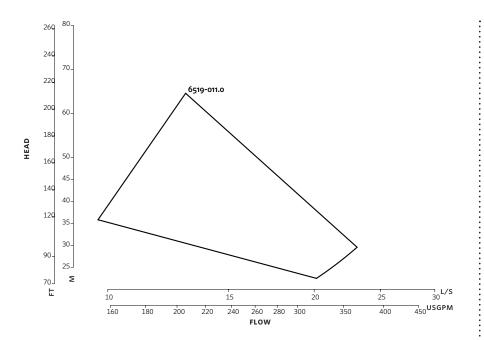
As a Performance Management Service, Pump Manager is an online automated fault detection and diagnostic service for sustained performance and enhanced reliability. It includes advanced trending, alerts of variance in performance and automated reports.

Available in yearly increments. Includes an option for a price discount on the Extended Warranty Service.

<sup>\*</sup>Only available if sensorless bundle is enabled

<sup>\*</sup>Only available if sensorless bundle is enabled

<sup>\*</sup>The Service requires an active internet connection.



# **DIMENSION DATA**

	INDOOR (IP55/TEFC)	OUTDOOR (IP66/TEFC)
Size:	65-190	65-190
κW:	11	11
AB:	965 (38.00)	1041 (41.00)
D:	229 (9.00)	229 (9.00)
E:	400 (15.75)	400 (15.75)
F:	630 (24.80)	630 (24.80)
P:	280 (11.02)	280 (11.02)
s:	229 (9.00)	229 (9.00)
SD:	457 (18.00)	457 (18.00)
T:	130 (5.10)	130 (5.10)
XY:	1080 (42.50)	1080 (42.50)
Weight:	171 (376.1)	174 (382.7)

Performance curves are for reference only.

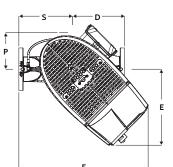
Confirm current performance data with Armstrong ADEPT Quote or ADEPT Select selection software.

Dimensions - mm (inch) Weight - kg (lbs)

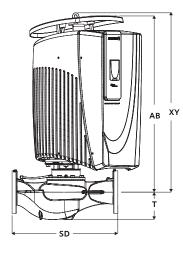
- Tolerance of  $\pm 3$  mm ( $\pm 0.125$ ") should be used
- For exact installation, data please write factory for certified dimensions

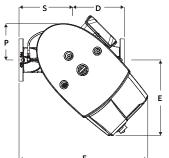
# INDOOR

# AB XY

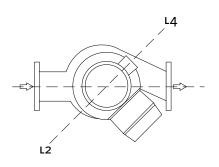


# OUTDOOR





# CONTROL ORIENTATIONS



### TORONTO

23 BERTRAND AVENUE, TORONTO, ONTARIO, CANADA, M1L 2P3 +1 416 755 2291

### BUFFALO

93 EAST AVENUE, NORTH TONAWANDA, NEW YORK, U.S.A., 14120-6594 +1 716 693 8813

#### DROITWICH SPA

POINTON WAY, STONEBRIDGE CROSS BUSINESS PARK, DROITWICH SPA, WORCESTERSHIRE, UNITED KINGDOM, WR9 OLW +44 121 550 5333

### MANCHESTER

WOLVERTON STREET, MANCHESTER UNITED KINGDOM, M11 2ET +44 161 223 2223

### BANGALORE

#18, LEWIS WORKSPACE, 3<sup>RD</sup> FLOOR, OFF MILLERS - NANDIDURGA ROAD, JAYAMAHAL CBD, BENSON TOWN, BANGALORE, INDIA 560 046 +91 80 4906 3555

### SHANGHAI

unit 903, 888 north sichuan rd. Hongkou district, shanghai China, 200085 +86 21 5237 0909

# BEIJING

ROOM 1612, NANYIN BUILDING NO.2 NORTH EAST THRID RING ROAD CHAOYANG DISTRICT, BEIJING, CHINA 100027 +86 21 5237 0909

# SÃO PAULO

RUA JOSÉ SEMIÃO RODRIGUES AGOSTINHO, 1370 GALPÃO 6 EMBU DAS ARTES, SAO PAULO, BRAZIL +55 11 4785 1330

### LYON

93 RUE DE LA VILLETTE LYON, 69003 FRANCE +33 4 26 83 78 74

# DUBAI

JAFZA VIEW 19, OFFICE 402 P.O.BOX 18226 JAFZA, DUBAI - UNITED ARAB EMIRATES +971 4 887 6775

### JIMBOLIA

STR CALEA MOTILOR NR. 2C JIMBOLIA 305400, JUD.TIMIS ROMANIA +40 256 360 030

### FRANKFURT

WESTERBACHSTRASSE 32, D-61476 KRONBERG IM TAUNUS GERMANY +49 6173 999 77 55

ARMSTRONG FLUID TECHNOLOGY® ESTABLISHED 1934

ARMSTRONGFLUIDTECHNOLOGY.COM