

# DESIGN ENVELOPE DEPM IVS 4380 VIL 125-150 (5×5×6) | 1215-011.0 | SUBMITTAL

File No: 101,5759/EC Date: SEPTEMBER 20, 2022 Supersedes: NEW Date: NEW

Job:	Representative:		
	_ Order No:	_Date:	
Engineer:	_ Submitted by:	Date:	
Contractor:	_ Approved by:	Date:	

## PUMP DESIGN DATA

No. of pumps:		Tag:
Capacity:L/s	s (USgpm)	Head:m (ft)
Liquid:		Viscosity:
Temperature:	°C (°F)	Specific gravity:
Suction: 125 mm (5")		Discharge: 125 mm (5")

 $MEI \ge 0.70$ 

## MATERIALS OF CONSTRUCTION

## □ PN 16

CONSTRUCTION: SF E-coated cast iron, 316 stainless steel fitted □ Upgrade impeller to duplex stainless steel fitted (DF)

## □ PN 25

CONSTRUCTION: DSF E-coated ductile iron, 316 stainless steel fitted □ Upgrade impeller to duplex stainless steel fitted (DDF)

## MAXIMUM PUMP OPERATING CONDITIONS

#### □ pn 16

- 16 bar at 49°C (232 psig at 120°F) 7 bar at 150°C (100 psig at 300°F)
- □ PN 25

25 bar at 65°C (362 psig at 149°F) 21 bar at 150°C (304 psig at 300°F)

## MECHANICAL SEAL DESIGN DATA

Seal type: 2A Secondary seal: EPDM Rotating hardware: Stainless steel

Stationary seat: Silicone carbide Spring: Stainless steel

## DEPMH MOTOR AND CONTROLS DATA

kW:	11		
Motor enclosure:	TEFC		
Volts:			
Phase:	3		
Efficiency:	IE5		
Orientation:	🗆 L2 (default) 🗆 L2	1	
Protocol (standard):	: □ BACNet <sup>™</sup> MS/TP □ BACNet <sup>™</sup> TCP/IP		
	🗆 Modbus rtu		
Control enclosure:	🗌 Indoor – IP 55	🗆 Outdoor – IP 66	
Touchscreen cover:	🛛 🗆 Option for Indoor units		
Fused disconnect switch:			
EMI/RFI control:	Integrated filter designed to meet		
	en61800-3		
Harmonic suppression:	Dual DC-link reactors (Equivalent: 5% AC		
		ting IEEE 519-1992	
	requirements**		
-	Fan-cooled through back channel		
Ambient temperature:	-10°C to +45°C up to 1000 meters above		
	sea level (+14°F to +113°F, 3300 ft)		
Analog ı/o:	Two current or voltage inputs,		
	one speed output		
Digital I/0:	Two inputs, two outputs		
Pulse inputs:	Two programmable		
• •	Two programmable		
Communication port:	1-RS485		

Communication port: 1-RS485

\* If supplied with the system electrical details, Armstrong will run a computer simulation of the system wide harmonics. If system harmonic levels are exceeded Armstrong can also recommend additional harmonic mitigation and the costs for such mitigation.

## FLOW READOUT ACCURACY

The Design Envelope model selected will provide flow reading on the controls local keypad & digitally for the вмs and Pump Manager. The model readout will be factory tested to ensure ±5% accuracy.

FLUID TYPE	ALL GLYCOLS > 30% WT CONC		ALL OTHER NON-POTABLE FLUIDS		POTABLE (DRINKING) WATER	
Temperature	up to 200°F / 93°C	over 200°F / 93°C	up to 200°F / 93°C	over 200°F / 93°C	up to 200°F / 93°C	over 200°F / 93°C
Rotating face	Silicone	carbide	Resin bonded carbon	Antimony loaded carbon	Resin bond	led carbon
Seat elastomer	EPDM (L-CUP)	EPDM (O-ring)	EPDM (L-CUP)	ердм (o-ring)	EPDM (L-cup)	EPDM (O-ring)
Material code	SCsc l epss 2A	SCsc o epss 2a	C-SC L EPSS 2A	ACsc o epss 2a	C-SC L EPSS 2A	C-sc o epss 2a

2

# OPTIONS

# SENSORLESS BUNDLE (STANDARD)



Operation of pump without a remote sensor. Includes:

- Sensorless control
- Flow readout
- Constant flow
- Constant pressure

Minimum system pressure to be maintained

m (ft)

 $^{\star}\,$  If minimum maintained system pressure is not known: Default to 40% of design head





Operation of multiple pumps without a remote sensor

Minimum system pressure to be maintained m (ft)

\* If minimum maintained system pressure is not known: Default to 40% of design head

# ENERGY PERFORMANCE BUNDLE



Provides energy savings on oversized systems by adjusting pump parameters to on-site conditions. Includes:

- Auto-flow balancing Automatically determines control curve between design flow at on-site system head, and minimum (zerohead) flow for energy savings
- Maximum flow control Limits flow rate to pre-set maximum for potential energy savings

Maximum flow rate L/s (gpm)

\*Only available if sensorless bundle is enabled

# □ PROTECTION BUNDLE



Protects other flow sensitive equipment by setting limits of pump operation. Includes:

- Minimum flow control Attempts to maintain flow rate to pre-set minimum to protect equipment in system
- Bypass valve control Actuates a bypass valve to protect flow sensitive equipment if pre-set minimum flow rate is reached

Minimum flow rate L/s (gpm)

\*Only available if sensorless bundle is enabled

# **ZONE OPTIMIZATION BUNDLE**



Controls pumps to ensure multiple zones are satisfied for heating or cooling

• 2 sensor control – Controls pumps in a 2-zone application to ensure both zones are always satisfied for heating or cooling

# DUAL SEASON SETUP



Pre-sets heating and cooling parameters for pumps in 2-pipe systems

Cooling					
Duty point		L/s (gpm) at		m (ft)	
Minimum system pressure to be maintained					
	m	(ft)			

## Heating

Duty point L/s (gpm) at m (ft) Minimum system pressure to be maintained m (ft)

# **OPTIONAL SERVICES**

## **ON-SITE PUMP COMMISSIONING**



Where purchased and applicable, onsite commissioning by an Armstrong representative will include setting up communication with the Pump (not wiring to BAS), adjusting parameters to match on-site conditions, register the pumps for enhanced warranty and connect the pumps to the router as part of the activation of Pump Manager.

# PUMP MANAGER



As a Performance Management Service, Pump Manager is an online automated fault detection and diagnostic service for sustained performance and enhanced reliability. It includes advanced trending, alerts of variance in performance and automated reports.

Available in yearly increments. Includes an option for a price discount on the Extended Warranty Service.

\*The Service requires an active internet connection.

Design Envelope 4380 VIL

L/S

18000

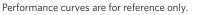
USGPM

:

3

DIMENSION DATA

	INDOOR	OUTDOOR	
	(IP55/TEFC)	(IP66/TEFC)	
Size:	125-150	125-150	
кW:	11.0	11.0	
AB:	737 (29.00)	813 (32.00)	
D:	311 (12.24)	311 (12.24)	
E:	396 (15.59)	396 (15.59)	
F:	719 (28.31)	719 (28.31)	
P:	267 (10.51)	267 (10.51)	
s:	324 (12.76)	324 (12.76)	
SD:	635 (25.00)	635 (25.00)	
т:	164 (6.46)	164 (6.46)	
XY:	762 (30.00)	838 (32.99)	
Weight:	165.6 (365)	168.6 (372)	



450

6500 7000 7500 8000

500

Confirm current performance data with Armstrong ADEPT Quote or ADEPT Select selection software.

700

800

11000 12000 13000 14000 15000 16000 FLOW

900

1000

1215-011.0

600

8750 9500 10000

Dimensions – mm (inch) Weight – kg (lbs)

- Tolerance of ±3 mm (±0.125") should be used
- For exact installation, data please write factory for certified dimensions

### INDOOR

<sup>300</sup> 7 90

280

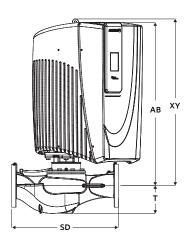
240 -70 220 -

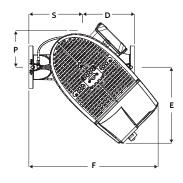
180

**P 200** - 60

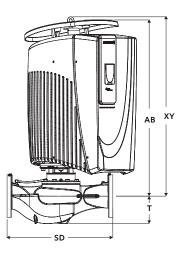
260 - 80

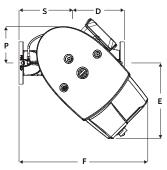
400



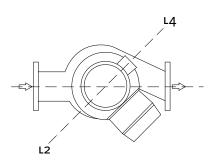


#### OUTDOOR





# CONTROL ORIENTATIONS



#### TORONTO

23 BERTRAND AVENUE, TORONTO, ONTARIO, CANADA, M1L 2P3 +1 416 755 2291

#### BUFFALO

93 EAST AVENUE, NORTH TONAWANDA, NEW YORK, U.S.A., 14120-6594 +1 716 693 8813

#### DROITWICH SPA

POINTON WAY, STONEBRIDGE CROSS BUSINESS PARK, DROITWICH SPA, WORCESTERSHIRE, UNITED KINGDOM, WR9 OLW +44 121 550 5333

#### MANCHESTER

WOLVERTON STREET, MANCHESTER UNITED KINGDOM, M11 2ET +44 161 223 2223

#### BANGALORE

#18, LEWIS WORKSPACE, 3<sup>80</sup> FLOOR, OFF MILLERS - NANDIDURGA ROAD, JAYAMAHAL CBD, BENSON TOWN, BANGALORE, INDIA 560 046 +91 80 4906 3555

#### SHANGHAI

unit 903, 888 north sichuan rd. hongkou district, shanghai china, 200085 +86 21 5237 0909

#### BEIJING

ROOM 1612, NANYIN BUILDING NO.2 NORTH EAST THRID RING ROAD CHAOYANG DISTRICT, BEIJING, CHINA 100027 +86 21 5237 0909

#### SÃO PAULO

rua josé semião rodrigues agostinho, 1370 galpão 6 embu das artes, sao paulo, brazil +55 11 4785 1330

#### LYON

93 RUE DE LA VILLETTE LYON, 69003 FRANCE +33 4 26 83 78 74

#### DUBAI

JAFZA VIEW 19, OFFICE 402 p.o.box 18226 JAFZA, dubai - united arab emirates +971 4 887 6775

#### JIMBOLIA

STR CALEA MOTILOR NR. 2C JIMBOLIA 305400, JUD.TIMIS ROMANIA +40 256 360 030

ARMSTRONG FLUID TECHNOLOGY® ESTABLISHED 1934

ARMSTRONGFLUIDTECHNOLOGY.COM