

DESIGN ENVELOPE DEPM IVS 4380 VIL

0506-015.0 | SUBMITTAL

File No: 101.5759 Date: SEPTEMBER 20, 2022 Supersedes: NEW Date: NEW

Job:	Representative:	Representative:		
	Order No:	Date:		
Engineer:	Submitted by:	Date:		
Contractor:	Approved by:	Date:		
PUMP DESIGN DATA		OR AND CONTROLS DATA		
No. of pumps: Tag:	<u>:</u>	HP: 15		
	: Motor en	nclosure: TEFC		
Capacity:USgpm (L/s) Head:	•	Volts:		
Liquid: Viscosity:		Phase: 3		
Temperature: °F (°C) Specific gravit	V -	ficiency: 1E5 entation: □ L2 (default) □ L4		
Suction: 5" (125mm) Discharge: 5"	(andard): ☐ BACnet™ MS/TP ☐ BACnet™ TCP/IP		
0		☐ Modbus RTU		
UL STD 778 & CSA STD C22.2 NO.108 certified	En	nclosure: Indoor - UL TYPE 12		
Test report is supplied with each pump	:	☐ Outdoor – UL TYPE 4x with Weather Sh		
	Touchscree	Touchscreen cover: □ Option for Indoor units		
MATERIALS OF CONSTRUCTION	Fused disconnec			
□ ANSI 125	EMI/RFI	control: Integrated filter designed to meet		
CONSTRUCTION: SF	i	EN61800-3		
E-coated cast iron, 316 stainless steel fitted	: Harmonic supp	pression: Dual DC-link reactors (Equivalent: 5% AC line reactor) Supporting IEEE 519-1992		
\square Upgrade impeller to duplex stainless steel fi	itted (DF)	requirements**		
		Cooling: Fan-cooled through back channel		
☐ ANSI 250	•	perature: -10°C to +45°C up to 1000 meters above		
CONSTRUCTION: DSF	·	sea level (+14°F to +113°F, 3300 ft)		
E-coated ductile iron, 316 stainless steel fitted	An	alog I/o: Two current or voltage inputs,		
\square Upgrade impeller to duplex stainless steel fi	•	one speed output		
MAXIMUM PUMP OPERATING CONDITION	NIC	gital ı/o: Two inputs, two outputs		
	Pulse	e inputs: Two programmable		
□ ANSI 125		outputs: Two programmable		
175 psig at 150°F (12 bar at 65°C)	Communicati	ion port: 1-RS485		
140 psig at 250°F (10 bar at 121°C)	**The ivs drive is a low l	harmonic drive via built-in DC line reactors. This does not guaran		
☐ ANSI 250		ystem wide harmonic specification or the costs to meet a systen ied with the system electrical details, Armstrong will run a comp		
300 psig at 150°F (20 bar at 65°C) 250 psig at 250°F (17 bar at 121°C)		ied with the system electrical details, Armstrong will run a complem wide harmonics. If system harmonic levels are exceeded Arr		
250 hziñ ar 520 ± (1/ nai ar 151 c)	can also recommend	additional harmonic mitigation and the costs for such mitigation		
	:			

MECHANICAL SEAL DESIGN DATA

Seal type: 2A Stationary seat: Silicone carbide

Secondary seal: EPDM **Spring:** Stainless steel

Rotating hardware: Stainless steel

DEPMH MOTOR AND CONTROLS DATA

HP:	15		
Motor enclosure:	TEFC		
Volts:			
Phase:	3		
Efficiency:	IE5		
Orientation:	□ L2 (default) □ L4		
Protocol (standard):	☐ BACnet™ MS/TP [☐ BACnet™ TCP/IP	
	☐ Modbus RTU		
Enclosure:	☐ Indoor - UL TYPE 12		
	☐ Outdoor - UL TYPE 42	x with Weather Shield	
Touchscreen cover:	☐ Option for Indoor un	nits	
Fused disconnect switch:			
EMI/RFI control:	: Integrated filter designed to meet		
	EN61800-3		
Harmonic suppression:	: Dual pc-link reactors (Equivalent: 5% AC		
	line reactor) Supporting IEEE 519-1992		
	requirements**		
Cooling:	Fan-cooled through bac	ck channel	
Ambient temperature:	: -10°C to +45°C up to 1000 meters above		
,	sea level (+14°F to +11;		
Analog ı/o:	: Two current or voltage inputs,		
	one speed output		
Digital ı/o:	Two inputs, two output	:S	
	: Two programmable		
Relay outputs:	Two programmable		
Communication port:	1-RS485		

FLOW READOUT ACCURACY

The Design Envelope model selected will provide flow reading on the controls local keypad & digitally for the BMS and Pump Manager. The model readout will be factory tested to ensure ±5% accuracy.

FLUID TYPE	ALL GLYCOLS >	30% WT CONC	ALL OTHER NO	N-POTABLE FLUIDS	POTABLE (DRI	NKING) WATER
Temperature	up to 200°F / 93°C	over 200°F / 93°C	up to 200°F / 93°C	over 200°F / 93°C	up to 200°F / 93°C	over 200°F / 93°C
Rotating face	Silicone	carbide	Resin bonded carbon	Antimony loaded carbon	Resin bond	led carbon
Seat elastomer	EPDM (L-cup)	EPDM (o-ring)	EPDM (L-cup)	EPDM (O-ring)	EPDM (L-cup)	EPDM (0-ring)
Material code	SCsc L EPSS 2A	SCsc o epss 2A	C-SC L EPSS 2A	ACsc o epss 2a	C-SC L EPSS 2A	C-sc o epss 2A

^{**}The IVS drive is a low harmonic drive via built-in DC line reactors. This does not guaranty performance to any system wide harmonic specification or the costs to meet a system wide specification. If supplied with the system electrical details, Armstrong will run a computer simulation of the system wide harmonics. If system harmonic levels are exceeded Armstrong can also recommend additional harmonic mitigation and the costs for such mitigation.

2

OPTIONS

SENSORLESS BUNDLE (STANDARD)



Operation of pump without a remote sensor. Includes:

- Sensorless control
- Flow readout
- Constant flow
- Constant pressure

Minimum system pressure to be maintained ft (m)

* If minimum maintained system pressure is not known: Default to 40% of design head

□ PARALLEL SENSORLESS



Operation of multiple pumps without a remote sensor

Minimum system pressure to be maintained ft (m)

* If minimum maintained system pressure is not known: Default to 40% of design head

☐ ENERGY PERFORMANCE BUNDLE



Provides energy savings on oversized systems by adjusting pump parameters to on-site conditions. Includes:

- Auto-flow balancing Automatically determines control curve between design flow at on-site system head, and minimum (zerohead) flow for energy savings
- Maximum flow control Limits flow rate to pre-set maximum for potential energy savings

Maximum flow rate gpm (L/s)

*Only available if sensorless bundle is enabled

□ PROTECTION BUNDLE



Protects other flow sensitive equipment by setting limits of pump operation. Includes:

- Minimum flow control Attempts to maintain flow rate to pre-set minimum to protect equipment in system
- Bypass valve control Actuates a bypass valve to protect flow sensitive equipment if pre-set minimum flow rate is reached

Minimum flow rate gpm (L/s)

□ ZONE OPTIMIZATION BUNDLE



Controls pumps to ensure multiple zones are satisfied for heating or cooling

 2 sensor control - Controls pumps in a 2-zone application to ensure both zones are always satisfied for heating or cooling

☐ DUAL SEASON SETUP



Pre-sets heating and cooling parameters for pumps in 2-pipe systems

Cooling

Duty point	gpm (L/s) at	ft (m)
Minimum system	m pressure to be maint	ained
	ft (m)	
Heating		
Duty point	gpm (L/s) at	ft (m)
Minimum system	m pressure to be maint	ained
	ft (m)	

OPTIONAL SERVICES

ON-SITE PUMP COMMISSIONING



Where purchased and applicable, onsite commissioning by an Armstrong representative will include setting up communication with the Pump (not wiring to BAS), adjusting parameters to match on-site conditions, register the pumps for enhanced warranty and connect the pumps to the router as part of the activation of Pump Manager.

PUMP MANAGER



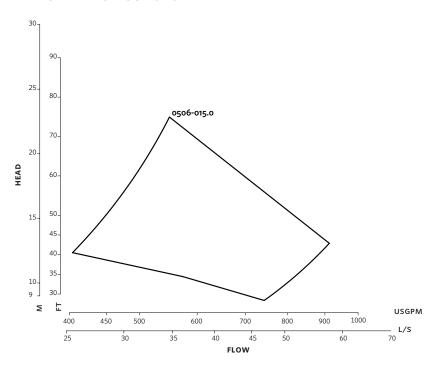
As a Performance Management Service, Pump Manager is an online automated fault detection and diagnostic service for sustained performance and enhanced reliability. It includes advanced trending, alerts of variance in performance and automated reports.

Available in yearly increments. Includes an option for a price discount on the Extended Warranty Service.

^{*}Only available if sensorless bundle is enabled

^{*}The Service requires an active internet connection.

PERFORMANCE CURVES

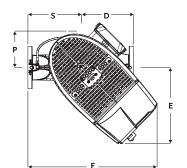


Performance curves are for reference only.

Confirm current performance data with Armstrong ADEPT Quote or ADEPT Select selection software.

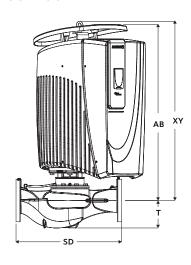
INDOOR

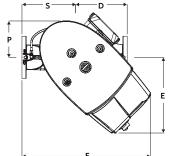
AB XY



SD

OUTDOOR





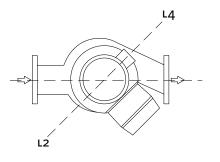
DIMENSION DATA

	INDOOR	OUTDOOR	
	(UL TYPE 12/TEFC)	(UL TYPE 4X/TEFC)	
Size:	5×5×6	5×5×6	
нр:	15	15	
AB:	29.00 (737)	32.00 (813)	
D:	12.25 (311)	12.25 (311)	
E:	15.61 (396)	15.61 (396)	
F:	28.32 (719)	28.32 (719)	
P:	10.51 (267)	10.51 (267)	
s:	12.75 (324)	12.75 (324)	
SD:	25.00 (635)	25.00 (635)	
T:	6.45 (164)	6.45 (164)	
XY:	30.00 (762)	33.00 (838)	
Weight:	367 (166.2)	374 (169.4)	

Dimensions - inch (mm) Weight - lbs (kg)

- Tolerance of ±0.125" (±3 mm) should be used
- For exact installation, data please write factory for certified dimensions

CONTROL ORIENTATIONS



TORONTO

23 BERTRAND AVENUE, TORONTO, ONTARIO, CANADA, M1L 2P3 +1 416 755 2291

BUFFALO

93 EAST AVENUE, NORTH TONAWANDA, NEW YORK, U.S.A., 14120-6594 +1 716 693 8813

DROITWICH SPA

POINTON WAY, STONEBRIDGE CROSS BUSINESS PARK, DROITWICH SPA, WORCESTERSHIRE, UNITED KINGDOM, WR9 OLW +44 121 550 5333

${\tt MANCHESTER}$

WOLVERTON STREET, MANCHESTER UNITED KINGDOM, M11 2ET +44 161 223 2223

BANGALORE

#18, LEWIS WORKSPACE, 3⁸⁰ FLOOR, OFF MILLERS - NANDIDURGA ROAD, JAYAMAHAL CBD, BENSON TOWN, BANGALORE, INDIA 560 046 +91 80 4906 3555

SHANGHAI

unit 903, 888 north sichuan rd. Hongkou district, shanghai China, 200085 +86 21 5237 0909

BEIJING

ROOM 1612, NANYIN BUILDING NO.2 NORTH EAST THRID RING ROAD CHAOYANG DISTRICT, BEIJING, CHINA 100027 +86 21 5237 0909

SÃO PAULO

RUA JOSÉ SEMIÃO RODRIGUES AGOSTINHO, 1370 GALPÃO 6 EMBU DAS ARTES, SAO PAULO, BRAZIL +55 11 4785 1330

LYON

93 RUE DE LA VILLETTE LYON, 69003 FRANCE +33 4 26 83 78 74

DUBAI

JAFZA VIEW 19, OFFICE 402 P.O.BOX 18226 JAFZA, DUBAI - UNITED ARAB EMIRATES +971 4 887 6775

JIMBOLIA

STR CALEA MOTILOR NR. 2C JIMBOLIA 305400, JUD.TIMIS ROMANIA +40 256 360 030

ARMSTRONG FLUID TECHNOLOGY® ESTABLISHED 1934

ARMSTRONGFLUIDTECHNOLOGY.COM