

# DESIGN ENVELOPE 4372 TANGO 25-80 (1×1×3) 2580-00.37 SUBMITTAL

File No: 102,51531EC Date: OCTOBER 18, 2019 Supersedes: 102.5153IEC Date: FEBRUARY 14, 2019

Job:	Representative:		
	Order No:	Date:	
Engineer:	Submitted by:	Date:	
Contractor:	Approved by:	Date:	

# PUMP DESIGN DATA

No. of pumps:	Тад:
Total system design flow:	L/s (USgpm)
Head: m (ft)	Capacity split%
Flow per pump head:	L/s (USgpm)
Parallel flow:	L/s (USgpm)
Liquid:	Viscosity:
Temperature: °C (°F)	Specific gravity:
Suction: 2" BSPP	Discharge: 2" BSPP

 $\text{MEI} \geq 0.70$ 

### MATERIALS OF CONSTRUCTION

# □ pn 16

CONSTRUCTION: LPDESF

E-coated ductile iron A536 Gr 65-45-12, stainless fitted

□ PN 25

CONSTRUCTION: HPDESF E-coated ductile iron A536 Gr 120-90-2, stainless fitted

# MAXIMUM PUMP OPERATING CONDITIONS

□ PN 16 16 bars at 49°C (232 psig at 120°F) 7 bars at 150°c (100 psig at 300°F) PN 25

> 25 bars at 65°C (362 psig at 149°F) 21 bars at 150°C (304 psig at 300°F)

# FLOW READOUT ACCURACY

The Design Envelope model selected will provide flow reading on the controls local keypad & digitally for the BMS. The model readout will be factory tested to ensure ±5% accuracy.

# MECHANICAL SEAL DESIGN DATA

**DEPM MOTOR AND CONTROL DATA** 

kW:	0.75*
RPM:	3960
Motor enclosure:	TEFC
Volts:	
Phase:	3
Efficiency:	IE5
Orientation:	Standard
Protocol (standard):	□ BACnet™ мs/тр
	□ BACnet™ TCP/IP □ Modbus RTU
Control enclosure:	🗆 Indoor – IP 55
	🗆 Outdoor – IP 66
Fused disconnect switch:	Consult factory
EMI/RFI control:	Integrated filter designed to meet
	en61800-3
Harmonic suppression:	Equivalent: 5% Ac line reactor
	- Supporting IEEE 519-1992
	requirements**
Cooling:	Fan-cooled, surface cooling
Ambient temperature:	-10°c to +45°c up to 1000 meters
	above sea level (+14°F to +113°F,
	3300 ft)
Analog ı/o:	Two inputs, one output. Output
	can be configured for voltage
	or current
Digital ı/o:	Two inputs, two outputs. Outputs
	can be configured as inputs
	Two programmable
Communication port:	1-rs485
+ • • • • • • • • • • • • • • • • • • •	

\* Maximum power draw = 0.37 kW

\*\* If supplied with the system electrical details, Armstrong will run a computer simulation of the system wide harmonics. If system harmonic levels are exceeded Armstrong can also recommend additional harmonic mitigation and the costs for such mitigation.

Seal type: 2A Stationary seat: Silicone carbide Secondary seal: EPDM Spring: Stainless steel

Rotating hardware: Stainless steel

FLUID TYPE	ALL GLYCOLS >	30% WT CONC	ALL OTHER NO	N-POTABLE FLUIDS	POTABLE (DRI	NKING) WATER
Temperature	up to 93°C / 200°F	over 93°C / 200°F	up to 93°c / 200°F	over 93°C / 200°F	up to 93°C / 200°F	over 93°C / 200°F
Rotating face	Silicone carbide		Resin bonded carbon	Antimony loaded carbon	Resin bonded carbon	
Seat elastomer	EPDM (L-CUP)	EPDM (O-ring)	EPDM (L-CUP)	EPDM (O-ring)	EPDM (L-CUP)	ердм (o-ring)
Material code	SCsc l epss 2A	SCsc o epss 2A	C-SC L EPSS 2A	ACsc o epss 2A	C-SC L EPSS 2A	C-sc o epss 2A

# 2

# OPTIONS

# SENSORLESS BUNDLE (STANDARD)



Operation of pump without a remote sensor. Includes:

- Sensorless control
- Flow readout
- Constant flow
- Constant pressure

Minimum system pressure to be maintained

m (ft)

\* If minimum maintained system pressure is not known: Default to 40% of design head

# □ PARALLEL SENSORLESS



Operation of multiple pumps without a remote sensor

Minimum system pressure to be maintained m (ft)

\* If minimum maintained system pressure is not known: Default to 40% of design head

# ENERGY PERFORMANCE BUNDLE



Provides energy savings on oversized systems by adjusting pump parameters to on-site conditions. Includes:

- Auto-flow balancing Automatically determines control curve between design flow at on-site system head, and minimum (zero-head) flow for energy savings
- Maximum flow control Limits flow rate to pre-set maximum for potential energy savings

Maximum flow rate

L/s (gpm)

\*Only available if sensorless bundle is enabled \*Available in single pump operation only

# **PROTECTION BUNDLE**



Protects other flow sensitive equipment by setting limits of pump operation. Includes: • Minimum flow control - Attempts to

- Minimum flow control Attempts to maintain flow rate to pre-set minimum to protect equipment in system
- Bypass valve control Actuates a bypass valve to protect flow sensitive equipment if pre-set minimum flow rate is reached

Minimum flow rate L/s (gpm)

\*Only available if sensorless bundle is enabled

# DUAL SEASON SETUP



Pre-sets heating and cooling parameters for pumps in 2-pipe systems

Cooling

Duty point \_\_\_\_\_ L/s (gpm) at m (ft)

Minimum system pressure to be maintained m (ft)

# Heating

Duty point \_\_\_\_\_ L/s (gpm) at

\_\_\_\_\_ m (ft) Minimum system pressure to be maintained

m (ft)

\*Available in single pump operation only

# **OPTIONAL SERVICES**

# **ON-SITE PUMP COMMISSIONING**



# PUMP MANAGER

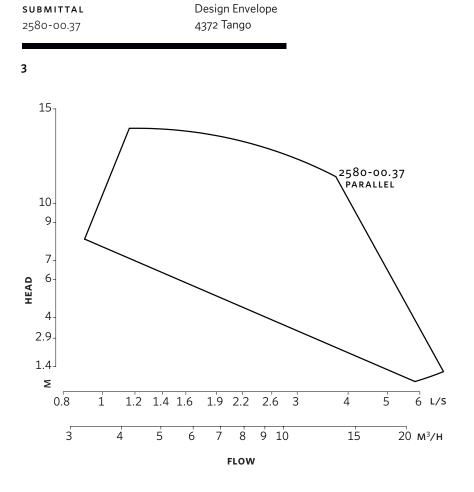


Online service for sustained pump performance and enhanced reliability.

Available in 3 or 5 year terms

\* Requires an internet connection to be provided by building

\* Includes an extended warranty for parts and labour (wearable parts excluded)



INDOOR (IP 55/TEFC)		
Size:	25-80	
kW:	0.37	
RPM:	3960	
Frame:	90S	
AB:	437 (17.21)	
B1:	130 (5.12)	
B2:	130 (5.12)	
C1:	261 (10.28)	
C2:	261 (10.28)	
D:	90 (3.55)	
E:	205 (8.08)	
S:	130 (5.11)	
SD:	220 (8.66)	
т:	81 (3.20)	
Weight:	49.9 (110)	

DIMENSION DATA

Performance curves are for reference only.

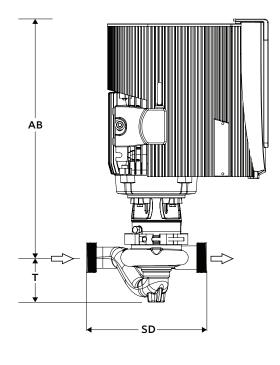
Confirm current performance data with Armstrong ADEPT Quote or ADEPT Select selection software.

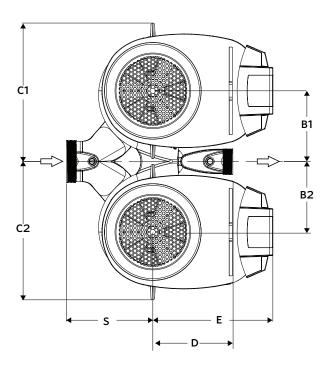
Consult factory for **OUTDOOR** (IP 66/TEFC) dimensions

Dimensions – mm (inch) Weight – kg (lbs)

• Tolerance of ±3 mm (±0.125") should be used

• For exact installation, data please write factory for certified dimensions





### TORONTO

23 BERTRAND AVENUE TORONTO, ONTARIO CANADA, M1L 2P3 +1 416 755 2291

# BUFFALO

93 EAST AVENUE NORTH TONAWANDA, NEW YORK U.S.A., 14120-6594 +1 716 693 8813

### BIRMINGHAM

HEYWOOD WHARF, MUCKLOW HILL HALESOWEN, WEST MIDLANDS UNITED KINGDOM, B62 8DJ +44 (0) 8444 145 145

### MANCHESTER

WOLVERTON STREET MANCHESTER UNITED KINGDOM, M11 2ET +44 (0) 8444 145 145

### BANGALORE

#59, FIRST FLOOR, 3RD MAIN MARGOSA ROAD, MALLESWARAM BANGALORE, INDIA, 560 003 +91 (0) 80 4906 3555

### SHANGHAI

unit 903, 888 north sichuan rd. hongkou district, shanghai china, 200085 +86 (0) 21 5237 0909

### SÃO PAULO

RUA JOSÉ SEMIÃO RODRIGUES AGOSTINHO, 1370 GALPÃO Ó EMBU DAS ARTES SAO PAULO, BRAZIL +55 11 4785 1330

### LYON

93 RUE DE LA VILLETTE LYON, 69003 FRANCE +33 (0) 420 102 625

### DUBAI

lob16, #611, JAFZA P.O. box 18226 DUBAI - UNITED ARAB EMIRATES +971 4 887 6775

### MANNHEIM

DYNAMOSTRASSE 13 68165 mannheim germany +49 (0) 621 3999 9858

ARMSTRONG FLUID TECHNOLOGY ESTABLISHED 1934

ARMSTRONGFLUIDTECHNOLOGY.COM

# ENERACING SENSE