

DESIGN ENVELOPE 4372 TANGO 32-125 (1.25×1.25×3) 3212-001.1 SUBMITTAL

File No: 102.51861EC Date: NOVEMBER 08, 2021 Supersedes: NEW Date: NEW

Job:	Representative:		
	Order No:	Date:	
Engineer:	Submitted by:	Date:	
Contractor:	Approved by:	Date:	

PUMP DESIGN DATA

No. of pumps:	Тад:	
Total system design flow:	L/s (USgpm)	
Head: m (ft)	Capacity split%	
Flow per pump head:	L/s (USgpm)	
Parallel flow:	L/s (USgpm)	
Liquid:	Viscosity:	
Temperature: °C (°F)	Specific gravity:	
Suction: 32 mm (1.25")	Discharge: 32 mm (1.25")	

MEI ≥ 0.70

MATERIALS OF CONSTRUCTION

🗆 pn 16

CONSTRUCTION: LPDESF

E-coated ductile iron A536 Gr 65-45-12, stainless fitted PN 25

CONSTRUCTION: HPDESF

E-coated ductile iron A536 Gr 120-90-2, stainless fitted

MAXIMUM PUMP OPERATING CONDITIONS

PN 16 16 bars at 49°C (232 psig at 120°F) 7 bars at 150°C (100 psig at 300°F) PN 25 25 bars at 65°C (362 psig at 149°F) 21 bars at 150°C (304 psig at 300°F)

FLOW READOUT ACCURACY

The Design Envelope model selected will provide flow reading on the controls local keypad & digitally for the BMS. The model readout will be factory tested to ensure $\pm 5\%$ accuracy.

MECHANICAL SEAL DESIGN DATA

DEPM MOTOR AND CONTROL DATA

kW:	1.1	
RPM:	3600	
Motor enclosure:	TEFC	
Volts / Phase:	□ 200-240V/1ph □ 380-480V/3ph	
	For 200-240V/3ph or 575V/3ph,	
	see File #:102.51631EC	
Efficiency:	IE5	
Orientation:	Standard	
Protocol (standard):	: □ BACnet™ мs/тр	
	□ BACnet™ TCP/IP □ Modbus RTU	
Control enclosure:	🗆 Indoor – IP 55	
	🗆 Outdoor – IP 66	
Fused disconnect switch:	See File 100.8131	
EMI/RFI control:	Integrated filter designed to meet	
	en61800-3	
Harmonic suppression:	Equivalent: 5% Ac line reactor	
	- Supporting IEEE 519-1992	
	requirements**	
Cooling:	Fan-cooled, surface cooling	
Ambient temperature:	-10°c to +40°c up to 1000 meters	
	above sea level (+14°F to +104°F,	
	3300 ft)	
Analog ı/o:	Two inputs, one output. Output	
	can be configured for voltage	
	or current	
Digital ı/o:	Two inputs, two outputs. Outputs	
	can be configured as inputs	
	Two programmable	
Communication port:	1-rs485	

** If supplied with the system electrical details, Armstrong will run a computer simulation of the system wide harmonics. If system harmonic levels are exceeded Armstrong can also recommend additional harmonic mitigation and the costs for such mitigation.

Seal type: 2A Stationary seat: Silicone carbide Secondary seal: EPDM

Spring: Stainless steel Rotati

Rotating hardware: Stainless steel

FLUID TYPE	ALL GLYCOLS >	30% WT CONC	ALL OTHER NO	N-POTABLE FLUIDS	POTABLE (DRI	NKING) WATER
Temperature	up to 93°C / 200°F	over 93°C / 200°F	up to 93°C / 200°F	over 93°C / 200°F	up to 93°C / 200°F	over 93°C / 200°F
Rotating face	Silicone	carbide	Resin bonded carbon	Antimony loaded carbon	Resin bond	led carbon
Seat elastomer	EPDM (L-CUP)	EPDM (O-ring)	EPDM (L-CUP)	EPDM (O-ring)	EPDM (L-CUP)	EPDM (O-ring)
Material code	SCsc l epss 2A	SCsc o epss 2A	C-SC L EPSS 2A	ACsc 0 epss 2A	C-sc l epss 2A	C-sc o epss 2A

2

OPTIONS

SENSORLESS BUNDLE (STANDARD)



Operation of pump without a remote sensor. Includes:

- Sensorless control
- Flow readout
- Constant flow
- Constant pressure

Minimum system pressure to be maintained

m (ft)

* If minimum maintained system pressure is not known: Default to 40% of design head

□ PARALLEL SENSORLESS



Operation of multiple pumps without a remote sensor

Minimum system pressure to be maintained m (ft)

If minimum maintained system pressure is not known:
 Default to 40% of design head

ENERGY PERFORMANCE BUNDLE



Provides energy savings on oversized systems by adjusting pump parameters to on-site conditions. Includes:

- Auto-flow balancing Automatically determines control curve between design flow at on-site system head, and minimum (zero-head) flow for energy savings
- Maximum flow control Limits flow rate to pre-set maximum for potential energy savings

Maximum flow rate

L/s (gpm)

*Only available if sensorless bundle is enabled *Available in single pump operation only

PROTECTION BUNDLE



Protects other flow sensitive equipment by setting limits of pump operation. Includes: • Minimum flow control – Attempts to

- maintain flow rate to pre-set minimum to protect equipment in system
- Bypass valve control Actuates a bypass valve to protect flow sensitive equipment if pre-set minimum flow rate is reached

Minimum flow rate L/s (gpm)

*Only available if sensorless bundle is enabled

DUAL SEASON SETUP



Pre-sets heating and cooling parameters for pumps in 2-pipe systems

L/s (gpm) at

Cooling

Duty point

_____ m (ft)

Minimum system pressure to be maintained m (ft)

Heating

Duty point _____ L/s (gpm) at

_____ m (ft) Minimum system pressure to be maintained

m (ft)

*Available in single pump operation only

OPTIONAL SERVICES

ON-SITE PUMP COMMISSIONING



PUMP MANAGER

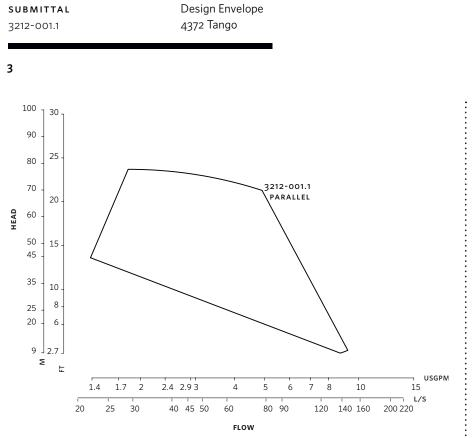


Online service for sustained pump performance and enhanced reliability.

Available in 3 or 5 year terms

* Requires an internet connection to be provided by building

* Includes an extended warranty for parts and labour (wearable parts excluded)

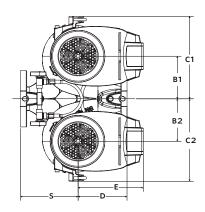


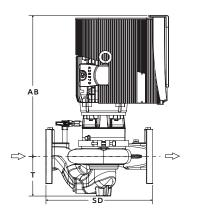
DIMENSION DATA

	INDOOR (IP55/TEFC)	OUTDOOR (IP66/TEFC)
Size:	32-125	32-125
kW:	1.1	1.1
RPM:	3600	3600
Frame:	71	71
AB:	372 (14.64)	401 15.79)
B1:	148 (5.83)	148 (5.83)
B2:	148 (5.83)	148 (5.83)
C1:	279 (11.00)	279 (11.00)
C2:	279 (11.00)	279 (11.00)
CI:	-	70 (2.75)
D:	102 (4.00)	102 (4.00)
E:	152 (5.98)	163 (6.42)
s:	178 (7.02)	178 (7.02)
SD:	280 (11.02)	280 (11.02)
т:	89 (3.50)	89 (3.50)
Weight:	49.0 (108)	49.0 (108)

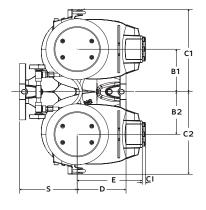
Performance curves are for reference only. Confirm current performance data with Armstrong ADEPT Quote or ADEPT Select selection software.

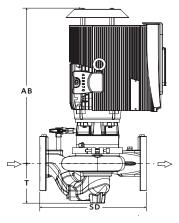
INDOOR





OUTDOOR





Dimensions – mm (inch) Weight – kg (lbs)

- Tolerance of ±3 mm (±0.125") should be used
- For exact installation, data please write factory for certified dimensions

TORONTO

23 BERTRAND AVENUE TORONTO, ONTARIO CANADA, M1L 2P3 +1 416 755 2291

BUFFALO

93 EAST AVENUE NORTH TONAWANDA, NEW YORK U.S.A., 14120-6594 +1 716 693 8813

DROITWICH SPA

POINTON WAY, STONEBRIDGE CROSS BUSINESS PARK DROITWICH SPA, WORCESTERSHIRE UNITED KINGDOM, WR9 OLW +44 8444 145 145

MANCHESTER

WOLVERTON STREET MANCHESTER UNITED KINGDOM, M11 2ET +44 8444 145 145

BANGALORE

#59, FIRST FLOOR, 3RD MAIN MARGOSA ROAD, MALLESWARAM BANGALORE, INDIA, 560 003 +91 80 4906 3555

SHANGHAI

unit 903, 888 north sichuan rd. hongkou district, shanghai china, 200085 +86 21 5237 0909

SÃO PAULO

rua josé semião rodrigues agostinho, 1370 galpão 6 embu das artes sao paulo, brazil +55 11 4785 1330

LYON

93 RUE DE LA VILLETTE LYON, 69003 FRANCE +33 4 26 83 78 74

DUBAI

JAFZA VIEW 19, OFFICE 402 P.O.BOX 18226 JAFZA, DUBAI - UNITED ARAB EMIRATES +971 4 887 6775

MANNHEIM

DYNAMOSTRASSE 13 68165 mannheim germany +49 621 3999 9858

JIMBOLIA

STR CALEA MOTILOR NR. 2C JIMBOLIA 305400, JUD.TIMIS ROMANIA +40 256 360 030

ARMSTRONG FLUID TECHNOLOGY ESTABLISHED 1934

ARMSTRONGFLUIDTECHNOLOGY.COM