

# **DESIGN ENVELOPE** 4372 TANGO 80-125 (3×3×5) 8012-007.5 SUBMITTAL

File No: 102.5139IEC Date: APRIL 18, 2018 Supersedes: 102.5139IEC Date: FEBRUARY 13, 2018

Job:	_ Representative:		
	_ Order No:	_Date:	
Engineer:	_ Submitted by:	Date:	
Contractor:	_ Approved by:	_Date:	

#### PUMP DESIGN DATA

No. of pumps:	Тад:
Total system design flow:	L/s (USgpm)
Head: m (ft)	Capacity split%
Flow per pump head:	L/s (USgpm)
Parallel flow:	L/s (USgpm)
Liquid:	Viscosity:
Temperature: °C (°F)	Specific gravity:
Suction: 80 mm (3")	Discharge: 80 mm (3")

 $\text{MEI} \geq 0.70$ 

#### MATERIALS OF CONSTRUCTION

#### 🗆 pn 16

CONSTRUCTION: LPDESF

E-coated ductile iron A536 Gr 65-45-12, stainless fitted  $\Box$  PN 25

# CONSTRUCTION: HPDESF

E-coated ductile iron A536 Gr 120-90-2, stainless fitted

# MAXIMUM PUMP OPERATING CONDITIONS

PN 16
16 bar at 49°C (232 psig at 120°F)
10 bar at 121°C (145 psig at 250°F)
PN 25

20 bar at 65°C (290 psig at 149°F) 17 bar at 121°C (247 psig at 250°F)

#### FLOW READOUT ACCURACY

The Design Envelope model selected will provide flow reading on the controls local keypad & digitally for the BMS. The model readout will be factory tested to ensure  $\pm 5\%$  accuracy.

# IECM MOTOR AND CONTROL DATA

kW:	7.5
RPM:	3600
Motor enclosure:	TEFC
Volts:	
Phase:	3
Efficiency:	IE5
Orientation:	Standard
Protocol (standard):	□ BACnet™ мs/тр
	□ BACnet <sup>™</sup> TCP/IP □ Modbus RTU
Control enclosure:	🗆 Indoor – IP 55
	🗆 Outdoor – IP 66
Fused disconnect switch:	Consult factory
EMI/RFI control:	Integrated filter designed to meet
	en61800-3
Harmonic suppression:	Equivalent: 5% Ac line reactor
	- Supporting IEEE 519-1992
	requirements**
-	Fan-cooled, surface cooling
Ambient temperature:	-10°c to +45°c up to 1000 meters
	above sea level (+14°F to +113°F,
	3300 ft)
Analog ı/o:	Two inputs, one output. Output
	can be configured for voltage
	or current
Digital I/0:	Two inputs, two outputs. Outputs
Delawart	can be configured as inputs
	Two programmable
Communication port:	1-RS485

\*\* If supplied with the system electrical details, Armstrong will run a computer simulation of the system wide harmonics. If system harmonic levels are exceeded Armstrong can also recommend additional harmonic mitigation and the costs for such mitigation.

#### MECHANICAL SEAL DESIGN DATA

Seal type: 2A Stationary seat: Silicone carbide Secondary seal: EPDM

: EPDM Spring: Stainless steel

el Rotating hardware: Stainless steel

FLUID TYPE	ALL GLYCOLS >	30% WT CONC	ALL OTHER NO	N-POTABLE FLUIDS	POTABLE (DRI	NKING) WATER
Temperature	up to 93°C / 200°F	over 93°C / 200°F	up to 93°c / 200°F	over 93°C / 200°F	up to 93°C / 200°F	over 93°C / 200°F
Rotating face	Silicone carbide		Resin bonded carbon	Antimony loaded carbon	Resin bonded carbon	
Seat elastomer	EPDM (L-Cup)	EPDM (O-ring)	EPDM (L-CUP)	EPDM (O-ring)	EPDM (L-CUP)	ердм (o-ring)
Material code	SCsc l epss 2A	SCsc o epss 2A	C-SC L EPSS 2A	ACsc o epss 2A	C-SC L EPSS 2A	C-sc o epss 2a

#### 2

# OPTIONS

# SENSORLESS BUNDLE (STANDARD)



Operation of pump without a remote sensor. Includes:

- Sensorless control
- Flow readout
- Constant flow
- Constant pressure

Minimum system pressure to be maintained

m (ft)

\* If minimum maintained system pressure is not known: Default to 40% of design head

# PARALLEL SENSORLESS (STANDARD)



Operation of multiple pumps without a remote sensor

Minimum system pressure to be maintained m (ft)

 If minimum maintained system pressure is not known: Default to 40% of design head

# ENERGY PERFORMANCE BUNDLE



Provides energy savings on oversized systems by adjusting pump parameters to on-site conditions. Includes:

- Auto-flow balancing Automatically determines control curve between design flow at on-site system head, and minimum (zero-head) flow for energy savings
- Maximum flow control Limits flow rate to pre-set maximum for potential energy savings

Maximum flow rate L/s (gpm)

 $^{\star}\mbox{Only}$  available if sensorless bundle is enabled

# PROTECTION BUNDLE



Protects other flow sensitive equipment by setting limits of pump operation. Includes:

- Minimum flow control Attempts to maintain flow rate to pre-set minimum to protect equipment in system
- Bypass valve control Actuates a bypass valve to protect flow sensitive equipment if pre-set minimum flow rate is reached

Minimum flow rate L/s (gpm)

\*Only available if sensorless bundle is enabled

# □ ZONE OPTIMIZATION BUNDLE



Controls pumps to ensure multiple zones are satisfied for heating or cooling

• 2 sensor control – Controls pumps in a 2-zone application to ensure both zones are always satisfied for heating or cooling

# DUAL SEASON SETUP



Pre-sets heating and cooling parameters for pumps in 2-pipe systems

Cooling Duty point L/s (gpm)

at m (ft)

Minimum system pressure to be maintained m (ft)

# Heating

Duty point \_\_\_\_\_ L/s (gpm) at \_\_\_\_\_ m (ft)

Minimum system pressure to be maintained m (ft)

# **OPTIONAL SERVICES**

### **ON-SITE PUMP COMMISSIONING**



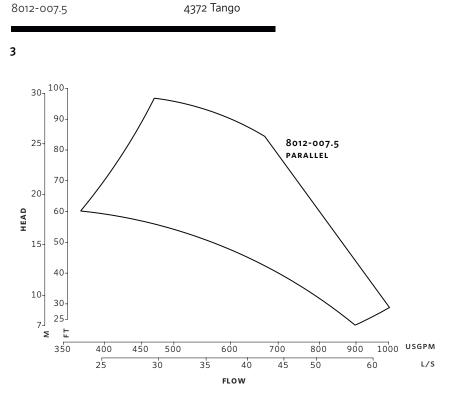
#### PUMP MANAGER



Online service for sustained pump performance and enhanced reliability.

Available in 3 or 5 year terms

- \* Requires an internet connection to be provided by building
- \* Includes an extended warranty for parts and labour (wearable parts excluded)



Design Envelope

INDOOR (IP 55/TEFC)		
Size:	80-125	
kW:	7.5	
RPM:	3600	
AB:	559 (22.00)	
B1:	152 (6.00)	
B2:	152 (6.00)	
C1:	255 (10.05)	
C2:	255 (10.05)	
D:	187 (7.35)	
E:	191 (7.54)	
s:	173 (6.82)	
SD:	360 (14.17)	
т:	130 (5.13)	
Weight:	82.1 (181)	

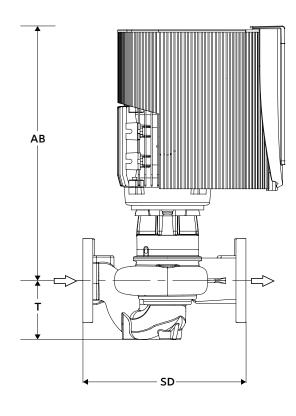
Consult factory for **OUTDOOR** (IP 66/TEFC) dimensions

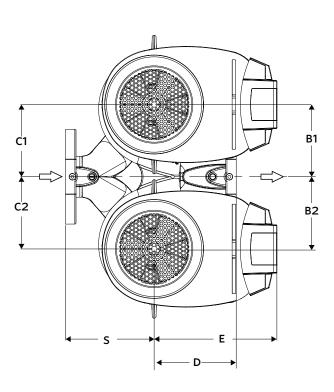
Dimensions – mm (inch) Weight – kg (lbs)

:

• Tolerance of ±3 mm (±0.125") should be used

• For exact installation, data please write factory for certified dimensions





Performance curves are for reference only. Confirm current performance data with Armstrong ACE Online selection software. DIMENSION DATA

#### TORONTO

23 BERTRAND AVENUE TORONTO, ONTARIO CANADA M1L 2P3 +1 416 755 2291

#### BUFFALO

93 EAST AVENUE NORTH TONAWANDA, NEW YORK U.S.A. 14120-6594 +1 716 693 8813

#### BIRMINGHAM

HEYWOOD WHARF, MUCKLOW HILL HALESOWEN, WEST MIDLANDS UNITED KINGDOM B62 8DJ +44 (0) 8444 145 145

#### MANCHESTER

WOLVERTON STREET MANCHESTER UNITED KINGDOM M11 2ET +44 (0) 8444 145 145

#### BANGALORE

#59, FIRST FLOOR, 3RD MAIN MARGOSA ROAD, MALLESWARAM BANGALORE, INDIA 560 003 +91 (0) 80 4906 3555

#### SHANGHAI

unit 903, 888 north sichuan rd. hongkou district, shanghai china 200085 +86 (0) 21 5237 0909

#### SÃO PAULO

RUA JOSÉ SEMIÃO RODRIGUES AGOSTINHO, 1370 GALPÃO 6 EMBU DAS ARTES SAO PAULO, BRAZIL +55 11 4781 5500

ARMSTRONG FLUID TECHNOLOGY ESTABLISHED 1934

ARMSTRONGFLUIDTECHNOLOGY.COM

# ENERGY SENSE