

# DESIGN ENVELOPE 4372 TANGO

65-125 (2.5×2.5×5) | 6512-001.5 | SUBMITTAL

File No: 102.5121IEC

Date: APRIL 18, 2018

Supersedes: 102.5121IEC

Date: FEBRUARY 13, 2018

Job: Re		Representative:			
	Orc	ler No:	Date:		
Engineer:		mitted by:	Date:		
Contractor:	Арр	proved by:	Date:		
PUMP DESIGN DATA		: iECM MOTOR AND CO	ONTROL DATA		
No. of pumps:	Tag:	kW:	1.5		
Total system design flow:		:	3000		
Head: m (ft)		AA - t - u - u - l u - u			
		Volts			
Flow per pump head:		· Phase:	3		
Parallel flow:		Efficiency.	IE5		
Liquid:	Viscosity:	_ : Orientation:	Standard		
Temperature:°C (°F)	Specific gravity:	Protocol (standard):	☐ BACnet™ MS/TP		
Suction: 65 mm (2.5")	Discharge: 65 mm (2.5")	:	☐ BACnet™ TCP/IP ☐ Modbus R		
MEI ≥ 0.70		Control enclosure:	: □ Indoor - IP 55 □ Outdoor - IP 66		
MATERIALS OF CONSTRU	CTION	Fused disconnect switch:	Consult factory		
☐ PN 16  CONSTRUCTION: LPDESF		емі/RFI control:	Integrated filter designed to mee EN61800-3		
	Gr 65-45-12, stainless fitted	Harmonic suppression:	Equivalent: 5% AC line reactor - Supporting IEEE 519-1992 requirements**		
	Gr 120 - 90 - 2, stainless fitte	Cooling:	Fan-cooled, surface cooling		
MAXIMUM PUMP OPERA		a •	-10°C to +45°C up to 1000 meters above sea level (+14°F to +113°F, 3300 ft)		
<ul> <li>□ PN 16</li> <li>16 bar at 49°C (232 psig at 12</li> <li>10 bar at 121°C (145 psig at 2</li> <li>□ PN 25</li> </ul>		Analog ı/o:	Two inputs, one output. Output can be configured for voltage or current		
20 bar at 65°C (290 psig at 1 17 bar at 121°C (247 psig at 2			Two inputs, two outputs. Outputs can be configured as inputs		
FLOW READOUT ACCURAC	v		Two programmable		
		Communication port:	<b>t:</b> 1-RS485		
The Design Envelope model selection the controls local keypad & div		•	** If supplied with the system electrical details, Armstrong will run a computer simulation of the system wide harmonics. If system harmonic levels are		

## MECHANICAL SEAL DESIGN DATA

readout will be factory tested to ensure  $\pm 5\%$  accuracy.

Seal type: 2A Stationary seat: Silicone carbide Secondary seal: EPDM Spring: Stainless steel Rotating hardware: Stainless steel

exceeded Armstrong can also recommend additional harmonic mitigation

and the costs for such mitigation.

FLUID TYPE	ALL GLYCOLS > 30% WT CONC		ALL OTHER NON-POTABLE FLUIDS		POTABLE (DRINKING) WATER	
Temperature	up to 93°C / 200°F	over 93°C / 200°F	up to 93°c / 200°F	over 93°C / 200°F	up to 93°C / 200°F	over 93°C / 200°F
Rotating face	Silicone carbide		Resin bonded carbon	Antimony loaded carbon	Resin bonded carbon	
Seat elastomer	EPDM (L-cup)	EPDM (0-ring)	EPDM (L-cup)	EPDM (0-ring)	EPDM (L-cup)	EPDM (0-ring)
Material code	SCSC L EPSS 2A	SCsc o epss 2A	C-SC L EPSS 2A	ACsc o epss 2A	C-SC L EPSS 2A	C-SC O EPSS 2A

2

## **OPTIONS**

### SENSORLESS BUNDLE (STANDARD)



Operation of pump without a remote sensor. Includes:

- Sensorless control
- Flow readout
- Constant flow
- Constant pressure

Minimum system pressure to be maintained m (ft)

\* If minimum maintained system pressure is not known: Default to 40% of design head

# PARALLEL SENSORLESS (STANDARD)



Operation of multiple pumps without a remote sensor

Minimum system pressure to be maintained m (ft)

\* If minimum maintained system pressure is not known: Default to 40% of design head

### ☐ ENERGY PERFORMANCE BUNDLE



Provides energy savings on oversized systems by adjusting pump parameters to on-site conditions. Includes:

- Auto-flow balancing Automatically determines control curve between design flow at on-site system head, and minimum (zero-head) flow for energy savings
- Maximum flow control Limits flow rate to pre-set maximum for potential energy savings

Maximum flow rate L/s (gpm)

# □ PROTECTION BUNDLE



Protects other flow sensitive equipment by setting limits of pump operation. Includes:

- Minimum flow control Attempts to maintain flow rate to pre-set minimum to protect equipment in system
- Bypass valve control Actuates a bypass valve to protect flow sensitive equipment if pre-set minimum flow rate is reached

Minimum flow rate L/s (gpm)

## ZONE OPTIMIZATION BUNDLE



Controls pumps to ensure multiple zones are satisfied for heating or cooling

 2 sensor control - Controls pumps in a
 2-zone application to ensure both zones are always satisfied for heating or cooling

# □ DUAL SEASON SETUP



Pre-sets heating and cooling parameters for pumps in 2-pipe systems

# Cooling

Duty point	L/s (gpm)
at	m (ft)
Minimum systen	n pressure to be maintained m (ft)
Heating	
Duty point	L/s (gpm)
at	m (ft)
Minimum systen	n pressure to be maintained m (ft)

#### **OPTIONAL SERVICES**

#### **ON-SITE PUMP COMMISSIONING**



#### **PUMP MANAGER**



Online service for sustained pump performance and enhanced reliability.

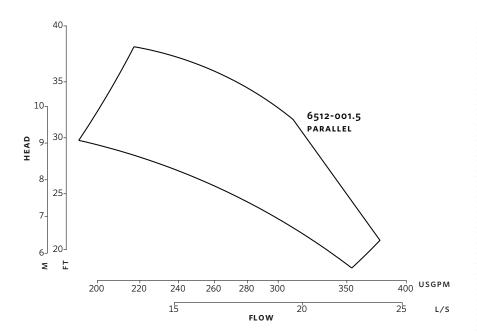
Available in 3 or 5 year terms

- \* Requires an internet connection to be provided by building
- \* Includes an extended warranty for parts and labour (wearable parts excluded)

<sup>\*</sup>Only available if sensorless bundle is enabled

<sup>\*</sup>Only available if sensorless bundle is enabled

3



Performance curves are for reference only.

Confirm current performance data with Armstrong ACE Online selection software.

## **DIMENSION DATA**

# INDOOR (IP 55/TEFC)

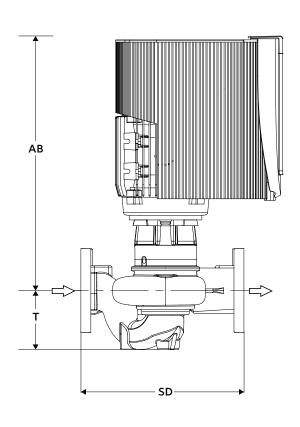
**Size:** 65-125 **kW:** 1.5 **RPM:** 3000 462 (18.20) AB: **B1:** 140 (5.50) **B2:** 140 (5.50) **c1:** 241 (9.50) **c2:** 241 (9.50) D: 184 (7.24) 191 (7.54) E: 156 (6.15) **sp:** 340 (13.39) **T:** 130 (5.12)

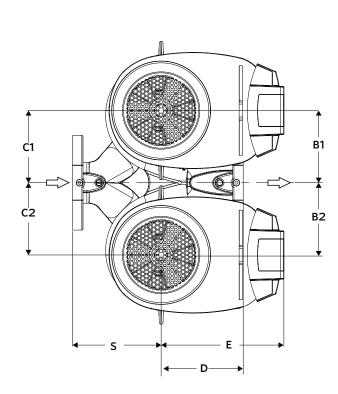
Consult factory for **OUTDOOR** (IP 66/TEFC) dimensions

Weight: 103.0 (227)

Dimensions - mm (inch) Weight - kg (lbs)

- Tolerance of  $\pm 3$  mm ( $\pm 0.125$ ") should be used
- For exact installation, data please write factory for certified dimensions





#### TORONTO

23 BERTRAND AVENUE TORONTO, ONTARIO CANADA M1L 2P3 +1 416 755 2291

#### BUFFALO

93 EAST AVENUE NORTH TONAWANDA, NEW YORK U.S.A. 14120-6594 +1 716 693 8813

## BIRMINGHAM

HEYWOOD WHARF, MUCKLOW HILL HALESOWEN, WEST MIDLANDS UNITED KINGDOM B62 8DJ +44 (0) 8444 145 145

### MANCHESTER

WOLVERTON STREET MANCHESTER UNITED KINGDOM M11 2ET +44 (0) 8444 145 145

## BANGALORE

#59, FIRST FLOOR, 3RD MAIN MARGOSA ROAD, MALLESWARAM BANGALORE, INDIA 560 003 +91 (0) 80 4906 3555

#### SHANGHAI

UNIT 903, 888 NORTH SICHUAN RD. HONGKOU DISTRICT, SHANGHAI CHINA 200085 +86 (0) 21 5237 0909

## SÃO PAULO

RUA JOSÉ SEMIÃO RODRIGUES AGOSTINHO, 1370 GALPÃO 6 EMBU DAS ARTES SAO PAULO, BRAZIL +55 11 4781 5500

ARMSTRONG FLUID TECHNOLOGY ESTABLISHED 1934

ARMSTRONGFLUIDTECHNOLOGY.COM

