

DESIGN ENVELOPE 4322 TANGO

40-125 (1.5×1.5×5) | 4012-001.1 | SUBMITTAL

File No: 102.5061IEC Date: FEBRUARY 14, 2019 Supersedes: NEW Date: NEW

Job:	Re	presentative:	
	Or	der No:	Date:
Engineer: Sub Contractor: App		bmitted by:	
		pproved by:	
PUMP DESIGN DATA		DEPM MOTOR AND C	ONTROL DATA
No. of pumps:	Tag:	: kW:	1.1
Total system design flow:		•	3300
Head: m (ft)			TEFC
Flow per pump head:			
Parallel flow:		•	3
Liquid:		Efficiency	IE5
Temperature: °C (°F)	-	: Orientation:	
Suction: 40 mm (1.5")		Protocol (standard):	
	Discharge. 40 mm (11)		□ BACnet™ TCP/IP
MEI ≥ 0.70		Control and accura	☐ Modbus RTU
MATERIALS OF CONSTRU	ICTION	Control enclosure:	☐ Outdoor - IP 55
□ pn 16		Fused disconnect switch:	
CONSTRUCTION: LPDESF		•	Integrated filter designed to mee
E-coated ductile iron A536	Gr 65-45-12, stainless fitte	•	EN61800-3
□ PN 25		Harmonic suppression:	Equivalent: 5% Ac line reactor
CONSTRUCTION: HPDESF E-coated ductile iron A536 Gr 120-90-2, stainless fitted		ed :	- Supporting IEEE 519-1992 requirements**
MAXIMUM PUMP OPERATING CONDITIONS		Cooling:	Fan-cooled, surface cooling
□ pn 16		Ambient temperature:	-10°C to +45°C up to 1000 meters
16 bar at 49°C (232 psig at 12	O°F)		above sea level (+14°F to +113°F,
7 bar at 150°C (100 psig at 300°F)		Analogues	3300 ft)
PN 25 25 bar at 65°c (362 psig at 149°F)		: Analog I/o:	Two inputs, one output. Output can be configured for voltage
21 bar at 150°C (304 psig at 300°F)		:	or current
MECHANICAL SEAL DESIGN DATA		Digital ı/o:	Two inputs, two outputs. Output can be configured as inputs
See file no. 43.50 for standard r		: Relay outputs:	Two programmable
indicated below		Communication port:	· -
Armstrong seal reference num	her		
☐ c1 (a) ☐ Others:		puter simulation of the system	ctrical details, Armstrong will run a com- wide harmonics. If system harmonic levels Iso recommend additional harmonic mitiga-

The Design Envelope model selected will provide flow reading on the controls local keypad & digitally for the ${\tt BMS}.$ The model

readout will be factory tested to ensure ±5% accuracy.

tion and the costs for such mitigation. FLOW READOUT ACCURACY

2

OPTIONS

SENSORLESS BUNDLE (STANDARD)



Operation of pump without a remote sensor. Includes:

- Sensorless control
- Flow readout
- Constant flow
- Constant pressure

Minimum system pressure to be maintained m (ft)

* If minimum maintained system pressure is not known: Default to 40% of design head

PARALLEL SENSORLESS (STANDARD)



Operation of multiple pumps without a remote sensor

Minimum system pressure to be maintained m (ft)

* If minimum maintained system pressure is not known: Default to 40% of design head

☐ ENERGY PERFORMANCE BUNDLE



Provides energy savings on oversized systems by adjusting pump parameters to on-site conditions. Includes:

- Auto-flow balancing Automatically determines control curve between design flow at on-site system head, and minimum (zero-head) flow for energy savings
- Maximum flow control Limits flow rate to pre-set maximum for potential energy savings

Maximum flow rate L/s (gpm)

□ PROTECTION BUNDLE



Protects other flow sensitive equipment by setting limits of pump operation. Includes:

- Minimum flow control Attempts to maintain flow rate to pre-set minimum to protect equipment in system
- Bypass valve control Actuates a bypass valve to protect flow sensitive equipment if pre-set minimum flow rate is reached

Maximum flow rate L/s (gpm)

ZONE OPTIMIZATION BUNDLE



Controls pumps to ensure multiple zones are satisfied for heating or cooling

 2 sensor control - Controls pumps in a
 2-zone application to ensure both zones are always satisfied for heating or cooling

□ DUAL SEASON SETUP



Pre-sets heating and cooling parameters for pumps in 2-pipe systems

Cooling

•	
Duty point	L/s (gpm)
at	m (ft)
Minimum system pre	essure to be maintained m (ft)
Heating	
Duty point	L/s (gpm)
at	m (ft)
Minimum system pre	essure to be maintained

OPTIONAL SERVICES

ON-SITE PUMP COMMISSIONING



PUMP MANAGER



Online service for sustained pump performance and enhanced reliability.

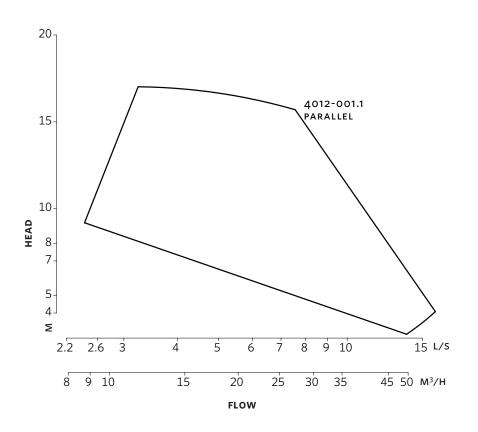
Available in 3 or 5 year terms

- * Requires an internet connection to be provided by building
- * Includes an extended warranty for parts and labour (wearable parts excluded)

^{*}Only available if sensorless bundle is enabled

^{*}Only available if sensorless bundle is enabled

3



Performance curves are for reference only.

Confirm current performance data with Armstrong ADEPT Quote or ADEPT Select selection software.

DIMENSION DATA

INDOOR (IP 55/TEFC)

Size: 40-125

KW: 1.1

RPM: 3300

Frame: 90S

AB: 545 (21.47)

B1: 149 (5.86)

B2: 149 (5.86)

C1: 279 (11.00)

C2: 279 (11.00)

D: 176 (6.92)

E: 205 (8.08)

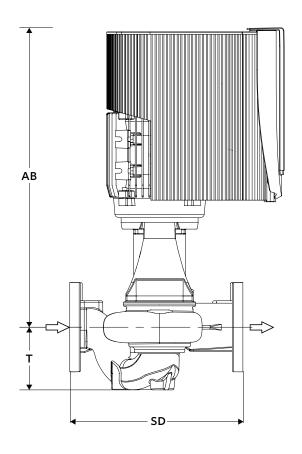
s: 104 (4.10) **sp:** 280 (11.02)

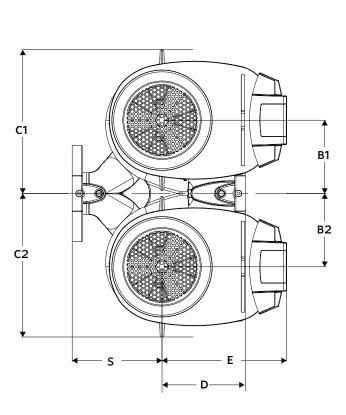
T: 102 (4.00) **Weight:** 58.1 (128)

Consult factory for **OUTDOOR** (IP 66/TEFC) dimensions

Dimensions - mm (inch) Weight - kg (lbs)

- Tolerance of ± 3 mm (± 0.125 ") should be used
- For exact installation, data please write factory for certified dimensions





TORONTO

23 BERTRAND AVENUE TORONTO, ONTARIO CANADA M1L 2P3 +1 416 755 2291

BUFFALO

93 EAST AVENUE NORTH TONAWANDA, NEW YORK U.S.A. 14120-6594 +1 716 693 8813

BIRMINGHAM

HEYWOOD WHARF, MUCKLOW HILL HALESOWEN, WEST MIDLANDS UNITED KINGDOM B62 8DJ +44 (0) 8444 145 145

MANCHESTER

WOLVERTON STREET MANCHESTER UNITED KINGDOM M11 2ET +44 (0) 8444 145 145

BANGALORE

#59, FIRST FLOOR, 3RD MAIN MARGOSA ROAD, MALLESWARAM BANGALORE, INDIA 560 003 +91 (0) 80 4906 3555

SHANGHAI

UNIT 903, 888 NORTH SICHUAN RD. HONGKOU DISTRICT, SHANGHAI CHINA 200085 +86 (0) 21 5237 0909

SÃO PAULO

RUA JOSÉ SEMIÃO RODRIGUES AGOSTINHO, 1370 GALPÃO 6 EMBU DAS ARTES SAO PAULO, BRAZIL +55 11 4785 1330

ARMSTRONG FLUID TECHNOLOGY ESTABLISHED 1934

ARMSTRONGFLUIDTECHNOLOGY.COM

