

DESIGN ENVELOPE 4322 TANGO 80-125 (3×3×5) 8012-004.0 **SUBMITTAL**

File No: 102.50311EC Date: APRIL 18, 2018 Supersedes: 102.50311EC Date: FEBRUARY 13, 2018

Job:	_ Representative:	
	_ Order No:	_Date:
Engineer:	_ Submitted by:	_Date:
Contractor:	Approved by:	_Date:

PUMP DESIGN DATA

No. of pumps:	Tag:
Total system design flow:	L/s (USgpm)
Head: m (ft)	Capacity split%
Flow per pump head:	L/s (USgpm)
Parallel flow:	L/s (USgpm)
Liquid:	Viscosity:
Temperature: °C (°F)	Specific gravity:
Suction: 80 mm (3")	Discharge: 80 mm (3")

 $\text{MEI} \geq 0.70$

MATERIALS OF CONSTRUCTION

🗆 pn 16

CONSTRUCTION: LPDESF E-coated ductile iron A536 Gr 65-45-12, stainless fitted PN 25

CONSTRUCTION: HPDESF

E-coated ductile iron A536 Gr 120-90-2, stainless fitted

MAXIMUM PUMP OPERATING CONDITIONS

PN 16

 16 bar at 49°C (232 psig at 120°F)
 7 bar at 150°C (100 psig at 300°F)
 PN 25

25 bar at 65°C (362 psig at 149°F) 21 bar at 150°C (304 psig at 300°F)

MECHANICAL SEAL DESIGN DATA

See file no. 43.50 for standard mechanical seal details as indicated below

Armstrong seal reference number

□ c1 (a) □ Others: _

FLOW READOUT ACCURACY

The Design Envelope model selected will provide flow reading on the controls local keypad & digitally for the BMS. The model readout will be factory tested to ensure $\pm 5\%$ accuracy.

IECM MOTOR AND CONTROL DATA

kW: 4.0 **RPM:** 3000 Motor enclosure: TEFC Volts: Phase: 3 Efficiency: IE5 Orientation: Standard Protocol (standard): □ BACnet[™] MS/TP □ BACnet[™] TCP/IP □ Modbus rtu Control enclosure:
Indoor – IP 55 □ Outdoor - IP 66 Fused disconnect switch: Consult factory EMI/RFI control: Integrated filter designed to meet en61800-3 Harmonic suppression: Equivalent: 5% AC line reactor - Supporting IEEE 519-1992 requirements** **Cooling:** Fan-cooled, surface cooling **Ambient temperature:** -10°c to +45°c up to 1000 meters above sea level (+14°F to +113°F, 3300 ft) Analog I/O: Two inputs, one output. Output can be configured for voltage or current Digital I/O: Two inputs, two outputs. Outputs can be configured as inputs Relay outputs: Two programmable

Communication port: 1-RS485

** If supplied with the system electrical details, Armstrong will run a computer simulation of the system wide harmonics. If system harmonic levels are exceeded Armstrong can also recommend additional harmonic mitigation and the costs for such mitigation.

2

OPTIONS

SENSORLESS BUNDLE (STANDARD)



Operation of pump without a remote sensor. Includes:

- Sensorless control
- Flow readout
- Constant flow
- Constant pressure

Minimum system pressure to be maintained

m (ft)

* If minimum maintained system pressure is not known: Default to 40% of design head

PARALLEL SENSORLESS (STANDARD)



Operation of multiple pumps without a remote sensor

Minimum system pressure to be maintained m (ft)

* If minimum maintained system pressure is not known: Default to 40% of design head

ENERGY PERFORMANCE BUNDLE



Provides energy savings on oversized systems by adjusting pump parameters to on-site conditions. Includes:

- Auto-flow balancing Automatically determines control curve between design flow at on-site system head, and minimum (zero-head) flow for energy savings
- Maximum flow control Limits flow rate to pre-set maximum for potential energy savings

Maximum flow rate L/s (gpm)

*Only available if sensorless bundle is enabled

PROTECTION BUNDLE



Protects other flow sensitive equipment by setting limits of pump operation. Includes:

- Minimum flow control Attempts to maintain flow rate to pre-set minimum to protect equipment in system
- Bypass valve control Actuates a bypass valve to protect flow sensitive equipment if pre-set minimum flow rate is reached

L/s (gpm)

Maximum flow rate

*Only available if sensorless bundle is enabled

ZONE OPTIMIZATION BUNDLE



Controls pumps to ensure multiple zones are satisfied for heating or cooling

• 2 sensor control - Controls pumps in a 2-zone application to ensure both zones are always satisfied for heating or cooling

DUAL SEASON SETUP



Pre-sets heating and cooling parameters for pumps in 2-pipe systems

Cooling Duty point L/s (gpm)

m (ft) at

Minimum system pressure to be maintained m (ft)

Heating

Duty point L/s (gpm) m (ft) at

Minimum system pressure to be maintained m (ft)

OPTIONAL SERVICES

ON-SITE PUMP COMMISSIONING



PUMP MANAGER



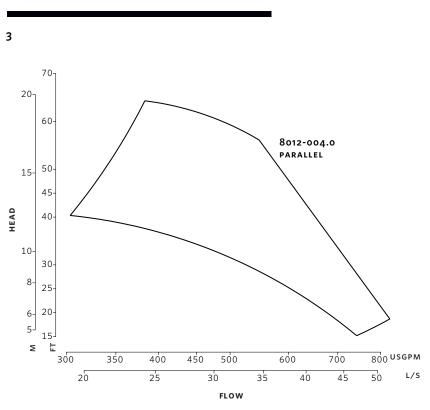
Online service for sustained pump performance and enhanced reliability.

Available in 3 or 5 year terms

- * Requires an internet connection to be provided by building
- * Includes an extended warranty for parts and labour (wearable parts excluded)







INDOOR (IP 55/TEFC)		
Size:	80-125	
kW:	4.0	
RPM:	3000	
AB:	532 (20.98)	
B1:	152 (6.00)	
B2:	152 (6.00)	
C1:	255 (10.05)	
C2:	255 (10.05)	
D:	187 (7.35)	
E:	191 (7.54)	
s:	173 (6.82)	
SD:	360 (14.17)	
т:	130 (5.13)	
Weight:	78.0 (172)	

DIMENSION DATA

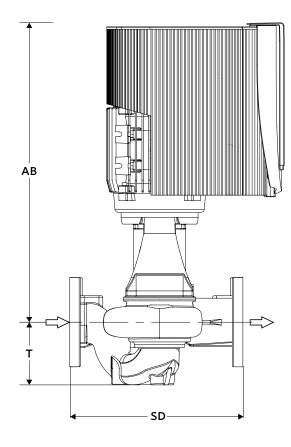
Consult factory for **OUTDOOR** (IP 66/TEFC) dimensions

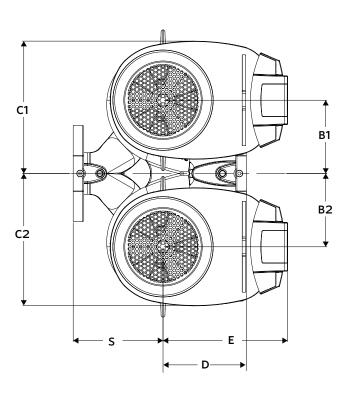
Dimensions – mm (inch) Weight – kg (lbs)

:

• Tolerance of ±3 mm (±0.125") should be used

• For exact installation, data please write factory for certified dimensions





Performance curves are for reference only. Confirm current performance data with Armstrong Ace Online selection software.

SUBMITTAL 8012-004.0 Design Envelope 4322 Tango

TORONTO

23 BERTRAND AVENUE TORONTO, ONTARIO CANADA M1L 2P3 +1 416 755 2291

BUFFALO

93 EAST AVENUE NORTH TONAWANDA, NEW YORK U.S.A. 14120-6594 +1 716 693 8813

BIRMINGHAM

HEYWOOD WHARF, MUCKLOW HILL HALESOWEN, WEST MIDLANDS UNITED KINGDOM B62 8DJ +44 (0) 8444 145 145

MANCHESTER

WOLVERTON STREET MANCHESTER UNITED KINGDOM M11 2ET +44 (0) 8444 145 145

BANGALORE

#59, FIRST FLOOR, 3RD MAIN MARGOSA ROAD, MALLESWARAM BANGALORE, INDIA 560 003 +91 (0) 80 4906 3555

SHANGHAI

unit 903, 888 north sichuan rd. hongkou district, shanghai china 200085 +86 (0) 21 5237 0909

SÃO PAULO

RUA JOSÉ SEMIÃO RODRIGUES AGOSTINHO, 1370 GALPÃO 6 EMBU DAS ARTES SAO PAULO, BRAZIL +55 11 4781 5500

ARMSTRONG FLUID TECHNOLOGY ESTABLISHED 1934

ARMSTRONGFLUIDTECHNOLOGY.COM

ENERGY SENSE