

DESIGN ENVELOPE 4322 TANGO

50-125 (2×2×5) | 5012-003.0 | SUBMITTAL

File No: 102.5007IEC

Date: APRIL 18, 2018

Supersedes: 102.5007IEC

Date: FEBRUARY 13, 2018

Job:	Repres	entative:	
	Order I	No:	Date:
Engineer:	Submit	ted by:	Date:
Contractor: Appro		ved by:	Date:
PUMP DESIGN DATA		iECM MOTOR AND CO	ONTROL DATA
No. of pumps: Tag	j:	kW:	3.0
Total system design flow:		•	3600
Head: m (ft) Ca		: Motor enclosure:	TEFC
Flow per pump head:		Volts:	
Parallel flow:		Phase:	3
Liquid: Vis		Efficiency:	_
Temperature: °C (°F) Spe	•	Orientation:	
	scharge: 50 mm (2")	Protocol (standard):	
Suction. Johnn (2)	charge. Jo min (2)	:	□ BACnet [™] TCP/IP
MEI ≥ 0.70		Control enclosure:	☐ Modbus RTU
MATERIALS OF CONSTRUCTION		: Control enclosure:	□ Outdoor - IP 55
□ pn 16		: Fused disconnect switch:	
CONSTRUCTION: LPDESF		•	Integrated filter designed to mee
E-coated ductile iron A536 Gr	65-45-12, stainless fitted		EN61800-3
□ PN 25 CONSTRUCTION: HPDESF E-coated ductile iron A536 Gr120-90-2, stainless fitted		Harmonic suppression:	Equivalent: 5% Ac line reactor - Supporting IEEE 519-1992 requirements**
MAXIMUM PUMP OPERATING CONDITIONS		Cooling:	Fan-cooled, surface cooling
□ PN 16 16 bar at 49°C (232 psig at 120°F; 7 bar at 150°C (100 psig at 300°F))	Ambient temperature:	-10°C to +45°C up to 1000 meters above sea level (+14°F to +113°F, 3300 ft)
PN 25 25 bar at 65°C (362 psig at 149°F 21 bar at 150°C (304 psig at 300°)	Analog ı/o:	Two inputs, one output. Output can be configured for voltage or current
3 3 11 3 3		: Digital ı/o:	Two inputs, two outputs. Output
MECHANICAL SEAL DESIGN	DATA	:	can be configured as inputs
See file no. 43.50 for standard mechanical seal details as		•	Two programmable
indicated below		Communication port:	1-RS485
Armstrong seal reference number		** If a popular divide the access.	strical details Armetros
□ c1 (a) □ Others:		puter simulation of the system	ctrical details, Armstrong will run a com- wide harmonics. If system harmonic levels lso recommend additional harmonic mitiga- gation.

FLOW READOUT ACCURACY

The Design Envelope model selected will provide flow reading on the controls local keypad & digitally for the BMs. The model readout will be factory tested to ensure $\pm 5\%$ accuracy.

2

OPTIONS

SENSORLESS BUNDLE (STANDARD)



Operation of pump without a remote sensor. Includes:

- Sensorless control
- Flow readout
- Constant flow
- Constant pressure

 $\label{eq:minimum} \mbox{Minimum system pressure to be maintained} \\ \mbox{m (ft)}$

* If minimum maintained system pressure is not known: Default to 40% of design head

PARALLEL SENSORLESS (STANDARD)



Operation of multiple pumps without a remote sensor

Minimum system pressure to be maintained m (ft)

* If minimum maintained system pressure is not known: Default to 40% of design head

☐ ENERGY PERFORMANCE BUNDLE



Provides energy savings on oversized systems by adjusting pump parameters to on-site conditions. Includes:

- Auto-flow balancing Automatically determines control curve between design flow at on-site system head, and minimum (zero-head) flow for energy savings
- Maximum flow control Limits flow rate to pre-set maximum for potential energy savings

Maximum flow rate L/s (gpm)

□ PROTECTION BUNDLE



Protects other flow sensitive equipment by setting limits of pump operation. Includes:

- Minimum flow control Attempts to maintain flow rate to pre-set minimum to protect equipment in system
- Bypass valve control Actuates a bypass valve to protect flow sensitive equipment if pre-set minimum flow rate is reached

Maximum flow rate L/s (gpm)

ZONE OPTIMIZATION BUNDLE



Controls pumps to ensure multiple zones are satisfied for heating or cooling

 2 sensor control - Controls pumps in a
 2-zone application to ensure both zones are always satisfied for heating or cooling

□ DUAL SEASON SETUP



Pre-sets heating and cooling parameters for pumps in 2-pipe systems

Cooling

•	
Duty point	L/s (gpm)
at	m (ft)
Minimum system pr	essure to be maintained _ m (ft) _
Heating	
Duty point	L/s (gpm)
at	m (ft)
Minimum system pr	essure to be maintained m (ft)

OPTIONAL SERVICES

ON-SITE PUMP COMMISSIONING



PUMP MANAGER



Online service for sustained pump performance and enhanced reliability.

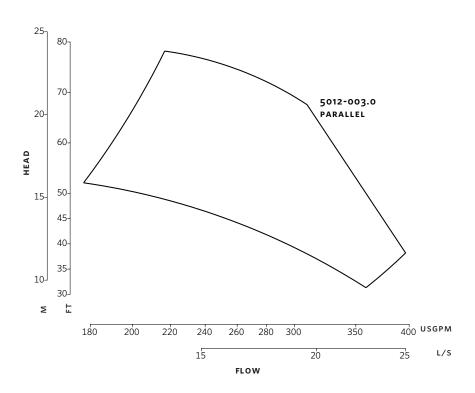
Available in 3 or 5 year terms

- * Requires an internet connection to be provided by building
- * Includes an extended warranty for parts and labour (wearable parts excluded)

^{*}Only available if sensorless bundle is enabled

^{*}Only available if sensorless bundle is enabled

3



Performance curves are for reference only.

Confirm current performance data with Armstrong ACE Online selection software.

DIMENSION DATA

INDOOR (IP 55/TEFC)

 Size:
 50-125

 kW:
 3.0

 RPM:
 3600

 AB:
 528 (20.77)

 B1:
 140 (5.50)

 C1:
 235 (9.26)

 C2:
 236 (9.28)

 D:
 199 (7.83)

 E:
 191 (7.54)

 SD:
 132 (5.19)

 SD:
 331 (13.02)

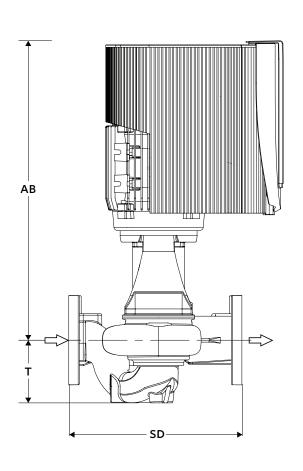
 T:
 108 (4.27)

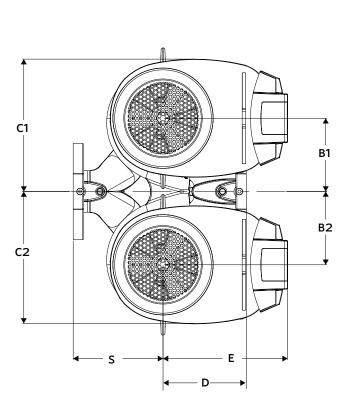
Consult factory for **OUTDOOR** (IP 66/TEFC) dimensions

Weight: 61.7 (136)

Dimensions - mm (inch) Weight - kg (lbs)

- Tolerance of ± 3 mm (± 0.125 ") should be used
- For exact installation, data please write factory for certified dimensions





TORONTO

23 BERTRAND AVENUE TORONTO, ONTARIO CANADA M1L 2P3 +1 416 755 2291

BUFFALO

93 EAST AVENUE NORTH TONAWANDA, NEW YORK U.S.A. 14120-6594 +1 716 693 8813

BIRMINGHAM

HEYWOOD WHARF, MUCKLOW HILL HALESOWEN, WEST MIDLANDS UNITED KINGDOM B62 8DJ +44 (0) 8444 145 145

MANCHESTER

WOLVERTON STREET MANCHESTER UNITED KINGDOM M11 2ET +44 (0) 8444 145 145

BANGALORE

#59, FIRST FLOOR, 3RD MAIN MARGOSA ROAD, MALLESWARAM BANGALORE, INDIA 560 003 +91 (0) 80 4906 3555

SHANGHAI

UNIT 903, 888 NORTH SICHUAN RD. HONGKOU DISTRICT, SHANGHAI CHINA 200085 +86 (0) 21 5237 0909

SÃO PAULO

RUA JOSÉ SEMIÃO RODRIGUES AGOSTINHO, 1370 GALPÃO 6 EMBU DAS ARTES SAO PAULO, BRAZIL +55 11 4781 5500

ARMSTRONG FLUID TECHNOLOGY ESTABLISHED 1934

ARMSTRONGFLUIDTECHNOLOGY.COM

