

DESIGN ENVELOPE 4300 VIL 50-125 (2×2×5) 5012H-001.1 SUBMITTAL

File No: 101.5427IEC Date: NOVEMBER 08, 2021 Supersedes: NEW Date: NEW

Job:	Representative:	
	_ Order No:	_Date:
Engineer:	_ Submitted by:	_Date:
Contractor:	Approved by:	_Date:

PUMP DESIGN DATA

No. of pumps:		Tag:
Capacity:	_L/s (USgpm)	Head:m (ft)
Liquid:		Viscosity:
Temperature:	°C (°F)	Specific gravity:
Suction: 50 mm (2"))	Discharge: 50 mm (2")

MEI ≥ 0.70

MATERIALS OF CONSTRUCTION

PN 16 CONSTRUCTION: LPDESF E-coated ductile iron A536 Gr 65-45-12, stainless fitted PN 25 CONSTRUCTION: HPDESF E-coated ductile iron A536 Gr 120-90-2, stainless fitted

MAXIMUM PUMP OPERATING CONDITIONS

- PN 16
 16 bars at 49°C (232 psig at 120°F)
 7 bars at 150°C (100 psig at 300°F)
- PN 25
 25 bars at 65°C (362 psig at 149°F)
 21 bars at 150°C (304 psig at 300°F)

MECHANICAL SEAL DESIGN DATA

See file no. 43.50 for standard mechanical seal details as indicated below

Armstrong seal reference number

□ c1 (a) □ Others: _____

FLOW READOUT ACCURACY

The Design Envelope model selected will provide flow reading on the controls local keypad & digitally for the BMS. The model readout will be factory tested to ensure $\pm 5\%$ accuracy.

DEPM MOTOR AND CONTROL DATA

kW:	1.1	
RPM:	3000	
Motor enclosure:	TEFC	
Volts / Phase:	: □ 200-240V/1ph □ 380-480V/3ph	
	For 200-240V/3ph or 575V/3ph,	
	see File #:101.5002IEC	
Efficiency:	IE5	
Orientation:	:□L5 (default)□L6	
Protocol (standard):	: □ BACnet™ MS/TP	
	□ BACNET [™] TCP/IP	
	□ Modbus rtu	
Control enclosure:	: 🗆 Indoor – IP 55	
	🗆 Outdoor – IP 66	
Fused disconnect switch:	See File 100.8131	
EMI/RFI control:	Integrated filter designed to meet	
	en61800-3	
Harmonic suppression:	Equivalent: 5% Ac line reactor - Sup-	
	porting IEEE 519-1992 requirements**	
-	Fan-cooled, surface cooling	
Ambient temperature:	: -10° C to $+40^{\circ}$ C up to 1000 meters	
	above sea level (+14°F to +104°F,	
Analaatio	3300 ft)	
Allalog 1/0.	Two inputs, one output. Output can be configured for voltage	
	or current	
Digital 1/0:	Two inputs, two outputs. Outputs	
g.tal i/ of	can be configured as inputs	
Relay outputs:	Two programmable	
Communication port:		

** If supplied with the system electrical details, Armstrong will run a computer simulation of the system wide harmonics. If system harmonic levels are exceeded Armstrong can also recommend additional harmonic mitigation and the costs for such mitigation. Design Envelope 4300 VIL

2

OPTIONS

SENSORLESS BUNDLE (STANDARD)



Operation of pump without a remote sensor. Includes:

- Sensorless control
- Flow readout
- Constant flow
- Constant pressure

Minimum system pressure to be maintained

m (ft)

* If minimum maintained system pressure is not known: Default to 40% of design head

□ PARALLEL SENSORLESS



Operation of multiple pumps without a remote sensor

Minimum system pressure to be maintained m (ft)

 If minimum maintained system pressure is not known: Default to 40% of design head

ENERGY PERFORMANCE BUNDLE



Provides energy savings on oversized systems by adjusting pump parameters to on-site conditions. Includes:

- Auto-flow balancing Automatically determines control curve between design flow at on-site system head, and minimum (zero-head) flow for energy savings
- Maximum flow control Limits flow rate to pre-set maximum for potential energy savings

Maximum flow rate

L/s (gpm)

*Only available if sensorless bundle is enabled *Available in single pump operation only

PROTECTION BUNDLE



Protects other flow sensitive equipment by setting limits of pump operation. Includes: • Minimum flow control - Attempts to

- maintain flow rate to pre-set minimum to protect equipment in system
- Bypass valve control Actuates a bypass valve to protect flow sensitive equipment if pre-set minimum flow rate is reached

Minimum flow rate L/s (gpm)

*Only available if sensorless bundle is enabled

DUAL SEASON SETUP



Pre-sets heating and cooling parameters for pumps in 2-pipe systems

Cooling

Duty point _____ L/s (gpm) at m (ft)

Minimum system pressure to be maintained m (ft)

Heating

Duty point L/s (gpm) at

_____ m (ft) Minimum system pressure to be maintained

m (ft)

*Available in single pump operation only

OPTIONAL SERVICES

ON-SITE PUMP COMMISSIONING



PUMP MANAGER

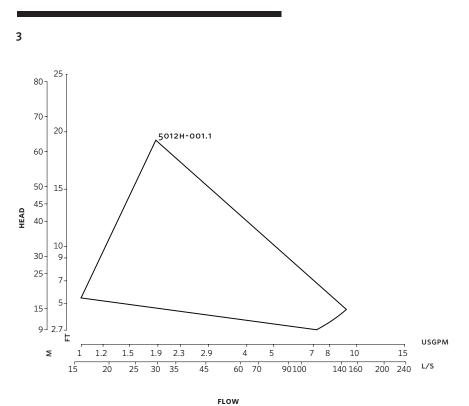


Online service for sustained pump performance and enhanced reliability.

Available in 3 or 5 year terms

* Requires an internet connection to be provided by building

* Includes an extended warranty for parts and labour (wearable parts excluded)



Design Envelope 4300 VIL

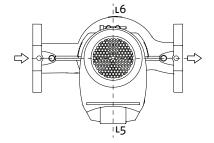
DIMENSION DATA

	INDOOR (IP55/TEFC)	OUTDOOR
Size:	50-125	50-125
kW:	1.1	1.1
RPM:	3000	3000
Frame:	71	71
AB:	426 (16.77)	455 (17.91)
в:	109 (4.30)	109 (4.30)
c:	89 (3.50)	89 (3.50)
CI:	_	70 (2.75)
D:	152 (5.98)	152 (5.98)
E:	152 (5.98)	162 (6.38)
s:	178 (7.01)	178 (7.01)
SD:	331 (13.03)	331 (13.03)
т:	79 (3.12)	79 (3.12)
Weight:	29.5 (65)	29.5 (65)

Dimensions – mm (inch) Weight – kg (lbs)

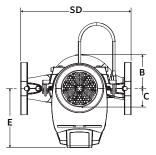
- Tolerance of ±3 mm (±0.125") should be used
- For exact installation, data please write factory for certified dimensions

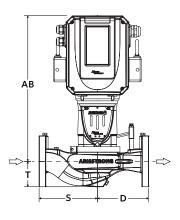
CONTROL ORIENTATIONS



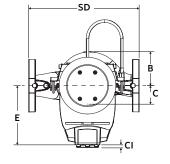
Performance curves are for reference only. Confirm current performance data with Armstrong ADEPT Quote or ADEPT Select selection software.

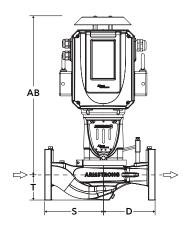
INDOOR





OUTDOOR





SUBMITTAL 5012H-001.1

TORONTO

23 BERTRAND AVENUE TORONTO, ONTARIO CANADA, M1L 2P3 +1 416 755 2291

BUFFALO

93 EAST AVENUE NORTH TONAWANDA, NEW YORK U.S.A., 14120-6594 +1 716 693 8813

DROITWICH SPA

POINTON WAY, STONEBRIDGE CROSS BUSINESS PARK DROITWICH SPA, WORCESTERSHIRE UNITED KINGDOM, WR9 OLW +44 8444 145 145

MANCHESTER

WOLVERTON STREET MANCHESTER UNITED KINGDOM, M11 2ET +44 8444 145 145

BANGALORE

#59, FIRST FLOOR, 3RD MAIN MARGOSA ROAD, MALLESWARAM BANGALORE, INDIA, 560 003 +91 80 4906 3555

SHANGHAI

unit 903, 888 north sichuan rd. hongkou district, shanghai china, 200085 +86 21 5237 0909

SÃO PAULO

rua josé semião rodrigues agostinho, 1370 galpão 6 embu das artes sao paulo, brazil +55 11 4785 1330

LYON

93 RUE DE LA VILLETTE LYON, 69003 FRANCE +33 4 26 83 78 74

DUBAI

JAFZA VIEW 19, OFFICE 402 P.O.BOX 18226 JAFZA, DUBAI - UNITED ARAB EMIRATES +971 4 887 6775

MANNHEIM

DYNAMOSTRASSE 13 68165 mannheim germany +49 621 3999 9858

JIMBOLIA

STR CALEA MOTILOR NR. 2C JIMBOLIA 305400, JUD.TIMIS ROMANIA +40 256 360 030

ARMSTRONG FLUID TECHNOLOGY ESTABLISHED 1934

ARMSTRONGFLUIDTECHNOLOGY.COM