

DESIGN ENVELOPE 4300 VIL

40-125 (1.5×1.5×5) | 4012-001.1 | SUBMITTAL

File No: 101.5411IEC

Date: FEBRUARY 14, 2019

Supersedes: NEW

Date: NEW

Job:		Representative:	
	Order N	No:	Date:
Engineer: Su Contractor: A		ted by:	Date:
		ed by:	Date:
PUMP DESIGN DATA		DEPM MOTOR AND CO	ONTROL DATA
No. of pumps: Tag:		kW:	1.1
Capacity:L/s (USgpm) Head:		•	3000
Liquid: Viscosity:		: Motor enclosure:	-
Temperature: °C (°F) Specific gravit		Volts:	
Suction: 40 mm (1.5") Discharge: 40		Phase:	3
	/	Efficiency:	IE5
MEI ≥ 0.70		Orientation:	□ L5 (default) □ L6
		Protocol (standard):	☐ BACnet™ MS/TP
			☐ BACnet™ TCP/IP
MATERIALS OF CONSTRUCTION			☐ Modbus RTU
□ PN 16		Control enclosure:	
CONSTRUCTION: LPDESF	des Coed		Outdoor - IP 66
E-coated ductile iron A536 Gr 65-45-12, stair	niess titted	Fused disconnect switch:	
CONSTRUCTION: HPDESF		EMI/RFI CONTROI:	Integrated filter designed to meet EN61800-3
E-coated ductile iron A536 Gr 120-90-2, stainless fitted		Harmonic suppression	Equivalent: 5% Ac line reac-
		Tidi mome suppression	tor - Supporting IEEE 519-1992
MAXIMUM PUMP OPERATING CONDITION	NS		requirements**
□ PN 16	7113	Cooling:	Fan-cooled, surface cooling
16 bar at 49°C (232 psig at 120°F)		Ambient temperature:	-10°C to +45°C up to 1000 meters
7 bar at 150°C (100 psig at 300°F)		•	above sea level (+14°F to +113°F,
□ PN 25			3300 ft)
25 bar at 65°c (362 psig at 149°F)		: Analog I/o:	Two inputs, one output. Output can be configured for voltage
21 bar at 150°C (304 psig at 300°F)			or current
		Digital 1/0:	Two inputs, two outputs. Out-
MECHANICAL SEAL DESIGN DATA		2.9.001//01	puts can be configured as inputs
See file no. 43.50 for standard mechanical seal details as		: Relay outputs:	Two programmable
indicated below		Communication port:	1-RS485
Armstrong seal reference number			
☐ c1 (a) ☐ Others:		** If supplied with the system elect	rical details, Armstrong will run a computer

FLOW READOUT ACCURACY

The Design Envelope model selected will provide flow reading on the controls local keypad & digitally for the BMs. The model readout will be factory tested to ensure $\pm 5\%$ accuracy.

** If supplied with the system electrical details, Armstrong will run a computer simulation of the system wide harmonics. If system harmonic levels are exceeded Armstrong can also recommend additional harmonic mitigation and the costs for such mitigation. 2

OPTIONS

SENSORLESS BUNDLE (STANDARD)



Operation of pump without a remote sensor. Includes:

- Sensorless control
- Flow readout
- Constant flow
- Constant pressure

Minimum system pressure to be maintained m (ft)

* If minimum maintained system pressure is not known: Default to 40% of design head

☐ PARALLEL SENSORLESS



Operation of multiple pumps without a remote sensor

Minimum system pressure to be maintained m (ft)

* If minimum maintained system pressure is not known: Default to 40% of design head

☐ ENERGY PERFORMANCE BUNDLE



Provides energy savings on oversized systems by adjusting pump parameters to on-site conditions. Includes:

- Auto-flow balancing Automatically determines control curve between design flow at on-site system head, and minimum (zero-head) flow for energy savings
- Maximum flow control Limits flow rate to pre-set maximum for potential energy savings

Maximum flow rate L/s (gpm)

□ PROTECTION BUNDLE



Protects other flow sensitive equipment by setting limits of pump operation. Includes:

- Minimum flow control Attempts to maintain flow rate to pre-set minimum to protect equipment in system
- Bypass valve control Actuates a bypass valve to protect flow sensitive equipment if pre-set minimum flow rate is reached

Minimum flow rate L/s (gpm)

ZONE OPTIMIZATION BUNDLE



Controls pumps to ensure multiple zones are satisfied for heating or cooling

 2 sensor control – Controls pumps in a
 2-zone application to ensure both zones are always satisfied for heating or cooling

☐ DUAL SEASON SETUP



Pre-sets heating and cooling parameters for pumps in 2-pipe systems

Cooling

Duty point	L/s (gpm)
at	m (ft)
Minimum system pressi m	ure to be maintained (ft)
Heating	
Duty point	L/s (gpm)
at	m (ft)
Minimum system pressi	ure to be maintained

OPTIONAL SERVICES

ON-SITE PUMP COMMISSIONING



PUMP MANAGER



Online service for sustained pump performance and enhanced reliability.

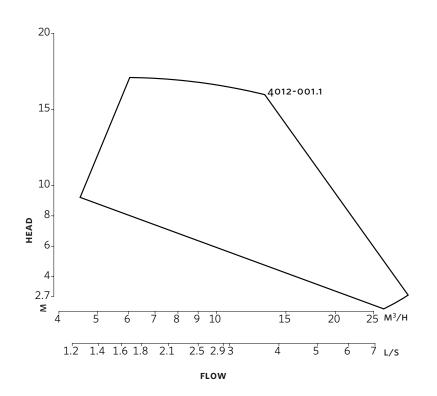
Available in 3 or 5 year terms

- * Requires an internet connection to be provided by building
- * Includes an extended warranty for parts and labour (wearable parts excluded)

^{*}Only available if sensorless bundle is enabled

^{*}Only available if sensorless bundle is enabled

3



Performance curves are for reference only.

Confirm current performance data with Armstrong ADEPT Quote or ADEPT Select selection software.

DIMENSION DATA

INDOOR (IP 55/TEFC)

Size: 40-125 kW: 1.1 RPM: 3000 Frame: 90S

ame: 90S

AB: 531 (20.91)

B: 99 (3.91)

C: 89 (3.50)

D: 140 (5.53)

E: 208 (8.18)

s: 159 (6.27) sp: 300 (11.81) r: 91 (3.59)

Weight: 35.8 (79)

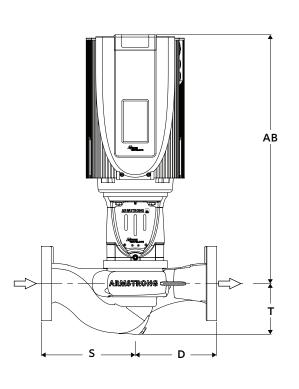
Consult factory for **OUTDOOR** (IP 66/TEFC) dimensions

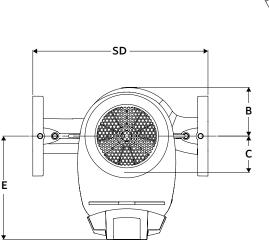
Dimensions - mm (inch) Weight - kg (lbs)

- Tolerance of ± 3 mm (± 0.125 ") should be used
- For exact installation, data please write factory for certified dimensions

CONTROL ORIENTATIONS

¦L6





TORONTO

23 BERTRAND AVENUE TORONTO, ONTARIO CANADA M1L 2P3 +1 416 755 2291

BUFFALO

93 EAST AVENUE NORTH TONAWANDA, NEW YORK U.S.A. 14120-6594 +1 716 693 8813

BIRMINGHAM

HEYWOOD WHARF, MUCKLOW HILL HALESOWEN, WEST MIDLANDS UNITED KINGDOM B62 8DJ +44 (0) 8444 145 145

MANCHESTER

WOLVERTON STREET MANCHESTER UNITED KINGDOM M11 2ET +44 (0) 8444 145 145

BANGALORE

#59, FIRST FLOOR, 3RD MAIN MARGOSA ROAD, MALLESWARAM BANGALORE, INDIA 560 003 +91 (0) 80 4906 3555

SHANGHAI

UNIT 903, 888 NORTH SICHUAN RD. HONGKOU DISTRICT, SHANGHAI CHINA 200085 +86 (0) 21 5237 0909

SÃO PAULO

RUA JOSÉ SEMIÃO RODRIGUES AGOSTINHO, 1370 GALPÃO 6 EMBU DAS ARTES SAO PAULO, BRAZIL +55 11 4785 1330

ARMSTRONG FLUID TECHNOLOGY ESTABLISHED 1934

ARMSTRONGFLUIDTECHNOLOGY.COM

