

DESIGN ENVELOPE DEPM IVS 4300 VIL

100-150C (4×4×6C) | 1015C-022.0 | SUBMITTAL

File No: 100.5167IEC

Date: SEPTEMBER 20, 2022

Supersedes: NEW

Date: NEW

Job:	Repres	entative:		
	Order N	No:	Date:	
Engineer:	Submit	ted by:	Date:	
Contractor: Appro		ed by:	Date:	
PUMP DESIGN DATA		DEPMH MOTOR ANI	D CONTROLS DATA	
No. of pumps: 1	Гаg:	kW:	22	
Capacity:L/s (USgpm) H	_	Motor enclosure:		
Liquid: \		Volts:		
		Phase:		
Temperature:°C (°F) S		Efficiency:	IE5	
Suction: 100 mm (4")	Discharge: 100 mm (4")		□ L1 (default) □ L2 □ L3 □ L4	
MEI ≥ 0.70		Protocol (standard):	□ BACNet TM MS/TP □ BACNet TM TCP/IP □ Modbus RTU	
MATERIALS OF CONSTRUCTION	ON	Control enclosure:	☐ Indoor - IP 55 ☐ Outdoor - IP 66	
□ PN 16	•		\square Option for Indoor units	
CONSTRUCTION: SF		Fused disconnect switch:		
E-coated cast iron, 316 stainless st	eel fitted	EMI/RFI control:	Integrated filter designed to meet	
\square Upgrade impeller to duplex stai	nless steel fitted (DF)		EN61800-3	
□ PN 25		: Harmonic suppression:	Dual DC-link reactors (Equivalent: 5% AC line reactor) Supporting IEEE 519-1992	
CONSTRUCTION: DSF			requirements**	
E-coated ductile iron, 316 stainless	steel fitted	Cooling:	Fan-cooled through back channel	
\square Upgrade impeller to duplex stainless steel fitted (DDF)		Ambient temperature:	-10°C to +45°C up to 1000 meters above	
			sea level (+14°F to +113°F, 3300 ft)	
MAXIMUM PUMP OPERATING	CONDITIONS		Two current or voltage inputs,	
□ PN 16			one speed output Two inputs, two outputs	
16 bar at 49°C (232 psig at 120°F		•	Two programmable	
7 bar at 150°C (100 psig at 300°F	=)	•	Two programmable	
□ PN 25		Communication port:	1-RS485	
25 bar at 65°C (362 psig at 149°F		•		
21 bar at 150°C (304 psig at 300°	°F)	* * If supplied with the system e	lectrical details, Armstrong will run a computer	
			e harmonics. If system harmonic levels are	
MECHANICAL SEAL DESIGN DATA		exceeded Armstrong can also recommend additional harmonic mitigation and the costs for such mitigation.		
See file no. 43.50 for standard mech indicated below	anical seal details as	and the costs for such fillings	audi.	
Armstrong seal reference number		FLOW READOUT ACC	URACY	
□ c1 (a) □ Others:		The Design Fovelone mo	del selected will provide flow reading	
		•	pad & digitally for the вмs and Pump	

Manager. The model readout will be factory tested to ensure

±5% accuracy.

2

OPTIONS

SENSORLESS BUNDLE (STANDARD)



Operation of pump without a remote sensor. Includes:

- Sensorless control
- Flow readout
- Constant flow
- Constant pressure

Minimum system pressure to be maintained m (ft)

* If minimum maintained system pressure is not known: Default to 40% of design head

□ PARALLEL SENSORLESS



Operation of multiple pumps without a remote sensor

Minimum system pressure to be maintained m (ft)

* If minimum maintained system pressure is not known: Default to 40% of design head

☐ ENERGY PERFORMANCE BUNDLE



Provides energy savings on oversized systems by adjusting pump parameters to on-site conditions. Includes:

- Auto-flow balancing Automatically determines control curve between design flow at on-site system head, and minimum (zerohead) flow for energy savings
- Maximum flow control Limits flow rate to pre-set maximum for potential energy savings

Maximum flow rate L/s (gpm)

□ PROTECTION BUNDLE



Protects other flow sensitive equipment by setting limits of pump operation. Includes:

- Minimum flow control Attempts to maintain flow rate to pre-set minimum to protect equipment in system
- Bypass valve control Actuates a bypass valve to protect flow sensitive equipment if pre-set minimum flow rate is reached

Minimum flow rate L/s (gpm)

□ ZONE OPTIMIZATION BUNDLE



Controls pumps to ensure multiple zones are satisfied for heating or cooling

 2 sensor control - Controls pumps in a 2-zone application to ensure both zones are always satisfied for heating or cooling

\square DUAL SEASON SETUP



Pre-sets heating and cooling parameters for pumps in 2-pipe systems

Cooling

Duty point	L/s (gpm) at	m (ft)
Minimum syster	m pressure to be mainta	ained
	_ m (ft)	
Heating		
Duty point	L/s (gpm) at	m (ft)
Minimum syster	m pressure to be mainta	ained

m (ft)

OPTIONAL SERVICES

ON-SITE PUMP COMMISSIONING



Where purchased and applicable, onsite commissioning by an Armstrong representative will include setting up communication with the Pump (not wiring to BAS), adjusting parameters to match on-site conditions, register the pumps for enhanced warranty and connect the pumps to the router as part of the activation of Pump Manager.

PUMP MANAGER



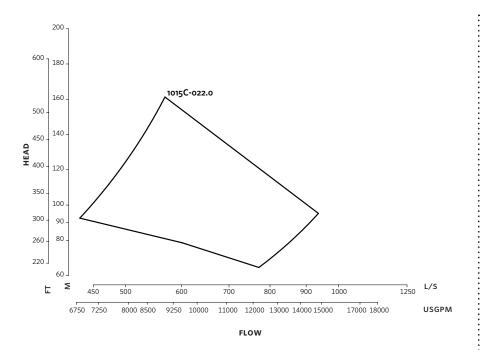
As a Performance Management Service, Pump Manager is an online automated fault detection and diagnostic service for sustained performance and enhanced reliability. It includes advanced trending, alerts of variance in performance and automated reports.

Available in yearly increments. Includes an option for a price discount on the Extended Warranty Service.

^{*}Only available if sensorless bundle is enabled

^{*}Only available if sensorless bundle is enabled

^{*}The Service requires an active internet connection.



DIMENSION DATA

	INDOOR (IP55/TEFC)	OUTDOOR (IP66/TEFC)
Size:	100-150C	100-150C
κW:	22.0	22.0
AB:	1130 (44.49)	1220 (48.03)
D:	251 (9.88)	251 (9.88)
E:	453 (17.83)	453 (17.83)
F:	735 (28.94)	735 (28.94)
P:	267 (10.51)	267 (10.51)
s:	282 (11.12)	282 (11.12)
SD:	533 (21.00)	533 (21.00)
T:	181 (7.13)	181 (7.13)
XY:	1143 (45.00)	1245 (49.02)
Weight:	191.5 (422)	194.5 (429)

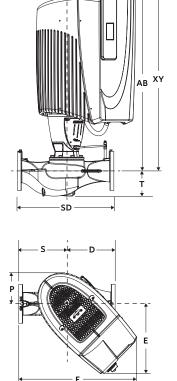
Dimensions - mm (inch) Weight - kg (lbs)

- Tolerance of ± 3 mm (± 0.125 ") should be used
- For exact installation, data please write factory for certified dimensions

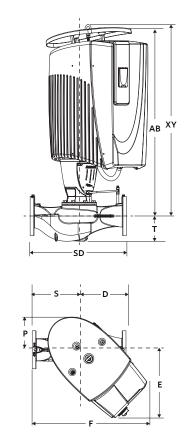
Performance curves are for reference only.

Confirm current performance data with Armstrong ADEPT Quote or ADEPT Select selection software.

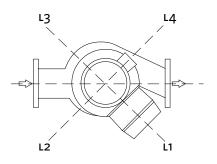
INDOOR



OUTDOOR



CONTROL ORIENTATIONS



TORONTO

23 BERTRAND AVENUE, TORONTO, ONTARIO, CANADA, M1L 2P3 +1 416 755 2291

BUFFALO

93 EAST AVENUE, NORTH TONAWANDA, NEW YORK, U.S.A., 14120-6594 +1 716 693 8813

DROITWICH SPA

POINTON WAY, STONEBRIDGE CROSS BUSINESS PARK, DROITWICH SPA, WORCESTERSHIRE, UNITED KINGDOM, WR9 OLW +44 121 550 5333

MANCHESTER

WOLVERTON STREET, MANCHESTER UNITED KINGDOM, M11 2ET +44 161 223 2223

BANGALORE

#18, LEWIS WORKSPACE, 3RD FLOOR, OFF MILLERS - NANDIDURGA ROAD, JAYAMAHAL CBD, BENSON TOWN, BANGALORE, INDIA 560 046 +91 80 4906 3555

SHANGHAI

unit 903, 888 north sichuan rd. Hongkou district, shanghai China, 200085 +86 21 5237 0909

BEIJING

ROOM 1612, NANYIN BUILDING NO.2 NORTH EAST THRID RING ROAD CHAOYANG DISTRICT, BEIJING, CHINA 100027 +86 21 5237 0909

SÃO PAULO

RUA JOSÉ SEMIÃO RODRIGUES AGOSTINHO, 1370 GALPÃO 6 EMBU DAS ARTES, SAO PAULO, BRAZIL +55 11 4785 1330

LYON

93 RUE DE LA VILLETTE LYON, 69003 FRANCE +33 4 26 83 78 74

DUBAI

JAFZA VIEW 19, OFFICE 402 P.O.BOX 18226 JAFZA, DUBAI - UNITED ARAB EMIRATES +971 4 887 6775

JIMBOLIA

STR CALEA MOTILOR NR. 2C JIMBOLIA 305400, JUD.TIMIS ROMANIA +40 256 360 030

ARMSTRONG FLUID TECHNOLOGY® ESTABLISHED 1934

ARMSTRONGFLUIDTECHNOLOGY.COM