

DESIGN ENVELOPE DEPM IVS 4300 VIL

File No: 100.5178 Date: FEBRUARY 08, 2024 Supersedes: NEW Date: NEW

ITTA

Job:	Representative:	
	Order No:	_ Date:
Engineer:	Submitted by:	_ Date:
Contractor:	Approved by:	_Date:

PUMP DESIGN DATA

No. of pumps:		Tag:
Capacity:	_USgpm (L/s)	Head:ft (m)
Liquid:		Viscosity:
Temperature:	°F (°C)	Specific gravity:
Suction: 2.5" (65mm	1)	Discharge: 2.5" (65mm)

UL STD 778 & CSA STD C22.2 NO.108 certified

Test report is supplied with each pump

MATERIALS OF CONSTRUCTION

🗌 ANSI 125

CONSTRUCTION: SF E-coated cast iron, 316 stainless steel fitted Upgrade impeller to duplex stainless steel fitted (DF)

🗆 ANSI 250

CONSTRUCTION: DSF

E-coated ductile iron, 316 stainless steel fitted Upgrade impeller to duplex stainless steel fitted (DDF)

MAXIMUM PUMP OPERATING CONDITIONS

🗆 ANSI 125

175 psig at 150°F (12 bar at 65°C) 100 psig at 300°F (7 bar at 150°C)

🗆 ANSI 250

375 psig at 150°F (26 bar at 65°C) 260 psig at 300°F (21 bar at 150°C)

MECHANICAL SEAL DESIGN DATA

See file no. 43.50 for standard mechanical seal details as indicated below

Armstrong seal reference number

DEPMH MOTOR AND CONTROLS DATA

	20	
Motor enclosure:	TEFC	
Volts:		
Phase:	3	
Efficiency:	IE5	
Orientation:	□ L1 (default) □ L2 □ L3 □ L4	
Protocol (standard):	□ BACNET [™] MS/TP □ BACNET [™] TCP/IP	
	□ Modbus rtu	
Enclosure:	🗌 Indoor – UL TYPE 12	
	\Box Outdoor – UL TYPE 4x with Weather Shield	
Touchscreen cover:	\Box Option for Indoor units	
Fused disconnect switch:		
EMI/RFI control:	Integrated filter designed to meet	
	en61800-3	
Harmonic suppression:	: Dual Dc-link reactors (Equivalent: 5% AC	
	line reactor) Supporting IEEE 519-1992	
	requirements**	
Cooling:	: Fan-cooled through back channel	
Ambient temperature:	: -10°C to +45°C up to 1000 meters above	
	sea level (+14°F to +113°F, 3300 ft)	
Analog ı/o:	Two current or voltage inputs,	
	one speed output	
Digital ı/o:	Two inputs, two outputs	
Pulse inputs:	Two programmable	
Relay outputs:	Two programmable	
Communication port:	1-RS485	

**The IVS drive is a low harmonic drive via built-in DC line reactors. This does not guaranty performance to any system wide harmonic specification or the costs to meet a system wide specification. If supplied with the system electrical details, Armstrong will run a computer simulation of the system wide harmonics. If system harmonic levels are exceeded Armstrong can also recommend additional harmonic mitigation and the costs for such mitigation.

FLOW READOUT ACCURACY

The Design Envelope model selected will provide flow reading on the controls local keypad & digitally for the BMS and Pump Manager. The model readout will be factory tested to ensure $\pm 5\%$ accuracy. Design Envelope 4300 VIL

2

OPTIONS

SENSORLESS BUNDLE (STANDARD)



Operation of pump without a remote sensor. Includes:

- Sensorless control
- Flow readout
- Constant flow
- Constant pressure

Minimum system pressure to be maintained

ft (m)

 If minimum maintained system pressure is not known: Default to 40% of design head

PARALLEL SENSORLESS



Operation of multiple pumps without a remote sensor

Minimum system pressure to be maintained ft (m)

* If minimum maintained system pressure is not known: Default to 40% of design head

ENERGY PERFORMANCE BUNDLE



Provides energy savings on oversized systems by adjusting pump parameters to on-site conditions. Includes:

- Auto-flow balancing Automatically determines control curve between design flow at on-site system head, and minimum (zerohead) flow for energy savings
- Maximum flow control Limits flow rate to pre-set maximum for potential energy savings

Maximum flow rate gpm (L/s)

 $^{\ast}\textsc{Only}$ available if sensorless bundle is enabled

PROTECTION BUNDLE



Protects other flow sensitive equipment by setting limits of pump operation. Includes:

- Minimum flow control Attempts to maintain flow rate to pre-set minimum to protect equipment in system
- Bypass valve control Actuates a bypass valve to protect flow sensitive equipment if pre-set minimum flow rate is reached

Minimum flow rate gpm (L/s)

______gpm

n: Default

п



Pre-sets heating and cooling parameters for pumps in 2-pipe systems

Controls pumps to ensure multiple zones are

• 2 sensor control - Controls pumps in a 2-zone

application to ensure both zones are always

Cooling

ZONE OPTIMIZATION BUNDLE

satisfied for heating or cooling

satisfied for heating or cooling

Duty point _____ gpm (L/s) at _____ ft (m) Minimum system pressure to be maintained ______ ft (m)

Heating

Duty point	gpm (L/s) at	ft (m)		
Minimum system pressure to be maintained				
ft	(m)			

OPTIONAL SERVICES

ON-SITE PUMP COMMISSIONING



Where purchased and applicable, onsite commissioning by an Armstrong representative will include setting up communication with the Pump (not wiring to BAS), adjusting parameters to match on-site conditions, register the pumps for enhanced warranty and connect the pumps to the router as part of the activation of Pump Manager.

PUMP MANAGER

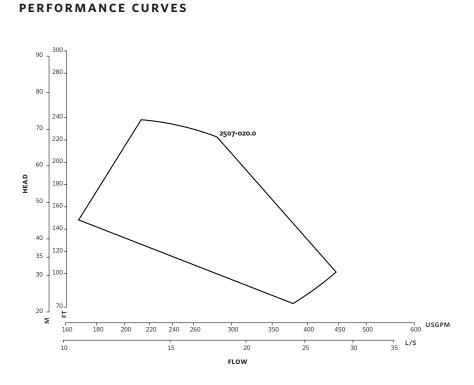


As a Performance Management Service, Pump Manager is an online automated fault detection and diagnostic service for sustained performance and enhanced reliability. It includes advanced trending, alerts of variance in performance and automated reports.

Available in yearly increments. Includes an option for a price discount on the Extended Warranty Service.

*The Service requires an active internet connection.

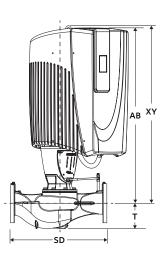
*Only available if sensorless bundle is enabled

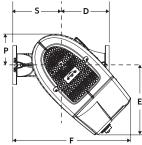


Performance curves are for reference only.

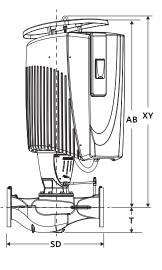
Confirm current performance data with Armstrong ADEPT Quote or ADEPT Select selection software.

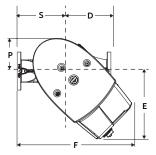
INDOOR











DIMENSION DATA

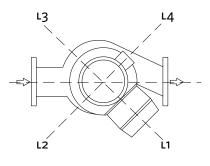
	INDOOR (UL TYPE 12/TEFC)	OUTDOOR (UL TYPE 4X/TEFC)
Size:	2.5×2.5×7.5	2.5×2.5×7.5
HP:	20	20
AB:	32.68 (830)	35.83 (910)
D:	9.00 (229)	9.00 (229)
E:	17.87 (454)	17.87 (454)
F:	27.17 (690)	27.17 (690)
P:	11.42 (290)	11.42 (290)
s:	9.00 (229)	9.00 (229)
SD:	18.00 (457)	18.00 (457)
т:	5.10 (130)	5.10 (130)
XY:	47.64 (1210)	47.64 (1210)
Weight:	472 (213.9)	475 (215.3)

Dimensions - inch (mm) Weight – Ibs (kg)

• Tolerance of ±0.125" (±3 mm) should be used

• For exact installation, data please write factory for certified dimensions

CONTROL ORIENTATIONS



3

TORONTO

23 BERTRAND AVENUE, TORONTO, ONTARIO, CANADA, M1L 2P3 +1 416 755 2291

BUFFALO

93 EAST AVENUE, NORTH TONAWANDA, NEW YORK, USA, 14120-6594 +1 716 693 8813

DROITWICH SPA

POINTON WAY, STONEBRIDGE CROSS BUSINESS PARK, DROITWICH SPA, WORCESTERSHIRE, UNITED KINGDOM, WR9 OLW +44 121 550 5333

MANCHESTER

WOLVERTON STREET, MANCHESTER UNITED KINGDOM, M11 2ET +44 161 223 2223

BANGALORE

#18, LEWIS WORKSPACE, 3⁸⁰ FLOOR, OFF MILLERS - NANDIDURGA ROAD, JAYAMAHAL CBD, BENSON TOWN, BANGALORE, INDIA 560 046 +91 80 4906 3555

SHANGHAI

unit 903, 888 north sichuan rd. hongkou district, shanghai china, 200085 +86 21 5237 0909

BEIJING

ROOM 1612, NANYIN BUILDING NO.2 NORTH EAST THRID RING ROAD CHAOYANG DISTRICT, BEIJING, CHINA 100027 +86 21 5237 0909

SÃO PAULO

rua josé semião rodrigues agostinho, 1370 galpão 6 embu das artes, sao paulo, brazil +55 11 4785 1330

LYON

93 RUE DE LA VILLETTE LYON, 69003 FRANCE +33 4 26 83 78 74

DUBAI

JAFZA VIEW 19, OFFICE 402 P.O.BOX 18226 JAFZA, DUBAI - UNITED ARAB EMIRATES +971 4 887 6775

JIMBOLIA

STR CALEA MOTILOR NR. 2C JIMBOLIA 305400, JUD.TIMIS ROMANIA +40 256 360 030

FRANKFURT

WESTERBACHSTRASSE 32, D-61476 KRONBERG IM TAUNUS GERMANY +49 6173 999 77 55

ARMSTRONG FLUID TECHNOLOGY[®] ESTABLISHED 1934

ARMSTRONGFLUIDTECHNOLOGY.COM