

DESIGN ENVELOPE DEPM IVS 4300 VIL

0406C-020.0 | SUBMITTAL

Armstrong seal reference number

☐ c1 (a) ☐ Others: ___

File No: 100.5165

Date: SEPTEMBER 20, 2022

Supersedes: NEW

Job:	Representa	ative:	
	Order No:		Date:
Engineer:	Submitted	by:	Date:
Contractor:	Approved I	by:	Date:
PUMP DESIGN DATA	D1	EPMH MOTOR AN	D CONTROLS DATA
No. of pumps: Tag:		HD.	20
	:	Motor enclosure:	
Capacity:USgpm (L/s) Head:	:		
Liquid: Viscosity:		Phase:	
Temperature: °F (°C) Specific gravity:	:	Efficiency:	
Suction: 4" (100mm) Discharge: 4" (10	oomm)		☐ L1 (default) ☐ L2 ☐ L3 ☐ L4
== 0 c .c	:	Protocol (standard):	□ BACnet [™] MS/TP □ BACnet [™] TCP/IP
UL STD 778 & CSA STD C22.2 NO.108 certified		Fralcarra	☐ Modbus RTU ☐ Indoor - UL TYPE 12
Test report is supplied with each pump		Enclosure:	☐ Outdoor – UL TYPE 12
	:	Touchscreen cover:	☐ Option for Indoor units
MATERIALS OF CONSTRUCTION	Fus	ed disconnect switch:	
☐ ANSI 125		EMI/RFI control:	Integrated filter designed to meet
CONSTRUCTION: SF			EN61800-3
E-coated cast iron, 316 stainless steel fitted	н	armonic suppression:	Dual pc-link reactors (Equivalent: 5% AC
☐ Upgrade impeller to duplex stainless steel fitte	od (DE)		line reactor) Supporting IEEE 519-1992
Opgrade impelier to duplex stailliess steel little	eu (Dr)		requirements**
☐ ANSI 250			Fan-cooled through back channel
CONSTRUCTION: DSF	: <i>*</i>	Ambient temperature:	-10°C to +45°C up to 1000 meters above sea level (+14°F to +113°F, 3300 ft)
E-coated ductile iron, 316 stainless steel fitted	:	Analog I/O:	Two current or voltage inputs,
\square Upgrade impeller to duplex stainless steel fitte	ed (DDF)	7 thatog 17 of	one speed output
		Digital ı/o:	Two inputs, two outputs
MANUAL BUMB OREDATING CONDITION			Two programmable
MAXIMUM PUMP OPERATING CONDITION	15	Relay outputs:	Two programmable
☐ ANSI 125	:	Communication port:	1-RS485
175 psig at 150°F (12 bar at 65°C)			
100 psig at 300°F (7 bar at 150°C)	**7	he IVS drive is a low harmon	ic drive via built-in DC line reactors. This does not
☐ ANSI 250	•		system wide harmonic specification or the costs to meet If supplied with the system electrical details, Armstrong
375 psig at 150°F (26 bar at 65°C)	•		n of the system wide harmonics. If system harmonic
260 psig at 300°F (21 bar at 150°C)		levels are exceeded Armstrong can also recommend additional harmonic mitigation and the costs for such mitigation.	
MECHANICAL SEAL DESIGN DATA			
See file no. 43.50 for standard mechanical seal detail	: FL	OW READOUT AC	CURACY
indicated below		The Design Envelope model selected will provide flow reading on the controls local keypad & digitally for the BMS and Pump	

±5% accuracy.

Manager. The model readout will be factory tested to ensure

2

OPTIONS

SENSORLESS BUNDLE (STANDARD)



Operation of pump without a remote sensor. Includes:

- Sensorless control
- Flow readout
- Constant flow
- Constant pressure

Minimum system pressure to be maintained ft (m)

* If minimum maintained system pressure is not known: Default to 40% of design head

☐ PARALLEL SENSORLESS



Operation of multiple pumps without a remote sensor

Minimum system pressure to be maintained ft (m)

* If minimum maintained system pressure is not known: Default to 40% of design head

☐ ENERGY PERFORMANCE BUNDLE



Provides energy savings on oversized systems by adjusting pump parameters to on-site conditions. Includes:

- Auto-flow balancing Automatically determines control curve between design flow at on-site system head, and minimum (zerohead) flow for energy savings
- Maximum flow control Limits flow rate to pre-set maximum for potential energy savings

Maximum flow rate gpm (L/s)

□ PROTECTION BUNDLE



Protects other flow sensitive equipment by setting limits of pump operation. Includes:

- Minimum flow control Attempts to maintain flow rate to pre-set minimum to protect equipment in system
- Bypass valve control Actuates a bypass valve to protect flow sensitive equipment if pre-set minimum flow rate is reached

Minimum flow rate gpm (L/s)

□ ZONE OPTIMIZATION BUNDLE



Controls pumps to ensure multiple zones are satisfied for heating or cooling

 2 sensor control - Controls pumps in a 2-zone application to ensure both zones are always satisfied for heating or cooling

☐ DUAL SEASON SETUP



Pre-sets heating and cooling parameters for pumps in 2-pipe systems

Cooling

Duty point	gpm (L/s) at	ft (m)
Minimum syste	m pressure to be maint	ained
	ft (m)	
Heating		
Duty point	gpm (L/s) at	ft (m)
Minimum syste	m pressure to be maint	ained
	ft (m)	

OPTIONAL SERVICES

ON-SITE PUMP COMMISSIONING



Where purchased and applicable, onsite commissioning by an Armstrong representative will include setting up communication with the Pump (not wiring to BAS), adjusting parameters to match on-site conditions, register the pumps for enhanced warranty and connect the pumps to the router as part of the activation of Pump Manager.

PUMP MANAGER



As a Performance Management Service, Pump Manager is an online automated fault detection and diagnostic service for sustained performance and enhanced reliability. It includes advanced trending, alerts of variance in performance and automated reports.

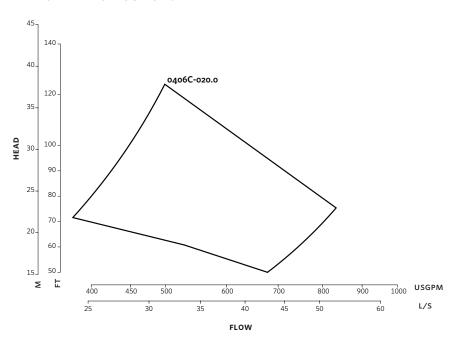
Available in yearly increments. Includes an option for a price discount on the Extended Warranty Service.

^{*}Only available if sensorless bundle is enabled

^{*}Only available if sensorless bundle is enabled

^{*}The Service requires an active internet connection.

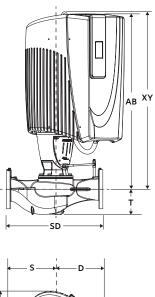
PERFORMANCE CURVES

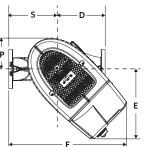


Performance curves are for reference only.

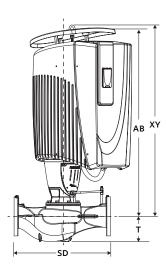
Confirm current performance data with Armstrong ADEPT Quote or ADEPT Select selection software.

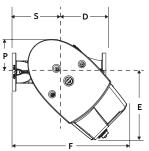
INDOOR





OUTDOOR





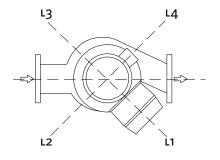
DIMENSION DATA

	INDOOR (UL TYPE 12/TEFC)	OUTDOOR (UL TYPE 4X/TEFC)
	(02 1112 12/ 1210)	(0211124/71210)
Size:	4×4×6C	4×4×6C
HP:	20	20
AB:	42.00 (1067)	45.50 (1156)
D:	9.88 (251)	9.88 (251)
E:	17.77 (451)	17.77 (451)
F:	28.93 (735)	28.93 (735)
P:	10.51 (267)	10.51 (267)
s:	11.12 (282)	11.12 (282)
SD:	21.00 (533)	21.00 (533)
T:	7.13 (181)	7.13 (181)
XY:	43.00 (1092)	46.00 (1168)
Weight:	421 (191.0)	427 (193.7)

Dimensions - inch (mm) Weight - lbs (kg)

- Tolerance of ±0.125" (±3 mm) should be used
- For exact installation, data please write factory for certified dimensions

CONTROL ORIENTATIONS



TORONTO

23 BERTRAND AVENUE, TORONTO, ONTARIO, CANADA, M1L 2P3 +1 416 755 2291

BUFFALO

93 EAST AVENUE, NORTH TONAWANDA, NEW YORK, U.S.A., 14120-6594 +1 716 693 8813

DROITWICH SPA

POINTON WAY, STONEBRIDGE CROSS BUSINESS PARK, DROITWICH SPA, WORCESTERSHIRE, UNITED KINGDOM, WR9 OLW +44 121 550 5333

${\tt MANCHESTER}$

WOLVERTON STREET, MANCHESTER UNITED KINGDOM, M11 2ET +44 161 223 2223

BANGALORE

#18, LEWIS WORKSPACE, 3⁸⁰ FLOOR, OFF MILLERS - NANDIDURGA ROAD, JAYAMAHAL CBD, BENSON TOWN, BANGALORE, INDIA 560 046 +91 80 4906 3555

SHANGHAI

unit 903, 888 north sichuan rd. Hongkou district, shanghai China, 200085 +86 21 5237 0909

BEIJING

ROOM 1612, NANYIN BUILDING NO.2 NORTH EAST THRID RING ROAD CHAOYANG DISTRICT, BEIJING, CHINA 100027 +86 21 5237 0909

SÃO PAULO

RUA JOSÉ SEMIÃO RODRIGUES AGOSTINHO, 1370 GALPÃO 6 EMBU DAS ARTES, SAO PAULO, BRAZIL +55 11 4785 1330

LYON

93 RUE DE LA VILLETTE LYON, 69003 FRANCE +33 4 26 83 78 74

DUBAI

JAFZA VIEW 19, OFFICE 402 P.O.BOX 18226 JAFZA, DUBAI - UNITED ARAB EMIRATES +971 4 887 6775

JIMBOLIA

STR CALEA MOTILOR NR. 2C JIMBOLIA 305400, JUD.TIMIS ROMANIA +40 256 360 030

ARMSTRONG FLUID TECHNOLOGY® ESTABLISHED 1934

ARMSTRONGFLUIDTECHNOLOGY.COM