

DESIGN ENVELOPE 4300 VIL

65-125 (2.5×2.5×5) | 6512-002.2 | SUBMITTAL

File No: 101.5019IEC

Date: MARCH 25, 2021

Supersedes: 101.5019IEC

Date: SEPTEMBER 30, 2019

Job:	Represe	entative:	
	Order N	No:	Date:
Engineer:	Submit	ted by:	Date:
Contractor:	Approv	red by:	Date:
PUMP DESIGN DATA		DEPM MOTOR AND CO	ONTROL DATA
No. of pumps:	Tag:	kW:	2.2
Capacity:L/s (USgpm)	Head:m (ft)	RPM:	3000
Liquid:		: Motor enclosure:	TEFC
Temperature: °C (°F)	•	Volts:	
	Discharge: 65 mm (2.5")	Phase:	3
Juction: 05 mm (2.5)	Discharge. 05 min (2.5)	Efficiency:	IE5
MEI ≥ 0.70		Orientation:	□ L5 (default) □ L6
		Protocol (standard):	□ BACnet™ MS/TP
			☐ BACnet [™] TCP/IP
MATERIALS OF CONSTRUCTI	ON	•	☐ Modbus RTU
□ PN 16 CONSTRUCTION: LPDESF		Control enclosure:	□ Indoor - IP 55 □ Outdoor - IP 66
E-coated ductile iron A536 Gr 6	5-45-12, stainless fitted	Fused disconnect switch:	Consult factory
□ PN 25		EMI/RFI control:	Integrated filter designed to
CONSTRUCTION: HPDESF		•	meet EN61800-3
E-coated ductile iron A536 Gr 1:		Harmonic suppression:	Equivalent: 5% AC line reactor - Supporting IEEE 519-1992 requirements**
MAXIMUM PUMP OPERATIN	G CONDITIONS	Cooling	Fan-cooled, surface cooling
□ PN 16		•	: -10°C to +45°C up to 1000 meters
16 bars at 49°C (232 psig at 120		Ambient temperature.	above sea level (+14°F to +113°F,
7 bars at 150°C (100 psig at 300)°F)	•	3300 ft)
☐ PN 25	,0 _E ,	: :	Two inputs, one output. Output
25 bars at 65°c (362 psig at 149 21 bars at 150°c (304 psig at 30			can be configured for voltage or current
		: Digital 1/0:	Two inputs, two outputs. Out-
MECHANICAL SEAL DESIGN	DATA		puts can be configured as inputs
See file no. 43.50 for standard mechanical seal details as		Relay outputs:	Two programmable
indicated below		Communication port:	· -
Armstrong seal reference number			
□ c1 (a) □ Others:		** If supplied with the system electrical details, Armstrong will run a computer simulation of the system wide harmonics. If system harmonic levels are exceeded Armstrong can also recommend additional harmonic mitigation	

and the costs for such mitigation.

FLOW READOUT ACCURACY

The Design Envelope model selected will provide flow reading on the controls local keypad & digitally for the BMs. The model readout will be factory tested to ensure $\pm 5\%$ accuracy.

2

OPTIONS

SENSORLESS BUNDLE (STANDARD)



Operation of pump without a remote sensor. Includes:

- Sensorless control
- Flow readout
- Constant flow
- Constant pressure

Minimum system pressure to be maintained m (ft)

* If minimum maintained system pressure is not known: Default to 40% of design head

☐ PARALLEL SENSORLESS



Operation of multiple pumps without a remote sensor

Minimum system pressure to be maintained m (ft)

* If minimum maintained system pressure is not known: Default to 40% of design head

☐ ENERGY PERFORMANCE BUNDLE



Provides energy savings on oversized systems by adjusting pump parameters to on-site conditions. Includes:

- Auto-flow balancing Automatically determines control curve between design flow at on-site system head, and minimum (zero-head) flow for energy savings
- Maximum flow control Limits flow rate to pre-set maximum for potential energy savings

Maximum flow rate L/s (gpm)

□ PROTECTION BUNDLE



Protects other flow sensitive equipment by setting limits of pump operation. Includes:

- Minimum flow control Attempts to maintain flow rate to pre-set minimum to protect equipment in system
- Bypass valve control Actuates a bypass valve to protect flow sensitive equipment if pre-set minimum flow rate is reached

Minimum flow rate L/s (gpm)

☐ DUAL SEASON SETUP



Pre-sets heating and cooling parameters for pumps in 2-pipe systems

Cooling

Outy point	L/s (gpm) at m (ft)
	essure to be maintained (ft)
Heating	
Outy point	L/s (gpm) at m (ft)
Minimum system pre	essure to be maintained m (ft)

OPTIONAL SERVICES

ON-SITE PUMP COMMISSIONING



PUMP MANAGER



Online service for sustained pump performance and enhanced reliability.

Available in 3 or 5 year terms

- * Requires an internet connection to be provided by building
- * Includes an extended warranty for parts and labour (wearable parts excluded)

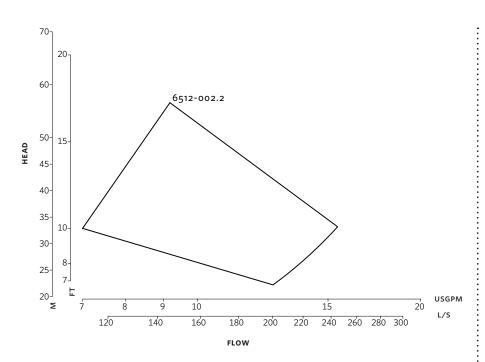
^{*}Only available if sensorless bundle is enabled

^{*}Available in single pump operation only

^{*}Only available if sensorless bundle is enabled

^{*}Available in single pump operation only

3



DIMENSION DATA

	INDOOR	OUTDOOR
	(IP55/TEFC)	(IP66/TEFC)
Size:	65-125	65-125
κW:	2.2	2.2
RPM:	3000	3000
AB:	530 (20.39)	586 (23.07)
в:	120 (4.73)	120 (4.73)
c:	93 (3.65)	93 (3.65)
CI:	-	127 (5.00)
D:	182 (7.16)	182 (7.16)
E:	208 (8.20)	219 (8.62)
s:	207 (8.14)	207 (8.14)
SD:	389 (15.31)	389 (15.31)
T:	89 (3.50)	89 (3.50)
Weight:	47.0 (104)	47.0 (104)

Dimensions - mm (inch) Weight - kg (lbs)

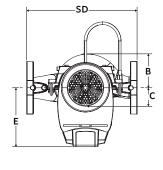
- Tolerance of ± 3 mm (± 0.125 ") should be used
- For exact installation, data please write factory for certified dimensions

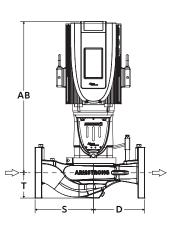
committeement performance data with 7

Performance curves are for reference only.

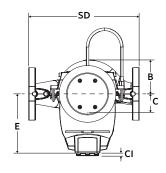
Confirm current performance data with Armstrong ADEPT Quote or ADEPT Select selection software.

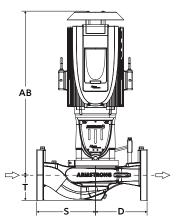
INDOOR



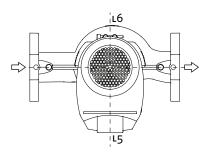


OUTDOOR





CONTROL ORIENTATIONS



TORONTO

23 BERTRAND AVENUE TORONTO, ONTARIO CANADA, M1L 2P3 +1 416 755 2291

BUFFALO

93 EAST AVENUE NORTH TONAWANDA, NEW YORK U.S.A., 14120-6594 +1 716 693 8813

DROITWICH SPA

POINTON WAY, STONEBRIDGE CROSS BUSINESS PARK DROITWICH SPA, WORCESTERSHIRE UNITED KINGDOM, WR9 OLW +44 8444 145 145

MANCHESTER

WOLVERTON STREET MANCHESTER UNITED KINGDOM, M11 2ET +44 8444 145 145

BANGALORE

#59, FIRST FLOOR, 3RD MAIN MARGOSA ROAD, MALLESWARAM BANGALORE, INDIA, 560 003 +91 80 4906 3555

SHANGHAI

unit 903, 888 north sichuan rd. Hongkou district, shanghai China, 200085 +86 21 5237 0909

SÃO PAULO

RUA JOSÉ SEMIÃO RODRIGUES AGOSTINHO, 1370 GALPÃO 6 EMBU DAS ARTES SAO PAULO, BRAZIL +55 11 4785 1330

LYON

93 RUE DE LA VILLETTE LYON, 69003 FRANCE +33 4 26 83 78 74

DUBAI

JAFZA VIEW 19, OFFICE 402 P.O.BOX 18226 JAFZA, DUBAI - UNITED ARAB EMIRATES +971 4 887 6775

MANNHEIM

DYNAMOSTRASSE 13 68165 MANNHEIM GERMANY +49 621 3999 9858

JIMBOLIA

STR CALEA MOTILOR NR. 2C JIMBOLIA 305400, JUD.TIMIS ROMANIA +40 256 360 030

ARMSTRONG FLUID TECHNOLOGY ESTABLISHED 1934

ARMSTRONGFLUIDTECHNOLOGY.COM