

DESIGN ENVELOPE 4300 VIL

65-125 (2.5×2.5×5) | 6512-001.1 | SUBMITTAL

File No: 101.5015IEC

Date: APRIL 18, 2018

Supersedes: 101.5015IEC

Date: FEBRUARY 13, 2018

Job:	Repres	entative:	
	Order N	No:	Date:
Engineer:	Submit	ted by:	Date:
Contractor:	Approv	ved by:	Date:
PUMP DESIGN DATA		: : iECM MOTOR AND CO	NTROL DATA
No. of pumps:	Tag:	kW:	1.1
Capacity:L/s (USgpm)	_	•	3000
Liquid:		: Motor enclosure:	
Temperature: °C (°F)	·	Volts:	
	Discharge: 65 mm (2.5")	Phase:	
Suction. 05 mm (2.5)	Discharge. 05 min (2.5)	Efficiency:	IE5
MEI ≥ 0.70		Orientation:	□ L5 (default) □ L6
		Protocol (standard):	□ BACnet™ MS/TP
		•	☐ BACnet [™] TCP/IP
MATERIALS OF CONSTRUCTION		• • •	☐ Modbus RTU
□ PN 16		Control enclosure:	□ Indoor - IP 55 □ Outdoor - IP 66
CONSTRUCTION: LPDESF E-coated ductile iron A536 Gr	65-45-12 stainless fitted	: Fused disconnect switch:	
□ PN 25		•	Integrated filter designed to
CONSTRUCTION: HPDESF			meet EN61800-3
E-coated ductile iron A536 Gr 1	120-90-2, stainless fitted	Harmonic suppression:	Equivalent: 5% AC line reactor - Supporting IEEE 519-1992
MAXIMUM PUMP OPERATING CONDITIONS		Carllana	requirements**
□ PN 16		•	Fan-cooled, surface cooling 10°c to +45°c up to 1000 meters
16 bar at 49°C (232 psig at 120° 7 bar at 150°C (100 psig at 300°		: Ambient temperature:	above sea level (+14°F to +113°F, 3300 ft)
PN 25 25 bar at 65°C (362 psig at 149° 21 bar at 150°C (304 psig at 300°C)		Analog ı/o:	Two inputs, one output. Output can be configured for voltage or current
		Digital ı/o:	Two inputs, two outputs. Out-
MECHANICAL SEAL DESIGN DATA			puts can be configured as inputs
See file no. 43.50 for standard mechanical seal details as		Relay outputs:	Two programmable
indicated below		Communication port:	1-RS485
Armstrong seal reference number		* ** If a upplied with the accetant	trical dataila Armatra
□ c1 (a) □ Others:		** If supplied with the system electrical details, Armstrong will run a computer simulation of the system wide harmonics. If system harmonic levels are	

and the costs for such mitigation.

FLOW READOUT ACCURACY

The Design Envelope model selected will provide flow reading on the controls local keypad & digitally for the BMs. The model readout will be factory tested to ensure $\pm 5\%$ accuracy.

2

OPTIONS

SENSORLESS BUNDLE (STANDARD)



Operation of pump without a remote sensor. Includes:

- Sensorless control
- Flow readout
- Constant flow
- Constant pressure

Minimum system pressure to be maintained m (ft)

* If minimum maintained system pressure is not known: Default to 40% of design head

□ PARALLEL SENSORLESS



Operation of multiple pumps without a remote sensor

Minimum system pressure to be maintained m (ft)

* If minimum maintained system pressure is not known: Default to 40% of design head

☐ ENERGY PERFORMANCE BUNDLE



Provides energy savings on oversized systems by adjusting pump parameters to on-site conditions. Includes:

- Auto-flow balancing Automatically determines control curve between design flow at on-site system head, and minimum (zero-head) flow for energy savings
- Maximum flow control Limits flow rate to pre-set maximum for potential energy savings

Maximum flow rate L/s (gpm)

□ PROTECTION BUNDLE



Protects other flow sensitive equipment by setting limits of pump operation. Includes:

- Minimum flow control Attempts to maintain flow rate to pre-set minimum to protect equipment in system
- Bypass valve control Actuates a bypass valve to protect flow sensitive equipment if pre-set minimum flow rate is reached

Minimum flow rate L/s (gpm)

ZONE OPTIMIZATION BUNDLE



Controls pumps to ensure multiple zones are satisfied for heating or cooling

 2 sensor control - Controls pumps in a
 2-zone application to ensure both zones are always satisfied for heating or cooling

\square DUAL SEASON SETUP



Pre-sets heating and cooling parameters for pumps in 2-pipe systems

Cooling

3	
Duty point	L/s (gpm)
at	m (ft)
Minimum system pressu	
Heating	
Duty point	L/s (gpm)
at	m (ft)
Minimum system pressu	

OPTIONAL SERVICES

ON-SITE PUMP COMMISSIONING



PUMP MANAGER



Online service for sustained pump performance and enhanced reliability.

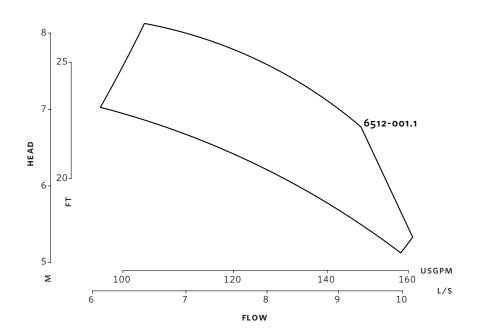
Available in 3 or 5 year terms

- * Requires an internet connection to be provided by building
- * Includes an extended warranty for parts and labour (wearable parts excluded)

^{*}Only available if sensorless bundle is enabled

^{*}Only available if sensorless bundle is enabled

3



Confirm current performance data with Armstrong ACE Online selection software.

Performance curves are for reference only.

DIMENSION DATA

INDOOR (IP 55/TEFC)

Size: 65-125 **kW:** 1.1 **RPM:** 3000

AB: 518 (20.39) **B:** 120 (4.73)

c: 93 (3.65)

D: 183 (7.22)

E: 191 (7.54)

s: 209 (8.22)

sp: 392 (15.43)

T: 89 (3.50) **Weight:** 35.4 (78)

Consult factory for **OUTDOOR** (IP 66/TEFC) dimensions

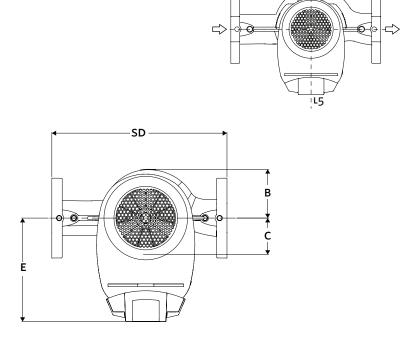
Dimensions - mm (inch) Weight - kg (lbs)

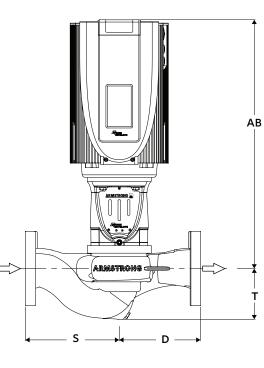
• Tolerance of ± 3 mm (± 0.125 ") should be used

¦L6

• For exact installation, data please write factory for certified dimensions







TORONTO

23 BERTRAND AVENUE TORONTO, ONTARIO CANADA M1L 2P3 +1 416 755 2291

BUFFALO

93 EAST AVENUE NORTH TONAWANDA, NEW YORK U.S.A. 14120-6594 +1 716 693 8813

BIRMINGHAM

HEYWOOD WHARF, MUCKLOW HILL HALESOWEN, WEST MIDLANDS UNITED KINGDOM B62 8DJ +44 (0) 8444 145 145

MANCHESTER

WOLVERTON STREET MANCHESTER UNITED KINGDOM M11 2ET +44 (0) 8444 145 145

BANGALORE

#59, FIRST FLOOR, 3RD MAIN MARGOSA ROAD, MALLESWARAM BANGALORE, INDIA 560 003 +91 (0) 80 4906 3555

SHANGHAI

UNIT 903, 888 NORTH SICHUAN RD. HONGKOU DISTRICT, SHANGHAI CHINA 200085 +86 (0) 21 5237 0909

SÃO PAULO

RUA JOSÉ SEMIÃO RODRIGUES AGOSTINHO, 1370 GALPÃO 6 EMBU DAS ARTES SAO PAULO, BRAZIL +55 11 4781 5500

ARMSTRONG FLUID TECHNOLOGY ESTABLISHED 1934

ARMSTRONGFLUIDTECHNOLOGY.COM

