

DESIGN ENVELOPE 4280 END SUCTION

2×1.5×5 (50-125) | 1505-007.5 | SUBMITTAL

File No: 103.5719 Date: MARCH 25, 2021 Supersedes: 103.5719 Date: AUGUST 19, 2019

Job:	Representative:	
	Order No:	Date:
Engineer:	Submitted by:	_Date:
Contractor:	Approved by:	Date:

PUMP DESIGN DATA

No. of pumps:		Tag:
Capacity:	_USgpm (L/s)	Head:ft (m)
Liquid:		Viscosity:
Temperature:	°F (°C)	Specific gravity:
Suction: 2" (50 mm)		Discharge: 1.5" (40 mm)

UL STD 778 & CSA STD C22.2 NO.108 certified

Test report is supplied with each pump

MATERIALS OF CONSTRUCTION

ANSI 125 CONSTRUCTION: LPDESF

E-coated ductile iron A536 Gr 65-45-12, stainless fitted

🗆 ansi 250

CONSTRUCTION: HPDESF E-coated ductile iron A536 Gr 120-90-2, stainless fitted

MAXIMUM PUMP OPERATING CONDITIONS

🗌 ANSI 125

175 psig at 150°F (12 bar at 65°C) 100 psig at 300°F (7 bar at 150°C)

🗌 ANSI 250

375 psig at 150°F (26 bar at 65°C) 260 psig at 300°F (21 bar at 150°C)

MECHANICAL SEAL DESIGN DATA

Seal type: 2A

Stationary seat: Silicone carbide Secondary seal: EPDM Spring: Stainless steel Rotating hardware: Stainless steel

DEPM MOTOR AND CONTROL DATA

HP:	7.5
RPM:	3600
Motor enclosure:	TEFC
Volts:	
Phase:	3
Efficiency:	IE5
Protocol (standard):	□ BACNet [™] MS/TP □ BACNet [™] TCP/IP
	□ Modbus rtu
Control enclosure:	🗆 Indoor – UL TYPE 12
Fused disconnect switch:	Consult factory
EMI/RFI control:	Integrated filter designed to meet
	en61800-3
Harmonic suppression:	Equivalent: 5% AC line reactor -
	Supporting IEEE 519-1992 requirements**
Cooling:	Fan-cooled, surface cooling
Ambient temperature:	-10°C to +45°C up to 1000 meters above
	sea level (+14°F to +113°F, 3300 ft)
Analog ı/o:	Two inputs, one output. Output can
	be configured for voltage or current
Digital ı/o:	Two inputs, two outputs. Outputs can
	be configured as inputs
Relay outputs:	Two programmable
Communication port:	1-RS485

** If supplied with the system electrical details, Armstrong will run a computer simulation of the system wide harmonics. If system harmonic levels are exceeded Armstrong can also recommend additional harmonic mitigation and the costs for such mitigation.

FLOW READOUT ACCURACY

The Design Envelope model selected will provide flow reading on the controls local keypad & digitally for the BMS. The model readout will be factory tested to ensure $\pm 5\%$ accuracy.

FLUID TYPE	ALL GLYCOLS >	30% WT CONC	ALL OTHER NO	N-POTABLE FLUIDS	POTABLE (DRI	NKING) WATER
Temperature	up to 200°F / 93°C	over 200°F / 93°C	up to 200°F / 93°C	over 200°F / 93°C	up to 200°F / 93°C	over 200°F / 93°C
Rotating face	Silicone	carbide	Resin bonded carbon	Antimony loaded carbon	Resin bond	led carbon
Seat elastomer	EPDM (L-CUP)	EPDM (O-ring)	EPDM (L-CUP)	EPDM (O-ring)	EPDM (L-CUP)	ердм (o-ring)
Material code	SCsc l epss 2A	SCsc 0 epss 2A	C-SC L EPSS 2A	ACsc o epss 2a	C-sc l epss 2A	C-sc o epss 2A

2

OPTIONS

SENSORLESS BUNDLE (STANDARD)



Operation of pump without a remote sensor. Includes:

- Sensorless control
- Flow readout
- Constant flow
- Constant pressure

Minimum system pressure to be maintained

ft (m)

* If minimum maintained system pressure is not known: Default to 40% of design head

PARALLEL SENSORLESS



Operation of multiple pumps without a remote sensor

Minimum system pressure to be maintained ft (m)

* If minimum maintained system pressure is not known: Default to 40% of design head

ENERGY PERFORMANCE BUNDLE



Provides energy savings on oversized systems by adjusting pump parameters to on-site conditions. Includes:

- Auto-flow balancing Automatically determines control curve between design flow at on-site system head, and minimum (zerohead) flow for energy savings
- Maximum flow control Limits flow rate to pre-set maximum for potential energy savings

Maximum flow rate

ow rate gpm (L/s)

*Only available if sensorless bundle is enabled *Available in single pump operation only

PROTECTION BUNDLE



Protects other flow sensitive equipment by setting limits of pump operation. Includes:

- Minimum flow control Attempts to maintain flow rate to pre-set minimum to protect equipment in system
- Bypass valve control Actuates a bypass valve to protect flow sensitive equipment if pre-set minimum flow rate is reached

Minimum flow rate gpm (L/s)

DUAL SEASON SETUP



Pre-sets heating and cooling parameters for pumps in 2-pipe systems

Cooling

Duty point _____ gpm (L/s) at _____ ft (m) Minimum system pressure to be maintained ______ ft (m)

Heating

Duty point _____ gpm (L/s) at _____ ft (m) Minimum system pressure to be maintained ft (m)

*Available in single pump operation only

OPTIONAL SERVICES

ON-SITE PUMP COMMISSIONING



PUMP MANAGER

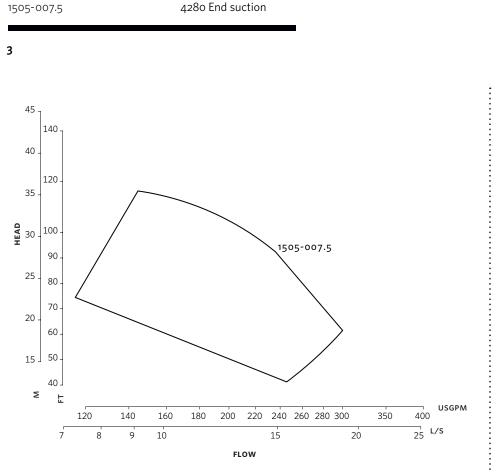


Online service for sustained pump performance and enhanced reliability.

Available in 3 or 5 year terms

- * Requires an internet connection to be provided by building
- * Includes an extended warranty for parts and labour (wearable parts excluded)

*Only available if sensorless bundle is enabled



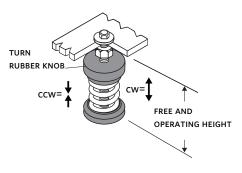
Design Envelope

Performance curves are for reference only.

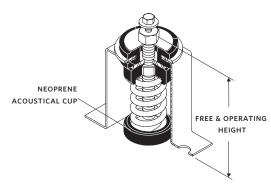
Confirm current performance data with Armstrong ADEPT Quote or ADEPT Select selection software.

STANDARD

SUBMITTAL



SEISMIC MOUNT OPTION



NOTE: All springs have additional travel to solid equal to 50% of the rated deflection.

DIMENSION DATA

STANDARD

Sizer	2×1.5×5
0.20.	
HP:	7.5
RPM:	3600
HA:	10.32 (262)
HD:	8.75 (222)
ні:	18.27 (464)
HV:	8.18 (208)
x:	7.00 (178)
Υ:	4.00 (102)
Free & operating height:	3.75 (95)
Weight:	97 (44.0)

SPRING DATA

Rated Capacity per spring lbs (kgs):	113 (51.0)
Rated Deflection inch (mm):	1.00 (25)
Mount Constant lbs/in (kg/mm):	113 (2.0)

SEISMIC MOUNT OPTION

2E:	5.75 (146)
F:	4.00 (102)
G:	6.00 (152)
н:	0.50 (12)
HA:	10.32 (262)
HD:	10.00 (254)
N:	6.52 (166)
Free & operating height:	5.00 (127)
Max. horizontal static G rating:	3.2

Dimensions – inch (mm) Weight – Ibs (kg)

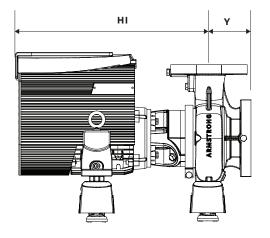
• Tolerance of ±0.125" (±3 mm) should be used

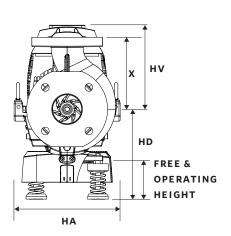
• For exact installation, data please write factory for certified dimensions

SUBMITTAL 1505-007.5

4

STANDARD





SEISMIC MOUNT OPTION

TORONTO +1 416 755 2291

BUFFALO +1 716 693 8813

BIRMINGHAM +44 (0) 8444 145 145

MANCHESTER

+44 (0) 8444 145 145

BANGALORE +91 (0) 80 4906 3555

SHANGHAI +86 (0) 21 5237 0909

são paulo +55 11 4785 1330

LYON +33 (0) 420 102 625

dubai +971 4 887 6775

MANNHEIM +49 (0) 621 3999 9858 ARMSTRONG FLUID TECHNOLOGY ESTABLISHED 1934

ARMSTRONGFLUIDTECHNOLOGY.COM

