

Date:

Date: __

Date:

DESIGN ENVELOPE 4280 END SUCTION

65-125 (2.5×2×5) | 5012-001.5 | SUBMITTAL

File No: 103.5725IEC

Date: MARCH 25, 2021

Supersedes: 103.5725IEC

Date: SEPTEMBER 5, 2019

Job:	Represent
	Order No:
Engineer:	Submitted
Contractor:	Approved
PUMP DESIGN DATA	:
No. of pumps:	Tag:
Capacity:L/s (USgpm)	Head:m (ft)
Liquid:	•
Temperature: °C (°F)	•
Suction: 65 mm (2.5")	Discharge: 50 mm (2")
MEI ≥ 0.70	
MATERIALS OF CONSTRUCT □ PN 16 CONSTRUCTION: LPDESF E-coated ductile iron A536 Gr	
□ PN 25 CONSTRUCTION: HPDESF E-coated ductile iron A536 Gr	
MAXIMUM PUMP OPERATIN	IG CONDITIONS
□ PN 16 16 bar at 49°C (232 psig at 120°C) 7 bar at 150°C (100 psig at 300°C) □ PN 25 25 bar at 65°C (362 psig at 149°C) 21 bar at 150°C (304 psig at 300°C)	PF)
FLOW READOUT ACCURACY	
The Design Envelope model selected on the controls local keypad & digital readout will be factory tested to ens	d will provide flow reading illy for the вмs. The model

MECHANICAL SEAL DESIGN DATA

Rotating hardware: Stainless steel

Secondary seal: EPDM Spring: Stainless steel

Seal type: 2A

Stationary seat: Silicone carbide

DEPM MOTOR AND CONTROL DATA

kW: 1.5

RPM: 3000

Motor enclosure: TEFC

Volts:

Phase: 3

Efficiency: IE5

Orientation: □ L5 (default) □ L6

Protocol (standard): □ BACnet™ MS/TP
□ BACnet™ TCP/IP
□ Modbus RTU

Control enclosure: □ Indoor - IP 55

Fused disconnect switch: Consult factory

EMI/RFI control: Integrated filter designed to

meet EN61800-3

Harmonic suppression: Equivalent: 5% Ac line reac-

tor - Supporting IEEE 519-1992

requirements**

Cooling: Fan-cooled, surface cooling

Ambient temperature: -10°C to +45°C up to 1000 meters

above sea level (+14° F to +113° F ,

3300 ft)

Analog I/o: Two inputs, one output. Output

can be configured for voltage

or current

Digital I/o: Two inputs, two outputs. Out-

puts can be configured as inputs

Relay outputs: Two programmable

Communication port: 1-RS485

** If supplied with the system electrical details, Armstrong will run a computer simulation of the system wide harmonics. If system harmonic levels are exceeded Armstrong can also recommend additional harmonic mitigation and the costs for such mitigation.

FLUID TYPE ALL GLYCOLS > 30% WT CONC ALL OTHER NON-POTABLE FLUIDS POTABLE (DRINKING) WATER Temperature up to 93°C / 200°F over 93°C / 200°F up to 93°C / 200°F over 93°C / 200°F up to 93°c / 200°F over 93°C / 200°F Rotating face Silicone carbide Resin bonded carbon Antimony loaded carbon Resin bonded carbon Seat elastomer | EPDM (L-Cup) EPDM (o-ring) EPDM (L-cup) EPDM (o-ring) EPDM (L-cup) EPDM (o-ring) Material code SCsc L EPSS 2A SCsc o epss 2A C-SC L EPSS 2A ACsc o epss 2A C-SC L EPSS 2A C-SC O EPSS 2A

2

OPTIONS

SENSORLESS BUNDLE (STANDARD)



Operation of pump without a remote sensor. Includes:

- Sensorless control
- Flow readout
- Constant flow
- Constant pressure

Minimum system pressure to be maintained m (ft)

* If minimum maintained system pressure is not known: Default to 40% of design head

☐ PARALLEL SENSORLESS



Operation of multiple pumps without a remote sensor

Minimum system pressure to be maintained m (ft)

* If minimum maintained system pressure is not known: Default to 40% of design head

☐ ENERGY PERFORMANCE BUNDLE



Provides energy savings on oversized systems by adjusting pump parameters to on-site conditions. Includes:

- Auto-flow balancing Automatically determines control curve between design flow at on-site system head, and minimum (zero-head) flow for energy savings
- Maximum flow control Limits flow rate to pre-set maximum for potential energy savings

Maximum flow rate L/s (gpm)

PROTECTION BUNDLE



Protects other flow sensitive equipment by setting limits of pump operation. Includes:

- Minimum flow control Attempts to maintain flow rate to pre-set minimum to protect equipment in system
- Bypass valve control Actuates a bypass valve to protect flow sensitive equipment if pre-set minimum flow rate is reached

Minimum flow rate L/s (gpm)

☐ DUAL SEASON SETUP



Pre-sets heating and cooling parameters for pumps in 2-pipe systems

Cooling

Duty point	L/s (gpm) at m (ft)
	essure to be maintained (ft)
Heating	
Duty point	L/s (gpm) at m (ft)
Minimum system pre	essure to be maintained m (ft)

OPTIONAL SERVICES

ON-SITE PUMP COMMISSIONING



PUMP MANAGER



Online service for sustained pump performance and enhanced reliability.

Available in 3 or 5 year terms

- * Requires an internet connection to be provided by building
- * Includes an extended warranty for parts and labour (wearable parts excluded)

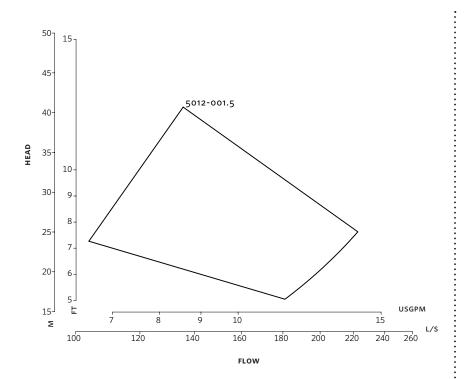
^{*}Only available if sensorless bundle is enabled

^{*}Available in single pump operation only

^{*}Only available if sensorless bundle is enabled

^{*}Available in single pump operation only

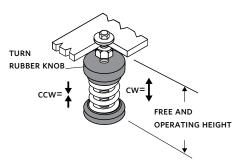
3



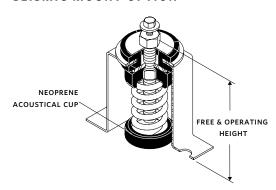
Performance curves are for reference only.

Confirm current performance data with Armstrong ADEPT Quote or ADEPT Select selection software.

STANDARD



SEISMIC MOUNT OPTION



All springs have additional travel to solid equal to 50% of the rated deflection.

DIMENSION DATA

STANDARD

Size: 2.5×2×5

κW: 1.5

RPM: 3000

HA: 262 (10.32)

HD: 222 (8.75)

HI: 455 (17.90)

HV: 183 (7.20)

x: 178 (7.00)

y: 102 (4.00)

Free & operating

height: 95 (3.75)

Weight: 27.5 (61)

SPRING DATA

Rated Capacity per spring kgs (lbs): 25.0 (54)

Rated Deflection

30 (1.20)

mm (inch): **Mount Constant**

kg/mm (lbs/in): 0.8 (45)

SEISMIC MOUNT OPTION

2E: 146 (5.75)

F: 102 (4.00)

G: 152 (6.00)

H: 12 (0.50)

HA: 262 (10.32)

HD: 254 (10.00)

N: 167 (6.58)

Free & operating 127 (5.00)

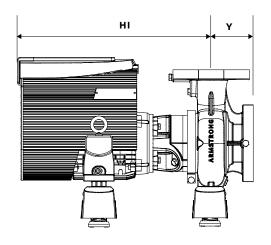
height:

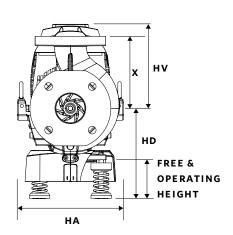
Max. horizontal 6.7 static G rating:

- Dimensions mm (inch)
- Weight kg (lbs)
- Tolerance of ±3 mm (±0.125") should be used
- For exact installation, data please write factory for certified dimensions

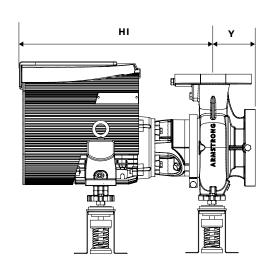
4

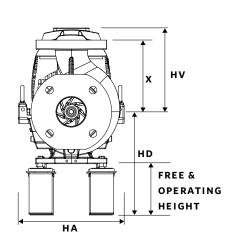
STANDARD





SEISMIC MOUNT OPTION





TORONTO

+1 416 755 2291

BUFFALO

+1 716 693 8813

BIRMINGHAM

+44 (0) 8444 145 145

MANCHESTER

+44 (0) 8444 145 145

BANGALORE

+91 (0) 80 4906 3555

SHANGHAI

+86 (0) 21 5237 0909

SÃO PAULO

+55 11 4785 1330

LYON

+33 (0) 420 102 625

DUBAI

+971 4 887 6775

MANNHEIM

+49 (0) 621 3999 9858

ARMSTRONG FLUID TECHNOLOGY ESTABLISHED 1934

H DIA

8 HOLES

2E

ARMSTRONGFLUIDTECHNOLOGY.COM