

DESIGN ENVELOPE 4200H END SUCTION 2×1.5×5 (40-125) 1505H-001.5 SUBMITTAL

File No: 103.5441
Date: NOVEMBER 08, 202
Supersedes: NEW
Date: NEW

Job:	Representative:	
	Order No:	_ Date:
Engineer:	Submitted by:	_ Date:
Contractor:	Approved by:	_Date:

PUMP DESIGN DATA

No. of pumps:		Tag:
Capacity:	_USgpm (L/s)	Head:ft (m)
Liquid:		Viscosity:
Temperature:	°F (°C)	Specific gravity:
Suction: 2" (50 mm)		Discharge: 1.5" (40 mm)

UL STD 778 & CSA STD C22.2 NO.108 certified

Test report is supplied with each pump

MATERIALS OF CONSTRUCTION

□ ANSI 125 CONSTRUCTION: LPDESF E-coated ductile iron A536 Gr 65-45-12, stainless fitted

🗆 ANSI 250

CONSTRUCTION: HPDESF E-coated ductile iron A536 Gr 120-90-2, stainless fitted

MAXIMUM PUMP OPERATING CONDITIONS

□ ANSI 125

175 psig at 150°F (12 bar at 65°C) 100 psig at 300°F (7 bar at 150°C)

□ ANSI 250

375 psig at 150°F (26 bar at 65°C) 260 psig at 300°F (21 bar at 150°C)

MECHANICAL SEAL DESIGN DATA

See file no. 43.50 for standard mechanical seal details as indicated below

Armstrong seal reference number

🗆 c1 (a) Others:

DEPM MOTOR AND CONTROL DATA

HP:	1.5
RPM:	3000
Motor enclosure:	TEFC
Volts / Phase	: □ 200-240V/1ph □ 380-480V/3ph
	For 200-240V/3ph or 575V/3ph, see File #: 103.5403
Efficiency:	IE5
Protocol (standard):	□ bacnet™ ms/tp □ bacnet™ tcp/ip □ Modbus rtu
Control enclosure:	□ Indoor – UL TYPE 12
Fused disconnect switch:	See File 100.8131
ЕМІ/RFI control:	Integrated filter designed to meet EN61800-3
Harmonic suppression:	Equivalent: 5% AC line reactor - Supporting IEEE 519-1992 requirements**
Cooling:	Fan-cooled, surface cooling
Ambient temperature:	-10°c to +40°c up to 1000 meters above sea level (+14°F to +104°F, 3300 ft)
Analog ı/o:	Two inputs, one output. Output can be configured for voltage or current
Digital ı/o:	Two inputs, two outputs. Outputs can be configured as inputs
Relay outputs:	Two programmable
Communication port:	1-RS485

** If supplied with the system electrical details, Armstrong will run a computer simulation of the system wide harmonics. If system harmonic levels are exceeded Armstrong can also recommend additional harmonic mitigation and the costs for such mitigation.

FLOW READOUT ACCURACY

The Design Envelope model selected will provide flow reading on the controls local keypad & digitally for the BMS. The model readout will be factory tested to ensure ±5% accuracy.

2

OPTIONS

SENSORLESS BUNDLE (STANDARD)



Operation of pump without a remote sensor. Includes:

- Sensorless control
- Flow readout
- Constant flow
- Constant pressure

Minimum system pressure to be maintained

ft (m)

* If minimum maintained system pressure is not known: Default to 40% of design head

PARALLEL SENSORLESS

Operation of multiple pumps without a remote sensor

Minimum system pressure to be maintained ft (m)

* If minimum maintained system pressure is not known: Default to 40% of design head

ENERGY PERFORMANCE BUNDLE



Provides energy savings on oversized systems by adjusting pump parameters to on-site conditions. Includes:

- Auto-flow balancing Automatically determines control curve between design flow at on-site system head, and minimum (zerohead) flow for energy savings
- Maximum flow control Limits flow rate to pre-set maximum for potential energy savings

Maximum flow rate

ow rate gpm (L/s)

*Only available if sensorless bundle is enabled *Available in single pump operation only

PROTECTION BUNDLE



Protects other flow sensitive equipment by setting limits of pump operation. Includes:

- Minimum flow control Attempts to maintain flow rate to pre-set minimum to protect equipment in system
- Bypass valve control Actuates a bypass valve to protect flow sensitive equipment if pre-set minimum flow rate is reached

Minimum flow rate gpm (L/s)

*Only available if sensorless bundle is enabled

DUAL SEASON SETUP



Pre-sets heating and cooling parameters for pumps in 2-pipe systems



Duty point _____ gpm (L/s) at _____ ft (m) Minimum system pressure to be maintained ______ ft (m)

Heating

Duty point _____ gpm (L/s) at _____ ft (m) Minimum system pressure to be maintained ft (m)

*Available in single pump operation only

OPTIONAL SERVICES

ON-SITE PUMP COMMISSIONING



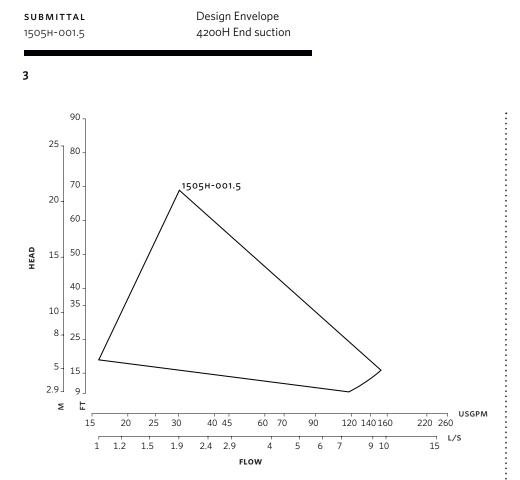
PUMP MANAGER



Online service for sustained pump performance and enhanced reliability.

Available in 3 or 5 year terms

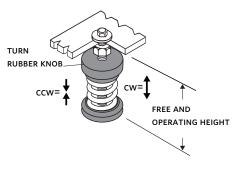
- * Requires an internet connection to be provided by building
- * Includes an extended warranty for parts and labour (wearable parts excluded)



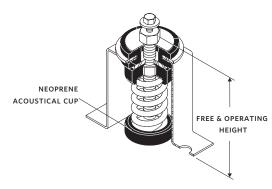
Performance curves are for reference only.

Confirm current performance data with Armstrong ADEPT Quote or ADEPT Select selection software.

STANDARD



SEISMIC MOUNT OPTION



NOTE:

All springs have additional travel to solid equal to 50% of the rated deflection.

DIMENSION DATA

STANDARD

Size:	2×1.5×5
HP:	1.5
RPM:	3000
Frame:	71
HA:	10.32 (262)
HD:	8.75 (222)
HI:	16.78 (426)
HV:	5.97 (152)
x:	7.00 (178)
Υ:	4.00 (102)
Free & operating height:	3.75 (95)
Weight:	66 (30.0)

SPRING DATA

Rated Capacity per spring lbs (kgs):	54 (25.0)
Rated Deflection inch (mm):	1.20 (30)
Mount Constant lbs/in (kg/mm):	45 (0.8)

SEISMIC MOUNT OPTION

2E:	5.75 (146)
F:	4.00 (102)
G:	6.00 (152)
н:	0.50 (12)
HA:	10.32 (262)
HD:	10.00 (254)
N:	7.19 (183)
Free & operating height:	5.00 (127)
Max. horizontal static G rating:	6.7

Dimensions – inch (mm) Weight – Ibs (kg)

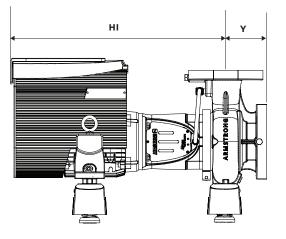
• Tolerance of ±0.125" (±3 mm) should be used

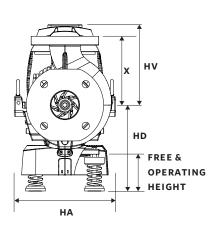
• For exact installation, data please write factory for certified dimensions

SUBMITTAL 1505H-001.5 Design Envelope 4200н End suction

4

STANDARD





SEISMIC MOUNT OPTION

TORONTO +1 416 755 2291

BUFFALO +1 716 693 8813

DROITWICH SPA +44 8444 145 145

MANCHESTER +44 8444 145 145

BANGALORE +91 80 4906 3555

SHANGHAI +86 21 5237 0909

são paulo +55 11 4785 1330

LYON +33 4 26 83 78 74

dubai +971 4 887 6775

MANNHEIM +49 621 3999 9858

.49 02. 9999 9090

JIMBOLIA +40 256 360 030 ARMSTRONG FLUID TECHNOLOGY ESTABLISHED 1934

ARMSTRONGFLUIDTECHNOLOGY.COM

