

# DESIGN ENVELOPE 4200H END SUCTION

2×1.5×5 (40-125) | 1505-010.0 | SUBMITTAL

Armstrong seal reference number

☐ c1 (a)

☐ Others: \_\_\_

File No: 103.5417

Date: MARCH 25, 2021

Supersedes: 103.5417

Date: AUGUST 19, 2019

Job:	R	Representative:		
		Order No:	Date:	
Engineer: Subr		submitted by:	Date:	
		Approved by:	Date:	
PUMP DESIGN DATA		DEPM MOTOR AND O	CONTROL DATA	
No. of pumps:	Tag:	НР:	10	
Capacity:USgpm (L/s)			4500	
Liquid:			TEFC	
Temperature: °F (°C)	Specific gravity:	Volts:		
Suction: 2" (50 mm)	Discharge: 1.5" (40 mm)	•	3	
UL STD 778 & CSA STD C22.2 NO.108 certified		Efficiency:	IE5	
Test report is supplied with each pump		Protocol (standard):	$\square$ BACNet <sup>TM</sup> MS/TP $\square$ BACNet <sup>TM</sup> TCP/IP	
			☐ Modbus RTU	
MATERIALS OF CONSTRUCTION		Control enclosure:	☐ Indoor – UL TYPE 12	
MATERIALS OF CONSTRUCTION  ANSI 125  CONSTRUCTION: LPDESF		Fused disconnect switch:	Consult factory	
			Integrated filter designed to meet EN61800-3	
E-coated ductile iron A536 Gr	65-45-12, stainless fitted	Harmonic suppression:	Equivalent: 5% Ac line reactor - Supporting IEEE 519-1992 requirement:	
CONSTRUCTION: HPDESF E-coated ductile iron A536 Gr 120-90-2, stainless fitted		Cooling:	Fan-cooled, surface cooling	
		٠ :	-10°C to +45°C up to 1000 meters above sea level (+14°F to +113°F, 3300 ft)	
MAXIMUM PUMP OPERATIN	IG CONDITIONS	Analog ı/o:	Two inputs, one output. Output can be configured for voltage or current	
☐ ANSI 125 175 psig at 150°F (12 bar at 65°C) 100 psig at 300°F (7 bar at 150°C)		Digital ı/o:	Two inputs, two outputs. Outputs can be configured as inputs	
_	.)	Relay outputs:	Two programmable	
<ul> <li>□ ANSI 250</li> <li>375 psig at 150°F (26 bar at 65°C)</li> <li>260 psig at 300°F (21 bar at 150°C)</li> </ul>		Communication port:	1-RS485	
		simulation of the system wide	** If supplied with the system electrical details, Armstrong will run a computer simulation of the system wide harmonics. If system harmonic levels are exceeded Armstrong can also recommend additional harmonic mitigation and the costs for such mitigation.	
MECHANICAL SEAL DESIGN	DATA	•		
See file no. 43.50 for standard mechanical seal details as		FLOW READOUT ACC	URACY	
indicated below		The Design Envelope mo	The Design Envelope model selected will provide flow reading	

on the controls local keypad & digitally for the BMS. The model

readout will be factory tested to ensure ±5% accuracy.

2

# **OPTIONS**

# SENSORLESS BUNDLE (STANDARD)



Operation of pump without a remote sensor. Includes:

- Sensorless control
- Flow readout
- Constant flow
- Constant pressure

Minimum system pressure to be maintained ft (m)

\* If minimum maintained system pressure is not known: Default to 40% of design head

## □ PARALLEL SENSORLESS



Operation of multiple pumps without a remote sensor

Minimum system pressure to be maintained ft (m)

\* If minimum maintained system pressure is not known: Default to 40% of design head

## ☐ ENERGY PERFORMANCE BUNDLE



Provides energy savings on oversized systems by adjusting pump parameters to on-site conditions. Includes:

- Auto-flow balancing Automatically determines control curve between design flow at on-site system head, and minimum (zerohead) flow for energy savings
- Maximum flow control Limits flow rate to pre-set maximum for potential energy savings

Maximum flow rate gpm (L/s)

# ☐ PROTECTION BUNDLE



Protects other flow sensitive equipment by setting limits of pump operation. Includes:

- Minimum flow control Attempts to maintain flow rate to pre-set minimum to protect equipment in system
- Bypass valve control Actuates a bypass valve to protect flow sensitive equipment if pre-set minimum flow rate is reached

Minimum flow rate gpm (L/s)

## □ DUAL SEASON SETUP



Pre-sets heating and cooling parameters for pumps in 2-pipe systems

#### Cooling

Cooling		
Duty point	gpm (L/s) at	ft (m)
Minimum system	m pressure to be maint	ained
	ft (m)	
Heating		
Duty point	gpm (L/s) at	ft (m)
Minimum system	m pressure to be maint	ained
	ft (m)	

## **OPTIONAL SERVICES**

#### **ON-SITE PUMP COMMISSIONING**



# **PUMP MANAGER**



Online service for sustained pump performance and enhanced reliability.

Available in 3 or 5 year terms

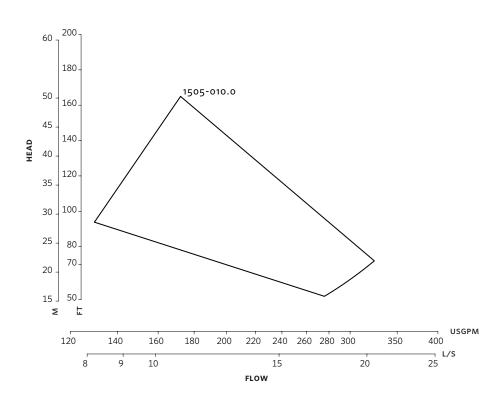
- \* Requires an internet connection to be provided by building
- \* Includes an extended warranty for parts and labour (wearable parts excluded)

<sup>\*</sup>Only available if sensorless bundle is enabled

<sup>\*</sup>Available in single pump operation only

<sup>\*</sup>Only available if sensorless bundle is enabled

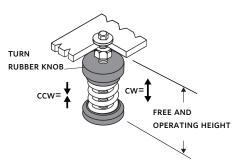
<sup>\*</sup>Available in single pump operation only



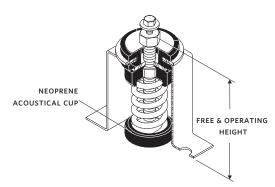
Performance curves are for reference only.

Confirm current performance data with Armstrong ADEPT Quote or ADEPT Select selection software.

## STANDARD



## SEISMIC MOUNT OPTION



NOTE

All springs have additional travel to solid equal to 50% of the rated deflection.

## **DIMENSION DATA**

#### STANDARD

**Size:** 2×1.5×5

**HP:** 10

**RPM:** 4500

**HA:** 13.31(338)

**HD:** 8.75 (222)

**HI:** 24.35 (618)

**HV:** 10.18 (259)

**x:** 7.00 (178)

**y:** 4.00 (102)

Free & operating

height: 3.75 (95)

Weight: 110 (50.0)

#### SPRING DATA

Rated Capacity per spring lbs (kgs): 113 (51.0)

**Rated Deflection** 

inch (mm): 1.00 (25)

**Mount Constant** 

lbs/in (kg/mm): 113 (2.0)

## SEISMIC MOUNT OPTION

**2E:** 10.50 (267)

**F:** 4.00 (102)

**G:** 6.00 (152)

**H:** 0.50 (12)

**HA:** 12.75 (324)

**HD:** 10.00 (254) **N:** 9.91 (252)

Free & operating 5.00 (127)

height:

Max. horizontal 3.2

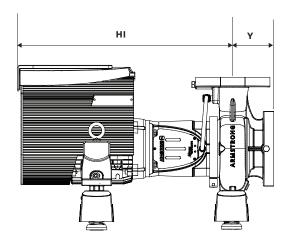
static G rating:

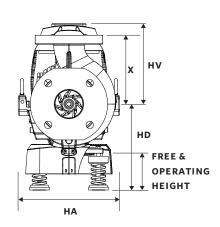
Dimensions - inch (mm) Weight - lbs (kg)

- Tolerance of ±0.125" (±3 mm) should be used
- For exact installation, data please write factory for certified dimensions

4

## STANDARD





# SEISMIC MOUNT OPTION



+1 416 755 2291

# BUFFALO

+1 716 693 8813

#### BIRMINGHAM

+44 (0) 8444 145 145

## MANCHESTER

+44 (0) 8444 145 145

# BANGALORE

+91 (0) 80 4906 3555

# SHANGHAI

+86 (0) 21 5237 0909

#### SÃO PAULO

+55 11 4785 1330

## LYON

+33 (0) 420 102 625

## DUBAI

+971 4 887 6775

## MANNHEIM

+49 (0) 621 3999 9858

