

2

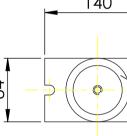
3

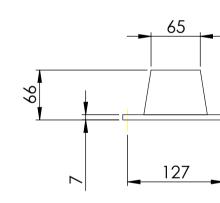
4

1

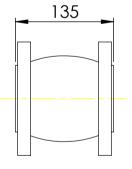
		FLC	PUMP	SET	VESSEL	WORKING	TEST		
PUMP	MOTOR	AMPS	WEIGHT	WEIGHT	SIZE	PRESSURE	PRESSURE	STARTING	L
SIZE	KW	3x415W	KGS	KGS	LTRS	MAX BAR	MAX. BAR	CURRENT	MM
SV3301	3	6.6	70	341	60	2.4	24	16	857
SV3302-2	4	8.5	78	357	60	3.4	24	20	936
SV3302-1	4	8.5	78	357	60	4	24	20	936

ANTI-VIBRATION MOUNTINGS OPTIONAL ONLY SUPPLIED WHEN ORDERED(4-PER SET K2092/10)





FLEXIBLE CONNECTORS OPTIONAL ONLY SUPPLIED WHEN ORDERED (2-PER SHEET)



NOTE:-

- 1) MAIN POWER SUPPLY TO PANEL MUST BE SIZED TO COVER ALL PUMPS RUNNING AT THE SAME TIME
- 2) LARGE STORAGE VESSELS, IF ORDERED, WILL BE SUPPLIED LOOSE FOR POSITIONING FOR CLIENT TO SUIT THE AVAILABLE FLOOR SPACE. CLIENT IS TO PROVIDE A CONNECTION FROM THE VESSEL TO THE DELIVERY PIPEWORK ADJACENT TO THE SET ISOLATING AND DRAIN VALVES SHOULD BE FITTED IN THIS CONNECTION
- 3) 60 LT TANK WILL BE SUPPLIED LOOSE AND SHOULD BE ASSEMBLED ON SITE
- 4) FLANGES ARE AVAILABLE BOTH IN 16 & 25 BAR VERSION
- 5) FOR STANCHION SELECT DRAWING NO. <u>PK14967</u>

PART No. JOB No. DESIGN No. LAST MODIFICATION DETAILS PROPRIETARY AND CONFIDENTIAL PATTERN No. THIS DRAWING IS THE PRIVATE AND CONFIDENTIAL PROPERTY OF ARMSTRONG. ALL COPYRIGHT, MANUFACTURING AND SALES RIGHTS RESERVED. FILE NAME FINISH THIRD ANGLE PROJECTION REV: DATE: -DRN BY: -CHECKED BY: -APP. BY: -7 5 6 8 9

12

떹

┺┹

DETAIL A SCALE 1 : 4

(15)

(14)

23

໌13 ຼີ

		10
IF	IN	DOUBT ASK

ITEM NO	DESCRIPTION	NO. OFF				
1	BASE PLATE	1				
2	BOLT - M12	12				
3	WASHER - M12	12				
4	CAGE NUT - M12	12				
5	VMS PUMP	3				
6	SUCTION/DISCHARGE MANIFOLD ASSY	2				
7	ISOLATING VALVE 2 1/2"	6				
8	NRV 2 1/2"	3				
9	SUPPORT RIB	1				
10	STANCHION	1				
11	PRESSURE TRANSDUCER	1				
12	PRESSURE GAUGE	1				
13	FEMALE CROSS 1/2"	1				
14	ISOLATING VALVE 1/2"	1				
15	AIR VENT 1/4"	1				
16	CONTROL PANEL	1				
17	1/2" NIPPLE	3				
18	1/2" x 1/4" REDUCING BUSH	3				
19	BOLT - M10	9				
20	WASHER - M10	9				
21	NUT - M10	3				
22	CAGE NUT - M10	6				
23	1/2" T	1				
24	END CAP	2				
FASTENERS FOR PN16						
25	BOLT - M16	12				
26	WASHER - M16	72				
27	NUT - M16	60				
28	STUD - M16x44	36				
29	STUD - M16x59	12				
	FASTENERS FOR PN25	-				
25	BOLT - M16	24				
26	WASHER - M16	144				
27	NUT - M16	120				
28	STUD - M16x54	72				
29	STUD - M16x69	24				
30	GASKET - 65NB	6				
31	SPACER PIECE - 65NB	3				

12

11

	UNLESS OTHERWISE SPECIFIED:		NAME	DATE						
	DIMENSIONS ARE IN mm	DRAWN	PRAKASH	03/03/08		A RI	MSTRO			
	WELD SYMBOLS TO BS 499 SURFACE FINISH SHOWN IN um.	CHECKED								
		Q.A.			TITLE					
0.	TO TOLERANCE ± 0.3	MFG APPR.				6800 HMP SERIES				
	DIMENSIONING AND TOLERANCING PER: BS 308	ENG APPR.			3PUMP SV33					
		COMMENTS:								
	MATERIAL			SIZE	DRG. NO. PX10750			REV		
	MATERIAL SPEC.									
		DO NOT		٩LE	A1		FX10730		B	
	DRAWING RELEASE	LEVEL:		SCA	LE: 1:8	WEIGHT: KG	SHEET	1 OF 1		
	10	11				12		12		