

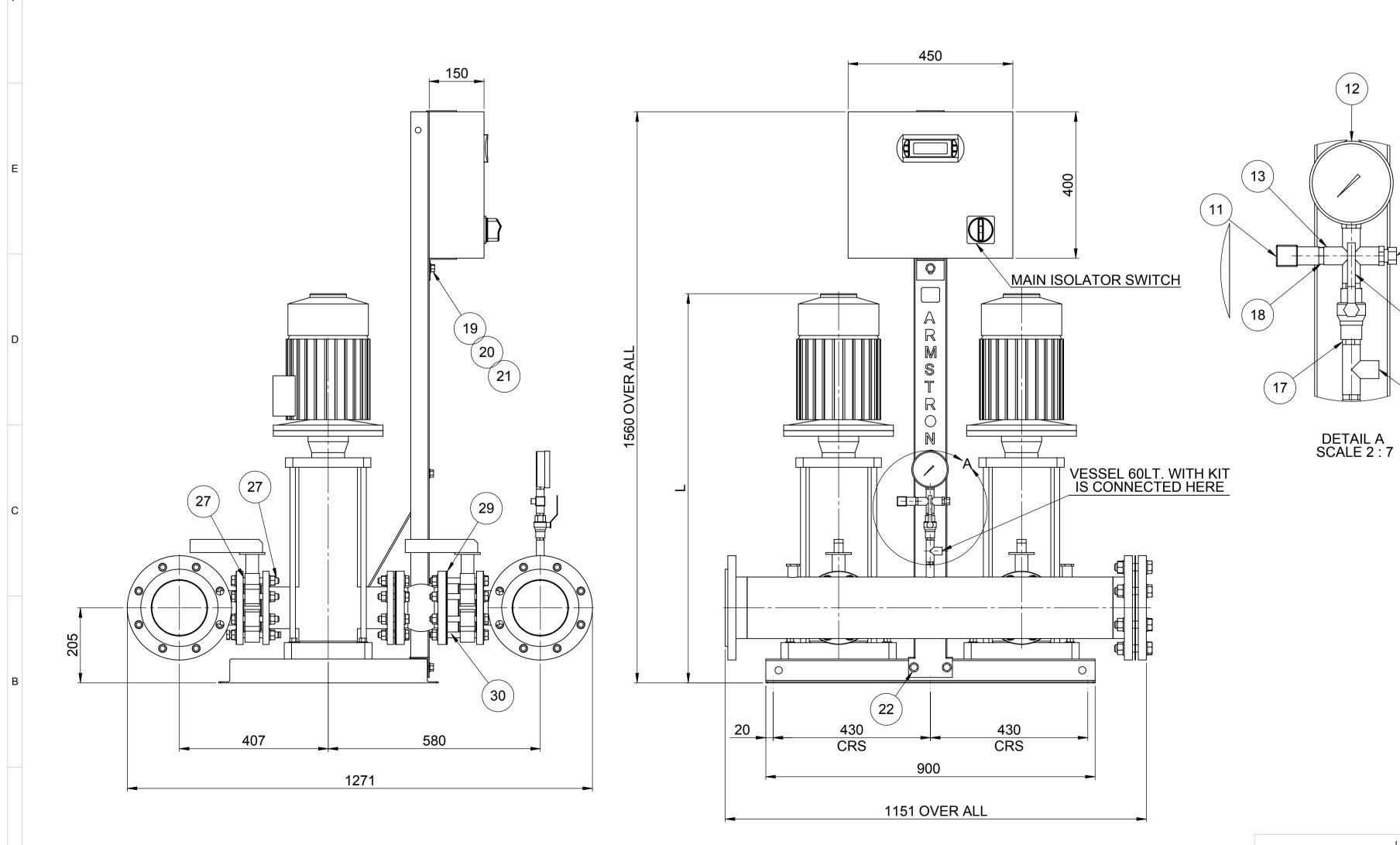
		FLC	PUMP	SET	VESSEL	WORKING	TEST		
PUMP	MOTOR	AMPS	WEIGHT	WEIGHT	SIZE	PRESSURE	PRESSURE	STARTING	L
SIZE	KW	3x415W	KGS	KGS	LTRS	MAX BAR	MAX BAR	CURRENT	MM
SV4601	4	8.5	80	370	60	2.6	24	20	901

ITEM NO

2

UNLESS OTHERWISE SPECIFIED:

DIMENSIONS ARE IN mm



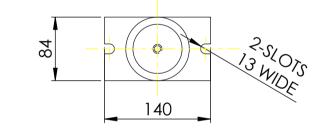
6 HOLES OF Ø 12

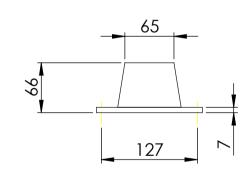
150NB MANIFOLD DELIVERY SIDE

150NB MANIFOLD SUCTION SIDE

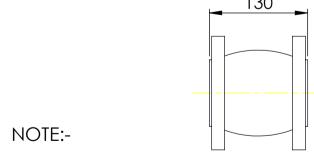
574

ANTI-VIBRATION MOUNTINGS OPTIONAL ONLY SUPPLIED WHEN ORDERED (6-PER SET K2092/10)





FLEXIBLE CONNECTORS OPTIONAL ONLY SUPPLIED WHEN ORDERED (2-PER SHEET)



- 1) MAIN POWER SUPPLY TO PANEL MUST BE SIZED TO COVER ALL PUMPS RUNNING AT THE SAME TIME
- 2) LARGE STORAGE VESSELS, IF ORDERED, WILL BE SUPPLIED LOOSE FOR POSITIONING FOR CLIENT TO SUIT THE AVAILABLE FLOOR SPACE.
  CLIENT IS TO PROVIDE A CONNECTION FROM THE VESSEL TO THE DELIVERY PIPEWORK ADJACENT TO THE SET ISOLATING AND DRAIN VALVES SHOULD BE FITTED IN THIS CONNECTION
- 3) 60 Lt TANK WILL BE SUPPLIED LOOSE AND SHOULD BE ASSEMBLED ON SITE
- 4) FLANGES ARE AVAILABLE BOTH IN 16 & 25 BAR VERSION
- 5) FOR STANCHTION SELECTION USE DRAWING NO. PK14967

PART No.

4	CAGE NUT - M12	8							
5	VMS PUMP	2							
6	SUCTION/DISCHARGE MANIFOLD ASSY	2							
7	ISOLATING VALVE 3"	4							
8	NRV 3"	2							
9	SUPPORT RIB	1							
10	STANCHION	1							
11	PRESSURE TRANSDUCER	1							
12	PRESSURE GAUGE	1							
13	FEMALE CROSS 1/2"	1							
14	ISOLATING VALVE 1/2"	1							
15	AIR VENT 1/4"	1							
16	CONTROL PANEL	1							
17	1/2" NIPPLE	3							
18	1/2" x 1/4" REDUCING BUSH	3							
19	BOLT - M10	9							
20	WASHER - M10	9							
21	NUT - M10	3							
22	CAGE NUT - M10	6							
23	1/2" T	1							
FASTENERS FOR PN16									
24	BOLT - M16	16							
25	WASHER - M16	96							
26	NUT - M16	80							
27	STUD - M16x54	48							
28	STUD - M16x74	16							
FASTENERS FOR PN25									
24	BOLT - M16	16							
25	WASHER - M16	96							
26	NUT - M16	80							
27	STUD - M16x74	48							
28	STUD - M16x84	16							
29	GASKET - 80NB	4							
30	SPACER PIECE - 80NB	2							

DESCRIPTION

**BASE PLATE** BOLT - M12

WASHER - M12

NO. OFF

8

8

JOB No. WELD SYMBOLS TO BS 499 SURFACE FINISH SHOWN IN um. CHECKED DESIGN No. MACHINE WHERE SHOWN Q.A.
TO TOLERANCE ± 0.3 LAST MODIFICATION DETAILS PROPRIETARY AND CONFIDENTIAL PATTERN No. THIS DRAWING IS THE PRIVATE AND CONFIDENTIAL PROPERTY OF ARMSTRONG. ALL COPYRIGHT, MANUFACTURING AND SALES RIGHTS RESERVED. FILE NAME BS 308 FINISH THIRD ANGLE PROJECTION

DRN BY:

CHECKED BY: -

6800 HMP SERIES 2PUMP SV46

PX10756 DO NOT SCALE A1 SCALE: 1:8 WEIGHT: KG SHEET 1 OF 1 DRAWING RELEASE LEVEL: 11