

A

1

2

3

4

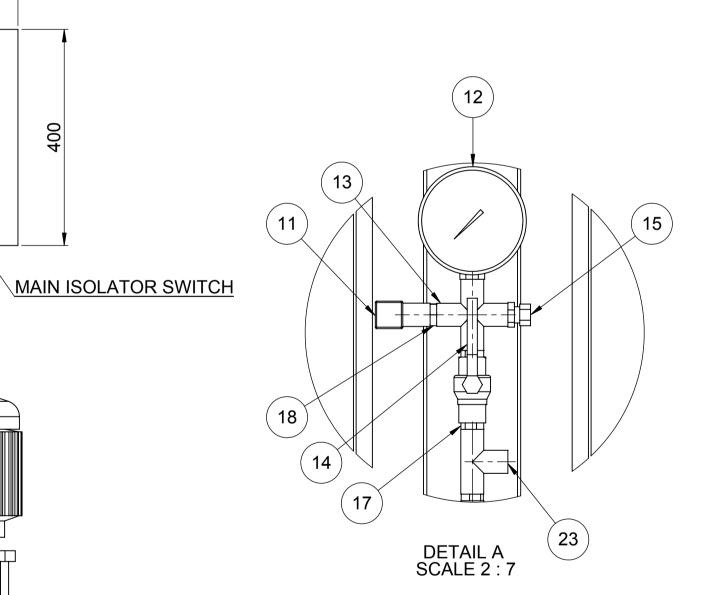
5

0

REMOVE BURRS AND SHARP EDGES

6

Г			FLC	PUMP	SET	VESSEL	WORKING	TEST				
	PUMP	MOTOR	AMPS	WEIGHT	WEIGHT	SIZE	PRESSURE	PRESSURE	STARTING	L	А	В
	SIZE	KW	3x415W	KGS	KGS	LTRS	MAX BAR	MAX BAR	CURRENT	MM	MM	ΜM
	SV0402	0.55	1.5	17.5	78	60	2	24	4	559	219	251
	SV0403	0.55	1.5	18.5	80	60	2.9	24	4	606	219	251
	SV0404	0.75	1.9	21	85	60	3.9	24	6	636	219	251
	SV0405	1.1	2.6	22	87	60	4.9	24	6	698	219	251
	SV0406	1.1	2.6	22.5	88	60	5.9	24	6	723	219	251
	SV0407	1.1	2.6	23	89	60	6.9	24	6	748	219	251
	SV0408	1.5	3.6	29.5	102	60	1.8	24	6	783	219	251
	SV0409	1.5	3.6	30	103	60	8.8	24	6	808	219	251
	SV0411	2.2	5	32	107	60	10.8	24	10	858	219	251
	SV0413	2.2	5	33	109	60	12.8	24	10	908	219	251
	SV0414	3	6.6	39	121	60	13.8	24	16	983	219	251



6

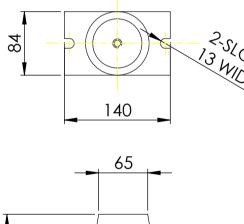
VESSEL 60LT. WITH KIT IS CONNECTED HERE

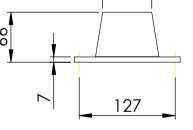
10

24

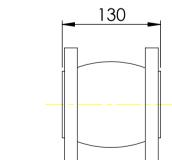
 $\mathbf{a}^{\mathbf{O}}$

ANTI-VIBRATION MOUNTINGS OPTIONAL ONLY SUPPLIED WHEN ORDERED(4-PER SET K2092/10)





FLEXIBLE CONNECTORS OPTIONAL ONLY SUPPLIED WHEN ORDERED (2-PER SHEET)



NOTE:-

- MAIN POWER SUPPLY TO PANEL MUST BE SIZED TO COVER ALL PUMPS RUNNING AT THE SAME TIME
- 2) LARGE STORAGE VESSELS, IF ORDERED, WILL BE SUPPLIED LOOSE FOR POSITIONING FOR CLIENT TO SUIT THE AVAILABLE FLOOR SPACE. CLIENT IS TO PROVIDE A CONNECTION FROM THE VESSEL TO THE DELIVERY PIPEWORK ADJACENT TO THE SET ISOLATING AND DRAIN VALVES SHOULD BE FITTED IN THIS CONNECTION
- 3) 60 L† TANK WILL BE SUPPLIED LOOSE AND SHOULD BE ASSEMBLED ON SITE
- 4) FLANGES ARE AVAILABLE BOTH IN 16 & 25 BAR VERSION
- 5) FOR STANCHTION SELECTION USE DRAWING NO. PK14967

	7		Q		0		10			11			12	
REV:	DATE: -	DRN BY: -	CHECKED BY: -	APP. BY: -	PROJECTION		DRAWING RELEASE	LEVEL:		SC	CALE: 1:7	WEIGHT: KG	SHEE	T 1 OI
-					SALES RIGHTS RESERVED.		MATERIAL SPEC.	DO NO	DO NOT SCALE A1		PX10736	36	E	
-					ARMSTRONG.ALL COPYRIGHT, MANUFACTURING AND	FINISH				SIZ	E DRG.			R
-					THIS DRAWING IS THE PRIVATE AND CONFIDENTIAL PROPERTY OF	FILE NAME	BS 308	COMMENTS:						
							DIMENSIONING AND TOLERANCING PER:	ENG APPR.				2PUMP S	5V04	
		LAST MODIFICA	TION DETAILS		PROPRIETARY AND CONFIDENTIAL	PATTERN No.	TO TOLERANCE ± 0.3	MFG APPR.				6800 HMP SERIES		
						DESIGN No.		Q.A.		TIT	LE:			
						JOB No.	WELD SYMBOLS TO BS 499 SURFACE FINISH SHOWN IN um.	CHECKED						
							DIMENSIONS ARE IN mm	DRAWN	PRAKASH	01/03/08	AR	MSTRO		
						PART No.	UNLESS OTHERWISE SPECIFIED:		NAME	DATE				

10 IF IN DOUBT ASK 11

12

ITEM NO	DESCRIPTION	NO. OFF
1	BASE PLATE	1
2	BOLT - M12	8
3	WASHER - M12	8
4	CAGE NUT - M12	8
5	VMS PUMP	2
6	SUCTION/DISCHARGE MANIFOLD ASSY	2
7	ISOLATING VALVE 1 1/4"	4
8	NRV 1 1/4"	2
9	SUPPORT RIB	1
10	STANCHION	1
11	PRESSURE TRANSDUCER	1
12	PRESSURE GAUGE	1
13	FEMALE CROSS 1/2"	1
14	ISOLATING VALVE 1/2"	1
15	AIR VENT 1/4"	1
16	CONTROL PANEL	1
17	1/2" NIPPLE	3
18	1/2" x 1/4" REDUCING BUSH	3
19	BOLT - M10	9
20	WASHER - M10	9
21	NUT - M10	3
22	CAGE NUT - M10	6
23	1/2" T	1
24	END CAP	2