High efficiency pumps with LED display, electronically controlled and protected against condensation

HEP Optimo Geo series, G1 product group





Insulation shell with installation lengt 180 mm included in delivery.





TECHNICAL DATA

Rate of flow: up to 3.6 m^{3/}h
Pressure head: 4 m/6 m
Control range: 4-20 W/5-37 W
Media temperature: -15 °C to +110 °C
Installation length: 130 and 180 mm
Threaded connection: 1", 1½" and 2"
Protection class: IP 42

Protection class: IP 42 Insulation class: F Nominal pressure: PN 10

Control: $\Delta pc + \Delta pv + fixed rpm$

EEI: ≤ 0,17 HEP Optimo Geo XX-4.0 GXXX ≤ 0,18 HEP Optimo Geo XX-6.0 GXXX

PRODUCT FEATURES

- potted motor
- manual start-up feature
- smooth running
- very low energy consumption
- integrated night economy fea-
- air-vent screwLED display
- convenient operation
- space-saving axially integrated terminal box
- automatic adjustment to pressure conditions
- cataphoretic coated pump housing
- pre-mounted, screwable angle entry-plug
- compact design

USE

The electronically controlled HEP Optimo Geo high efficiency wet rotor circulators with LED display and permanent magnet technology are designed for use in heating and cold water circulation systems with variable or constant rate of flow. The motor integrity offers a sealed winding protection from ingress of condensation. The cataphoretic coated pump housing is stainless.

mode of operation $\Delta \textbf{p}$ control in heating systems

When thermostatic valves in systems with a long main supply heating pipe (likely for radiator systems) close, the total flow drops. This results in lower pipe resistance in this main pipe, which means the pump has to create lower head. Using proportional pressure mode (\not) is the preferred setting for such heating systems, as here the pump decreases head at lower flow.

If the main supply heating pipe has not to be taken into consideration, because it is short or has its own pump (likely for underfloor heating systems with in mixing units integrated pumps), the best mode to use is constant pressure mode (\sqsubseteq). In such heating systems, it is important always to have constant pressure for the radiators or ufh-circuits, as the pressure loss in the main pipe is not considered and all other consumers are installed in parallel, which does not influence the maximum pressure loss.

MAIN AREAS OF USE

Heating, air-conditioning and industry systems as

- dual pipe system
- underfloor heating
- boiler/primary circuit
- storage charging circuit
- solar systems and heating pumps

MATERIALS

Component	Material	Material no.
Pump housing	Grey-cast iron	0.6020
Impeller	Polyamide (PA - GF 35)	
Shaft	Ceramic	
Bearing	Ceramic	
Bearing plate	Stainless steel	1.4301
Can	Stainless steel	1.4301

FLOW MEDIA

- heating water as per VDI 2035
- pure, thin, non-aggressive and non-explosive, mineral oil-free media without solid or long-fibre components
- media with a max. viscosity of 10 mm²/s
- operating data must be checked above 20% glycol

TEMPERATURE RANGE

Ambient temperature: $0 \, ^{\circ}\text{C} \text{ to } +40 \, ^{\circ}\text{C}$ Temperature class: TF 110 Media temperature: $-15 \, ^{\circ}\text{C} \text{ to } +110 \, ^{\circ}\text{C}$

AMBIENT TEMPERATURE

To avoid condensation forming in the terminal box and stator, the media temperature must always be the same or higher than the ambient temperature.

Ambient temp.	Media temp. min.	Media temp. max.
0	2	110
10	10	110
20	20	110
30	30	95
35	35	90
40	40	70

MOTOR PROTECTION

External motor protection is not required.

INTEGRATED NIGHT ECONOMY FEATURE

When the automatic night economy feature is activated, the circulation pump switches between normal mode and economy mode (characteristic curve MIN). The flow temperature is detected by a temperature sensor, the pump reacts accordingly. For this, it is necessary for the circulation pump to be installed in flow.

MINIMUM INFLOW PRESSURE

Please determine the minimum inflow pressure for corresponding temperature from the following table.

Media temperature	< 75 °C	> 90 °C
Minimum inflow pressure	0.05 bar	0.28 bar

SOUND PRESSURE LEVEL

The sound pressure level is < 45 dB (A).

CHOICE OF CONTROL CHARACTERISTIC

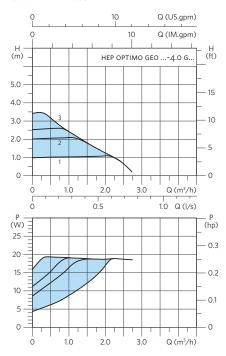
You can set 3 different control modes via the potentiometer on the axial terminal box. Proportional pressure (\not L), fixed speed (\not L) and constant pressure (\not L) can be adjusted continuously variable. The display indicates power consumption in [W] watts. Once the potentiometer is turned, the flashing display first indicates mode of operation and value of set head in [m] meters. If not further turned the display shows the value of power consumption (Watt) and the symbol of of the control mode permanently.

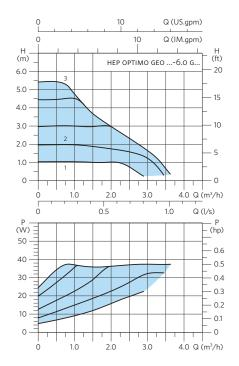


TECHNICAL DATA

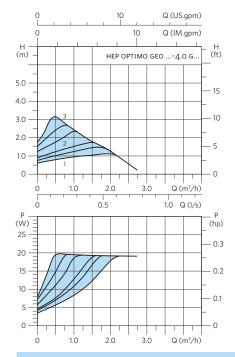
ТҮРЕ	CONNECTION PIPE	THREADED CONNECTION	INSTALLATION LENGTH (MM)	VOLTAGE / FREQUENCY	P1 (W)	I _{MAX} (A)	NET-WEIGHT (KG)	PRODUCT NO.	EEI
HEP OPTIMO GEO 25-4.0 G180	1"	1½"	180	230 V 50/60 HZ	4 20	0,26	2,8	0623-34204.8-71	≤ 0,17
НЕР ОРТІМО GEO 25-6.0 G180	1"	1½"	180	230 V 50/60 HZ	5 37	0,41	2,8	0623-34206.8-71	≤ 0,18
НЕР ОРТІМО GEO 30-4.0 G180	11/4"	2"	180	230 V 50/60 HZ	4 20	0,26	2,9	0624-34204.8-71	≤ 0,17
НЕР ОРТІМО GEO 30-6.0 G180	11/4"	2"	180	230 V 50/60 HZ	5 37	0,41	2,9	0624-34206.8-71	≤ 0,18
HEP OPTIMO GEO 15-4.0 G130	1/2"	1"	130	230 V 50/60 HZ	4 20	0,26	2,4	0621-34004.8-71	≤ 0,17
НЕР ОРТІМО GEO 15-6.0 G130	1/2"	1"	130	230 V 50/60 HZ	5 37	0,41	2,4	0621-34006.8-71	≤ 0,18
HEP OPTIMO GEO 20-4.0 G130	3/4"	11/4"	130	230 V 50/60 HZ	4 20	0,26	2,5	0622-34004.8-71	≤ 0,17
НЕР ОРТІМО GEO 20-6.0 G130	3/4"	11/4"	130	230 V 50/60 HZ	5 37	0,41	2,5	0622-34006.8-71	≤ 0,18
HEP OPTIMO GEO 25-4.0 G130	1"	1½"	130	230 V 50/60 HZ	4 20	0,26	2,6	0623-34004.8-71	≤ 0,17
НЕР ОРТІМО GEO 25-6.0 G130	1"	1½"	130	230 V 50/60 HZ	5 37	0,41	2,6	0623-34006.8-71	≤ 0,18

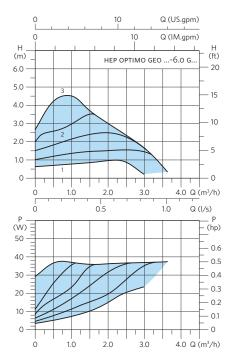
CONSTANT PRESSURE





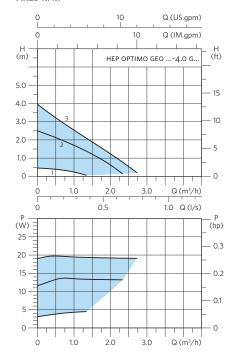
PROPORTIONAL PRESSURE

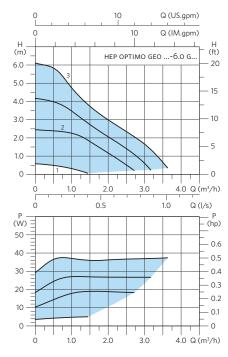




High efficiency pumps with LED display, electronically controlled and protected against condensation HEP Optimo Geo series, G1 product group

FIXED RPM

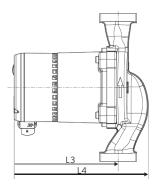


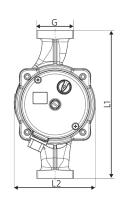


DIMENSIONS

TYPE	L1 (MM)	L2 (MM)	L3 (MM)	L4 (MM)
HEP OPTIMO GEO	130/180	98	127	163

DIMENSION ILLUSTRATION







TORONTO, CANADA

+1 416 755 2291

BUFFALO, USA

+1 716 693 8813

SÃO PAULO, BRAZIL

+55 (11) 4781 5500

BIRMINGHAM, UK

+44 (0) 8444 145 145

MANCHESTER, UK

+44 (0) 8444 145 145

LYON, FRANCE

+33 (0) 420 102 625

MANNHEIM, GERMANY

+49 (0) 621 3999 9858

DUBAI, UAE

+971 4 8876775

BANGALORE, INDIA

+91 (0) 80 4906 3555

SHANGHAI, CHINA

+86 (0) 21 3756 6696

ARMSTRONG FLUID TECHNOLOGY ESTABLISHED 1934

ARMSTRONGFLUIDTECHNOLOGY.COM



FILE NO.: 11.268EU SUPERSEDES: NEW DATE: DEC. 09, 2018 DATE: NEW