High efficiency pumps with stainless steel housing, Olectronically controlled

HEP Optimo Basic (N) series, T1 product group









BEST



TECHNICAL DATA

up to $3.6 \,\mathrm{m}^3/\mathrm{h}$ Rate of flow: Pressure head: 4 m/6 m 4-20 W/5-37 W Control range: Media temperature: +2 °C to +110 °C Installation length: 130, 150 and 180 mm

Threaded connection: 1", 11/2" and 2" Protection class: IP 42 Insulation class: Nominal pressure: PN 10

Control: $\Delta pc + \Delta pv + fixed rpm$

≤ 0.17 HEP Optimo Basic XX-4.0 NXXX EEI: ≤ 0.18 HEP Optimo Basic XX-6.0 NXXX

PRODUCT FEATURES

- manual start-up feature
- smooth running
- very low energy consumption
- integrated night economy feature stainless steel pump housing
- · air-vent screw
- convenient operation
- · space-saving axially integrated terminal box
- automatic adjustment to pressure
- conditions
- pre-mounted cable (1 m)
- · compact design

USE

The electronically controlled HEP Optimo (N) high efficiency wet rotorcirculators with LED display and permanent magnet technology are designed for use in heating and solar systems as well as drinking water systems with variable or constant rate of flow.

mode of operation $\Delta {\rm P}$ control in heating systems

When thermostatic valves in systems with a long main supply heating pipe (likely for radiator systems) close, the total flow drops. This results in lower pipe resistance in this main pipe, which means the pump has preferred setting for such heating systems, as here the pump decreases head at lower flow.

If the main supply heating pipe has not to be taken into consideration, because it is short or has its own pump (likely for underfloor heating systems with in mixing units integrated pumps or drinking water systems), the best mode to use is constant pressure mode CP (\sqsubseteq). In such heating systems, it is important always to have constant pressure for the radiators or ufh-circuits, as the pressure loss in the main pipe is not considered and all other consumers are installed in parallel, which does not influence the maximum pressure loss.

CONTROL MODES FOR USE IN SOLAR SYSTEMS

As a rule, solar systems are designed for constant flow. High differential pressure at low flow is required. The fixed speed mode () is recommended for this. With this setting, the pump generates the highest possible differential pressure.

In the case of solar systems with a variable flow rate, the setting "Constant pressure" () can alternatively be selected. Here, the differential pressure is kept constant regardless of the respective hydraulic situation of the

The "Proportional pressure" (∠) control mode may only be selected if the solar pump is used in a heating system with thermostatic valves.

Important: High efficiency pumps with electronically commutated motor (ECM) and integrated automatic control - such as the HEP Optimo - cannot be operated via external controls, which control pumps via wave packet or leading edge control. The Armstrong series HEP BB2 is recommended for such cases.

MAIN AREAS OF USE

drinking water systems with fixed speed mode (Display indicates

MATERIALS

Component	Material	Material no.
Pump housing	Stainless steel	1.4308
Impeller	Polyamide (PA - GF 35)	
Shaft	Ceramic	
Bearing	Ceramic	
Bearing plate	Stainless steel	1.4301
Can	Stainless steel	1.4301

FLOW MEDIA

- drinking water up to a temperature of 65 °C and a degree of hardness of 14 °dH (temporary hardness)
- heating water as per VDI 2035
- pure, thin, non-aggressive and non-explosive, mineral oil-free media without solid or long-fibre components
- media with a max. viscosity of 10 mm²/s
- operating data must be checked above 20 % glycol

TEMPERATURE RANGE

0 °C to +40 °C Ambient temperature: Temperature class: TF 110

Media temperature: +2 °C to +110 °C

AMBIENT TEMPERATURE

To avoid condensation forming in the terminal box and stator, the media temperature must always be the same or higher than the ambient

Ambient temp.	Media temp. min.	Media temp. max.		
0	2	95		
10	10	95		
20	20	95		
30	30	95		
35	35	90		
40	40	70		

MOTOR PROTECTION

External motor protection is not required.

INTEGRATED NIGHT ECONOMY FEATURE

When the automatic night economy feature is activated, the circulation pump switches between normal mode and economy mode (characteristic curve MIN). The flow temperature is detected by a temperature sensor, the pump reacts accordingly. For this, it is necessary for the circulation pump to be installed in flow.

MINIMUM INFLOW PRESSURE

Please determine the minimum inflow pressure for corresponding temperature from the following table.

Media temperature	< 75 °C	> 90 °C	
Minimum inflow pressure	0.05 bar	0.28 bar	

SOUND PRESSURE LEVEL

The sound pressure level is < 45 dB (A).

CHOICE OF CONTROL CHARACTERISTIC

You can set 3 different control modes via the potentiometer on the axial terminal box. Proportional pressure (∠), fixed speed (🛋) and constant pressure (**L**) can be adjusted continuously variable.



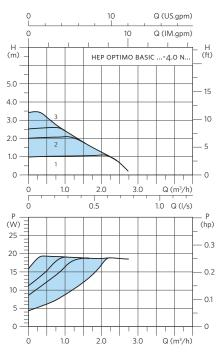
High efficiency pumps with stainless steel housing, electronically controlled

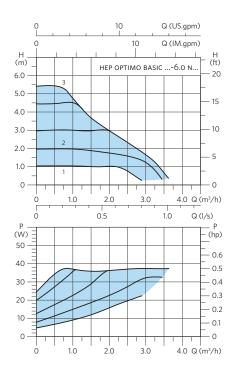
HEP Optimo Basic (N) series, T1 product group

TECHNICAL DATA

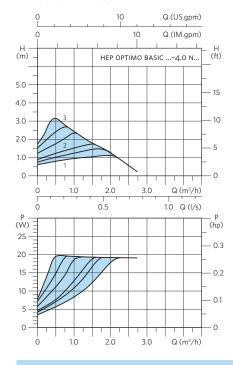
Түре	CONNECTION PIPE	THREADED CONNECTION	INSTALLATION LENGTH (MM)	VOLTAGE / FREQUENCY	P1 (W)	I _{MAX} (A)	NET-WEIGHT (KG)	PRODUCT NO.	EEI
HEP OPTIMO BASIC 25-4.0 N180	1"	1½"	180	230 V 50/60 HZ	4 20	0,26	2,5	0653-34204.2-072	≤ 0,17
HEP OPTIMO BASIC 25-6.0 N180	1"	1½"	180	230 V 50/60 HZ	5 37	0,41	2,5	0653-34206.2-072	≤ 0,18
HEP OPTIMO BASIC 15-4.0 N130	1/2"	1"	130	230 V 50/60 HZ	4 20	0,26	2,2	0651-34004.2-072	≤ 0,17
HEP OPTIMO BASIC 15-6.0 N130	1/2"	1"	130	230 V 50/60 HZ	5 37	0,41	2,2	0651-34006.2-072	≤ 0,18
HEP OPTIMO BASIC 20-4.0 N150	3/4"	1 1/4"	150	230 v 50/60 нz	4 20	0,26	2,3	0652-34104.2-072	≤ 0,17
HEP OPTIMO BASIC 20-6.0 N150	3/4"	1 1/4"	150	230 v 50/60 нz	5 37	0,41	2,3	0652-34106.2-072	≤ 0,18
HEP OPTIMO BASIC 25-4.0 N130	1"	1½"	130	230 v 50/60 нz	4 20	0,26	2,5	0653-34004.2-072	≤ 0,17
HEP OPTIMO BASIC 25-6.0 N130	1"	1½"	130	230 v 50/60 нz	5 37	0,41	2,5	0653-34006.2-072	≤ 0,18

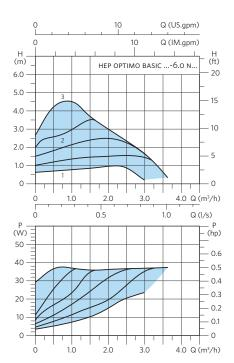
CONSTANT PRESSURE





PROPORTIONAL PRESSURE

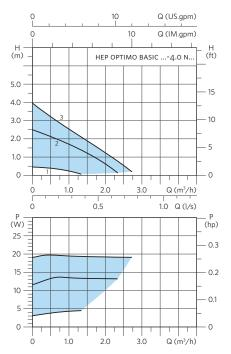


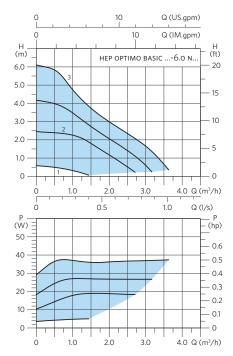


High efficiency pumps with stainless steel housing, electronically controlled

HEP Optimo Basic (N) series, T1 product group

FIXED RPM

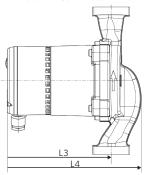


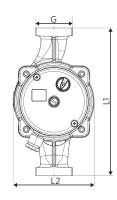


DIMENSIONS

TYPE	L1 (MM)	L2 (MM)	L3 (MM)	L4 (MM)	
HEP OPTIMO BASIC (N)	130/180	98	127	163	

DIMENSION ILLUSTRATION







TORONTO, CANADA

+1 416 755 2291

BUFFALO, USA

+1 716 693 8813

SÃO PAULO, BRAZIL

+55 (11) 4781 5500

BIRMINGHAM, UK

+44 (0) 8444 145 145

MANCHESTER, UK

+44 (0) 8444 145 145

LYON, FRANCE

+33 (0) 420 102 625

MANNHEIM, GERMANY

+49 (0) 621 3999 9858

DUBAI, UAE

+971 4 8876775

BANGALORE, INDIA

+91 (0) 80 4906 3555

SHANGHAI, CHINA

+86 (0) 21 3756 6696

ARMSTRONG FLUID TECHNOLOGY ESTABLISHED 1934

ARMSTRONGFLUIDTECHNOLOGY.COM



FILE NO.: 11.258DE-EN SUPERSEDES: NEW DATE: NOV. 23, 2018 DATE: NEW