

DESIGN ENVELOPE 4380 VIL | 0408-005.0 | SUBMITTAL

File No: 101.5603 **Date:** AUGUST 1, 2018 Supersedes: 101.5533 **Date:** MARCH 30, 2018

Job:	Representative:	Representative:		
	Order No:	Date:		
Engineer:	Submitted by:	Date:		
Contractor:	Approved by:	Date:		
PUMP DESIGN DATA	CONTROLS DATA			
No. of pumps: Tag:	Orientation	n: □ L1 (default) □ L2 □ L3 □ L4		
Capacity:USgpm (L/s) Head: Liquid: Viscosity:	ft (m) Protocol (standard)			
Temperature:°F (°C) Specific gravi Suction: 4" (100mm) Discharge: 4"	· Enclosure	: Indoor - UL TYPE 12 Outdoor - UL TYPE 4x with weather shield		
OSHPD Seismic Certification OSP-0422-10 UL STD 778 & CSA STD C22.2 NO.108 certified Test report is supplied with each pump	Fired discourses suited	☐ Outdoor – UL TYPE 4X less weather shield		
MOTOR DESIGN DATA	Fused disconnect switch			
hp: rpm:Frame size: Enclosu	re:	I: Integrated filter designed to meet EN61800-3		
Volts: Hertz: 60 Hz Phase Efficiency: NEMA premium 12.12	se: 3 Harmonic suppression	Dual DC-link reactors (equivalent: 5% AC line reactor) supporting IEEE 519-1992 requirements**		
MAXIMUM PUMP OPERATING CON	DITIONS Cooling	: Fan-cooled through back channel		
☐ ANSI 125 - (CONSTRUCTION: BF) 175 psig at 150°F (12 bar at 65°C)	Ambient temperature	-10°C to +45°C up to 1000 meters above sea level (+14°F to +113°F, 3300 ft)		
140 psig at 250°F (10 bar at 121°C)	Analog I/o	 Two current or voltage inputs, one speed output 		
☐ ANSI 250 - (CONSTRUCTION: DBF)	Digital ı/o	: Two inputs, two outputs		
300 psig at 150°F (20 bar at 65°C)	Pulse inputs	s: Two programmable		
250 psig at 250°F (17 bar at 121°C)	Relay outputs	s: Two programmable		
FLOW READOUT ACCURACY	Communication por	t: 1-RS485		
The Design Envelope model selected will proving reading on the controls local keypad & digitally BMS. The model readout will be factory tested	y for the guaranty performance to any system wide specification. If sulto ensure will run a computer simulation o	rive via built-in DC line reactors. This does not stem wide harmonic specification or the costs to meel applied with the system electrical details, Armstrong f the system wide harmonics. If system harmonic can also recommend additional harmonic mitigation		

MECHANICAL SEAL DATA

±5% accuracy.

Seal type: 2A **Stationary seat:** Silicone carbide Secondary seal: EPDM **Rotating hardware:** Stainless steel Spring: Stainless steel

FLUID TYPE	ALL GLYCOLS > 30% WT CONC		ALL OTHER NON-POTABLE FLUIDS		POTABLE (DRINKING) WATER	
Temperature	up to 200°F / 93°C	over 200°F / 93°C	up to 200°F / 93°C	over 200°F / 93°C	up to 200°F / 93°C	over 200°F / 93°C
Rotating face	Silicone carbide		Resin bonded carbon	Antimony loaded carbon	Resin bonded carbon	
Seat elastomer	EPDM (L-cup)	EPDM (O-ring)	EPDM (L-cup)	EPDM (0-ring)	EPDM (L-cup)	EPDM (O-ring)
Material code	SCSC L EPSS 2A	SCsc o epss 2A	C-SC L EPSS 2A	ACsc o epss 2A	C-SC L EPSS 2A	C-SC O EPSS 2A

and the costs for such mitigation.

2

OPTIONS

SENSORLESS BUNDLE (STANDARD)



Operation of pump without a remote sensor. Includes:

- Sensorless control
- Flow readout
- Constant flow
- Constant pressure

Minimum system pressure to be maintained ft (m)

* If minimum maintained system pressure is not known: Default to 40% of design head

☐ PARALLEL SENSORLESS



Operation of multiple pumps without a remote sensor

Minimum system pressure to be maintained ft (m)

* If minimum maintained system pressure is not known: Default to 40% of design head

☐ ENERGY PERFORMANCE BUNDLE



Provides energy savings on oversized systems by adjusting pump parameters to on-site conditions. Includes:

- Auto-flow balancing Automatically determines control curve between design flow at on-site system head, and minimum (zerohead) flow for energy savings
- Maximum flow control Limits flow rate to pre-set maximum for potential energy savings

Maximum flow rate gpm (L/s)

*Only available if sensorless bundle is enabled

□ PROTECTION BUNDLE



Protects other flow sensitive equipment by setting limits of pump operation. Includes:

- Minimum flow control Attempts to maintain flow rate to pre-set minimum to protect equipment in system
- Bypass valve control Actuates a bypass valve to protect flow sensitive equipment if pre-set minimum flow rate is reached

Minimum flow rate gpm (L/s)

□ ZONE OPTIMIZATION BUNDLE



Controls pumps to ensure multiple zones are satisfied for heating or cooling

 2 sensor control - Controls pumps in a 2-zone application to ensure both zones are always satisfied for heating or cooling

□ DUAL SEASON SETUP



Pre-sets heating and cooling parameters for pumps in 2-pipe systems

Cooling

Duty point	gpm (L/s) at	ft (m)
Minimum system	m pressure to be maint	ained
	ft (m)	
Heating		
Duty point	gpm (L/s) at	ft (m)
Minimum system	m pressure to be maint	ained
	ft (m)	

OPTIONAL SERVICES

ON-SITE PUMP COMMISSIONING



Where purchased and applicable, onsite commissioning by an Armstrong representative will include setting up communication with the Pump (not wiring to BAS), adjusting parameters to match on-site conditions, register the pumps for enhanced warranty and connect the pumps to the router as part of the activation of Pump Manager.

PUMP MANAGER



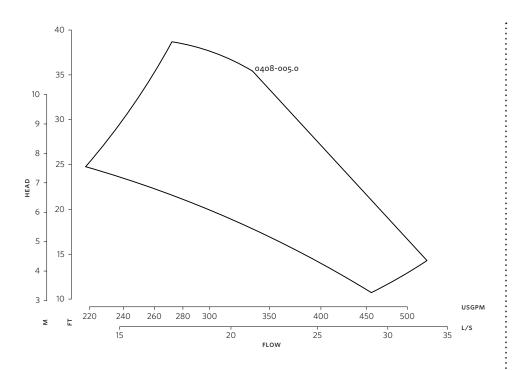
As a Performance Management Service, Pump Manager is an online automated fault detection and diagnostic service for sustained performance and enhanced reliability. It includes advanced trending, alerts of variance in performance and automated reports.

Available in yearly increments. Includes an option for a price discount on the Extended Warranty Service.

^{*}Only available if sensorless bundle is enabled

^{*}The Service requires an active internet connection.

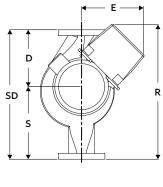
3

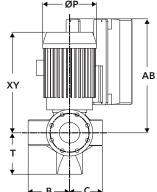


Performance curves are for reference only.

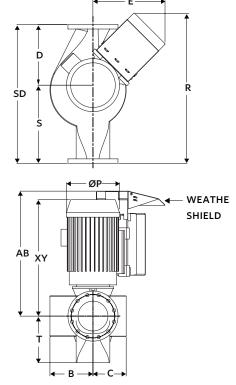
Confirm current performance data with Armstrong ACE Online selection software.

INDOOR





OUTDOOR



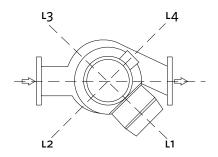
DIMENSION DATA

	INDOOR (UL TYPE 12/ODP)	OUTDOOR (UL TYPE 4X/TEF
Frame size:	184	184
Size:	4×4×8	4×4×8
HP:	5	5
RPM:	1500	1500
AB:	22.02(559)	22.02(559)
в:	8.89(226)	8.89(226)
C:	6.80(173)	6.80(173)
D:	11.00(279)	11.00(279)
E:	12.64(321)	12.64(321)
F:	12.64(321)	12.64(321)
P:	10.38(264)	9.50(241)
s:	14.00(356)	14.00(356)
SD:	25.00(635)	25.00(635)
T:	8.00(203)	8.00(203)
XY:	19.42(493)	20.17(512)
Weight:	315(142.9)	353(160.1)

Dimensions - inch (mm) Weight - Ibs (kg)

- Tolerance of ±0.125" (±3 mm) should
- For exact installation, data please write factory for certified dimensions

CONTROL ORIENTATIONS



TORONTO

23 BERTRAND AVENUE TORONTO, ONTARIO CANADA M1L 2P3 +1 416 755 2291

BUFFALO

93 EAST AVENUE NORTH TONAWANDA, NEW YORK U.S.A. 14120-6594 +1 716 693 8813

BIRMINGHAM

HEYWOOD WHARF, MUCKLOW HILL HALESOWEN, WEST MIDLANDS UNITED KINGDOM B62 8DJ +44 (0) 8444 145 145

MANCHESTER

WOLVERTON STREET
MANCHESTER
UNITED KINGDOM
M11 2ET
+44 (0) 8444 145 145

BANGALORE

#59, FIRST FLOOR, 3RD MAIN MARGOSA ROAD, MALLESWARAM BANGALORE, INDIA 560 003 +91 (0) 80 4906 3555

SHANGHAI

UNIT 903, 888 NORTH SICHUAN RD. HONGKOU DISTRICT, SHANGHAI CHINA 200085 +86 (0) 21 5237 0909

SÃO PAULO

RUA JOSÉ SEMIÃO RODRIGUES AGOSTINHO, 1370 GALPÃO 6 EMBU DAS ARTES SAO PAULO, BRAZIL +55 11 4785 1330

ARMSTRONG FLUID TECHNOLOGY ESTABLISHED 1934

ARMSTRONGFLUIDTECHNOLOGY.COM

