

DESIGN ENVELOPE 4302 DUALARM | 0608-007.5 |

SUBMITTAL

☐ c1 (a)

☐ Others: ___

File No: 100.4472

Date: JAN. 16, 2015

Supersedes: 100.4462

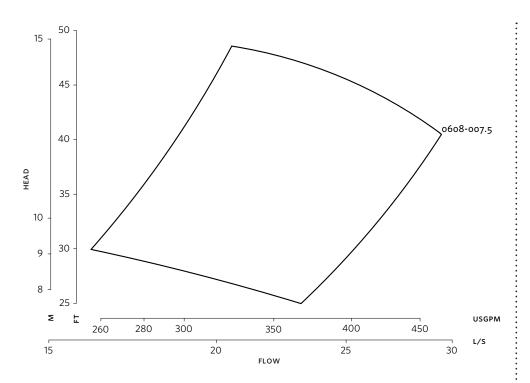
Date: OCTOBER 30, 2015

Job: Re	epresentative:		
0	rder No:	Date:	
Engineer: Si	ubmitted by:	Date:	
Contractor: A	pproved by:	Date:	
PUMP DESIGN DATA	: CONTROLS DATA		
No. of pumps: Tag:	Sensorless Control:	Standard	
Capacity:USgpm (L/s) Head:ft (r	m) Minimum system pressure	ft (m)*	
Temperature:°F (°C) Specific gravity:	Protocol (standard):	☐ Modbus RTU ☐ BACnet™ MS/TP☐ Johnson® N2 ☐ Siemens® FLN	
Suction: 6" (150mm) Discharge: 6" (150mm) OSHPD Seismic Certification OSP-0422-10	Protocol (optional):	□ LonWorks®	
UL STD 778 & CSA STD C22.2 NO.108 certified	Enclosure:	☐ Indoor – UL TYPE 12 ☐ Outdoor – UL TYPE 4X with Weather Shield	
MOTOR DESIGN DATA		Outdoor - UL TYPE 4X less Weather Shield	
HP: RPM: Frame size: Enclosure:	Fused disconnect switch:		
Volts: Hertz: 60 Hz Phase: 3	Duty/standby pre-wired bridge:		
Efficiency: NEMA premium 12.12	емі/RFI control:	Integrated filter designed to meet EN61800-3	
MAXIMUM PUMP OPERATING CONDITIONS ANSI 125	Harmonic suppression:	Dual Dc-link reactors (Equivalent: 5% Ac line reactor) Supporting IEEE 519-1992 requirements**	
175 psig at 150°F (12 bars at 65°C)	Cooling:	Fan-cooled through back channel	
140 psig at 250°F (10 bars at 121°C) ANSI 250	Ambient temperature:	-10°C to +45°C up to 1000 meters above sea level (-14°F to +113°F, 3300 ft)	
250 psig at 150°F (17 bars at 65°C) 250 psig at 250°F (17 bars at 121°C)	Analog ı/o:	Two current or voltage inputs, one current output	
 Tolerance of ±0.125" (±3 mm) should be used For exact installation, data please write factory for certified dimensions 	Digital ı/o:	Six programmable inputs (two can be configured as outputs)	
	Pulse inputs:	Two programmable	
	Relay outputs:	Two programmable	
MECHANICAL SEAL DESIGN DATA	Communication port:	1-RS485, 1-USB	
See file no. 43.50 for standard mechanical seal details as indicated below Armstrong seal reference number	**The IVS 102 drive is a low harmonic guaranty performance to any system	*If minimum maintained system pressure is not known: Default to 40% of design head **The IVS 102 drive is a low harmonic drive via built-in DC line reactors. This does not guaranty performance to any system wide harmonic specification or the costs to meet a system wide specification. If supplied with the system electrical details, Armstrong	

levels are exceeded Armstrong can also recommend additional harmonic mitigation

and the costs for such mitigation.

2



Performance curves are for reference only.

 $Confirm\ current\ performance\ data\ with\ Armstrong\ ACE\ Online\ selection\ software.$

ARMSTRONG FLUID TECHNOLOGY

ESTABLISHED 1934

DIMENSION DATA

INDOOR (UL TYPE 12/ODP)	OUTDOOR (UL TYPE 4X/TEFC)
	(
213	213
6×6×8	6×6×8
7.5	7.5
1800	1800
31.89(810)	37.68(957)
9.75(248)	9.75(248)
9.75(248)	9.75(248)
16.90(429)	16.90(429)
17.59(447)	17.59(447)
16.75(425)	16.75(425)
16.75(425)	16.75(425)
7.59(193)	8.25(210)
12.13(308)	11.25(286)
16.73(425)	20.25(514)
33.88(860)	33.88(860)
7.875(200)	7.875(200)
28.19(716)	29.32(745)
842(381.9)	942(427.3)
	6×6×8 7.5 1800 31.89(810) 9.75(248) 9.75(248) 16.90(429) 17.59(447) 16.75(425) 7.59(193) 12.13(308) 16.73(425) 33.88(860) 7.875(200) 28.19(716)

OUTDOOR

Dimensions - inch (mm) Weight - lbs (kg)

TORONTO

+1 416 755 2291

BUFFALO

+1 716 693 8813

BIRMINGHAM

+44 (0) 8444 145 145

MANCHESTER

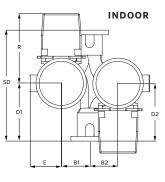
+44 (0) 8444 145 145

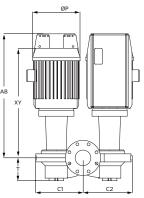
BANGALORE

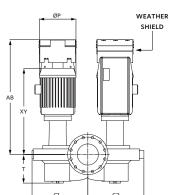
+91 (0) 80 4906 3555

SHANGHAI

+86 21 3756 6696







 ${\tt ARMSTRONGFLUIDTECHNOLOGY.COM}$