

# DESIGN ENVELOPE 4302 DUALARM | 0606-002.0 | SUBMITTAL

File No: 100.4426 **Date:** OCTOBER 30, 2015 Supersedes: 100.4422 **Date:** AUGUST 14, 2015

Job:	Repr	esentative:	
	Orde	r No:	Date:
Engineer:	Subn	nitted by:	Date:
Contractor:	Appr	oved by:	Date:
PUMP DESIGN DATA		CONTROLS DATA	
No. of pumps: Tag:		Sensorless Control:	Standard
Capacity:USgpm (L/s) Head	d:ft (m)	Minimum system pressure to be maintained:	ft (m)*
Temperature:°F (°C) Spec	cific gravity:	Protocol (standard):	☐ Modbus RTU ☐ BACnet™ MS/TP☐ Johnson® N2 ☐ Siemens® FLN
Suction: 6" (150mm) Discharge: 6" (150mm		Protocol (optional):	☐ LonWorks®
OSHPD Seismic Certification OSP-0422-10 UL STD 778 & CSA STD C22.2 NO.108 certified		Enclosure:	☐ Indoor – UL TYPE 12 ☐ Outdoor – UL TYPE 4x with
MOTOR DESIGN DATA			Weather Shield  ☐ Outdoor - UL TYPE 4X less  Weather Shield
нр: RPM: Frame size:	Enclosure:	Fused disconnect switch:	
Volts: Hertz: 60 Hz	Phase: 3	Duty/standby pre-wired bridge:	
Efficiency: NEMA premium 12.12		ЕМІ/RFI control:	Integrated filter designed to meet EN61800-3
MAXIMUM PUMP OPERATING CO	ONDITIONS	Harmonic suppression:	Dual Dc-link reactors (Equivalent: 5% Ac line reactor) Supporting IEEE 519-1992 requirements**
175 psig at 150°F (12 bars at 65°C)		Cooling	Fan-cooled through back channel
140 psig at 250°F (10 bars at 121°C)			-10°C to +45°C up to 1000 meters above
ANSI 250		Ambient temperature:	sea level (-14°F to +113°F, 3300 ft)
250 psig at 150°F (17 bars at 65°C) 250 psig at 250°F (17 bars at 121°C)		Analog ı/o:	Two current or voltage inputs, one current output
<ul> <li>Tolerance of ±0.125" (±3 mm) should be used</li> <li>For exact installation, data please write factory for certified dimensions</li> </ul>		Digital ı/o:	Six programmable inputs (two can be configured as outputs)
		Pulse inputs:	Two programmable
certified differsions		Relay outputs:	Two programmable
MECHANICAL SEAL DESIGN DAT	-A	Communication port:	1-RS485, 1-USB
See file no. 43.50 for standard mechanical seal details as indicated below		*If minimum maintained system pressure is not known: Default to 40% of design head  **The IVS 102 drive is a low harmonic drive via built-in DC line reactors. This does not guaranty performance to any system wide harmonic specification or the costs to meet a system wide specification. If supplied with the system electrical details, Armstrong will run a computer simulation of the system wide harmonics. If system harmonic	
Armstrong seal reference number			

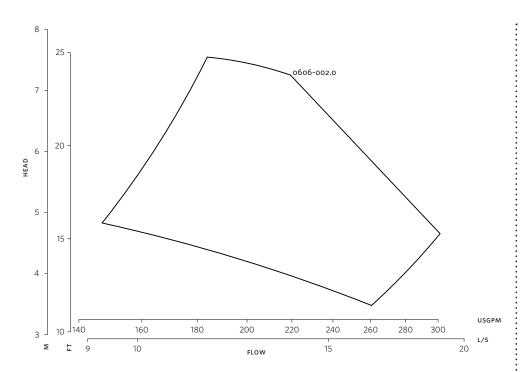
□ c1 (a)

☐ Others: \_

<sup>.0%</sup> of design head rs. This does not or the costs to meet

details, Armstrong levels are exceeded Armstrong can also recommend additional harmonic mitigation and the costs for such mitigation.

2



Performance curves are for reference only.

Confirm current performance data with Armstrong ACE Online selection software.

ARMSTRONG FLUID TECHNOLOGY

ESTABLISHED 1934

#### **DIMENSION DATA**

	INDOOR	OUTDOOR	
	(UL TYPE 12/ODP)	(UL TYPE 4X/TEFC)	
Frame size:	145	145	
Size:	6×6×6	6×6×6	
HP:	2	2	
RPM:	1800	1800	
AB:	25.17(639)	31.13(791)	
B1:	7.39(188)	7.39(188)	
B2:	13.63(346)	13.63(346)	
C1:	14.31(364)	14.31(364)	
C2:	7.75(197)	7.75(197)	
D1:	16.81(427)	16.81(427)	
D2:	33.50(851)	33.50(851)	
E:	8.63(219)	6.09(155)	
P:	8.63(219)	7.28(185)	
F:	12.65(321)	18.50(470)	
SD:	4.13(105)	4.13(105)	
T:	16.81(427)	16.81(427)	
XY:	22.28(566)		
Weight:	576(261.3)	588(266.7)	

OUTDOOR

Dimensions - inch (mm) Weight - lbs (kg)

## TORONTO

+1 416 755 2291

#### BUFFALO

+1 716 693 8813

### BIRMINGHAM

+44 (0) 8444 145 145

#### MANCHESTER

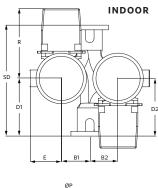
+44 (0) 8444 145 145

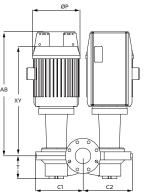
### BANGALORE

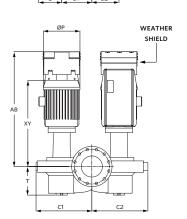
+91 (0) 80 4906 3555

## SHANGHAI

+86 21 3756 6696







 ${\tt ARMSTRONGFLUIDTECHNOLOGY.COM}$