

# DESIGN ENVELOPE 4302 DUALARM | 0606-001.5 | SUBMITTAL

File No: 100.4424 **Date:** OCTOBER 30, 2015 Supersedes: 100.4421 Date: AUGUST 14, 2015

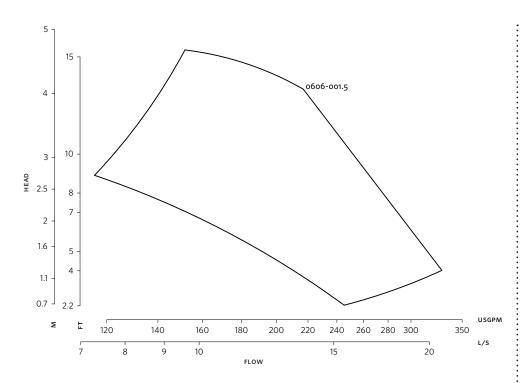
Job:	Representative:		
	Order No:	Date:	
Engineer:	Submitted by:	Date:	
Contractor:	Approved by:	Date:	
PUMP DESIGN DATA	CONTROLS DATA		
No. of pumps: Tag:	Sensorless Control:	Standard	
Capacity:USgpm (L/s) Head:f Liquid:Viscosity:	Minimum system pressure	ft (m)*	
Temperature:°F (°C) Specific gravity:	Protocol (standard):	☐ Modbus RTU ☐ BACnet™ MS/TP☐ Johnson® N2 ☐ Siemens® FLN	
Suction: 6" (150mm) Discharge: 6" (150m OSHPD Seismic Certification OSP-0422-10	m) Protocol (optional):	□ LonWorks®	
UL STD 778 & CSA STD C22.2 NO.108 certified	Enclosure:	☐ Indoor – UL TYPE 12 ☐ Outdoor – UL TYPE 4x with	
MOTOR DESIGN DATA		Weather Shield  ☐ Outdoor – UL TYPE 4X less  Weather Shield	
HP: RPM: Frame size: Enclosure:	Fused disconnect switch:		
Volts: Hertz: 60 Hz Phase: 3	Duty/standby pre-wired bridge:		
Efficiency: NEMA premium 12.12	емі/RFI control:	Integrated filter designed to meet EN61800-3	
MAXIMUM PUMP OPERATING CONDITIONS ANSI 125	Harmonic suppression:	Dual pc-link reactors (Equivalent: 5% Ac line reactor) Supporting IEEE 519-1992 requirements**	
175 psig at 150°F (12 bars at 65°C)	Cooling:	Fan-cooled through back channel	
140 psig at 250°F (10 bars at 121°C) <b>ANSI 250</b>	Ambient temperature:	-10°C to +45°C up to 1000 meters above sea level (-14°F to +113°F, 3300 ft)	
250 psig at 150°F (17 bars at 65°C) 250 psig at 250°F (17 bars at 121°C)	Analog ı/o:	Two current or voltage inputs, one current output	
• Tolerance of ±0.125" (±3 mm) should be used	Digital ı/o:	Six programmable inputs (two can be configured as outputs)	
<ul> <li>For exact installation, data please write factory for certified dimensions</li> </ul>	Pulse inputs:	Two programmable	
certified differsions	Relay outputs:	Two programmable	
MECHANICAL SEAL DESIGN DATA	Communication port:	1-RS485, 1-USB	
See file no. 43.50 for standard mechanical seal details as indicated below  Armstrong seal reference number	**The IVS 102 drive is a low harmonic of guaranty performance to any system	*If minimum maintained system pressure is not known: Default to 40% of design head  **The IVS 102 drive is a low harmonic drive via built-in pc line reactors. This does not guaranty performance to any system wide harmonic specification or the costs to meet a system wide specification. If supplied with the system electrical details, Armstrong	

□ c1 (a)

☐ Others: \_

lesign head  $does \ not$ costs to meet , Armstrong will run a computer simulation of the system wide harmonics. If system harmonic levels are exceeded Armstrong can also recommend additional harmonic mitigation and the costs for such mitigation.

2



Performance curves are for reference only.

Confirm current performance data with Armstrong ACE Online selection software.

ARMSTRONG FLUID TECHNOLOGY

ESTABLISHED 1934

#### **DIMENSION DATA**

	INDOOR (UL TYPE 12/ODP)	OUTDOOR (UL TYPE 4X/TEFC)
Frame size:	145	145
Size:	6×6×6	6×6×6
HP:	1.5	1.5
RPM:	1500	1500
AB:	25.17(639)	25.17(639)
B1:	7.39(188)	7.39(188)
B2:	7.39(188)	7.39(188)
C1:	13.63(346)	13.63(346)
C2:	14.31(364)	14.31(364)
D1:	16.81(427)	16.81(427)
D2:	16.81(427)	16.81(427)
E:	4.13(105)	6.09(155)
F:	12.65(321)	12.65(321)
P:	8.63(219)	7.28(185)
SD:	33.50(851)	33.50(851)
T:	7.75(197)	7.75(197)
XY:	22.28(566)	20.78(528)
Weight:	566(256.7)	580(263.1)

OUTDOOR

Dimensions - inch (mm) Weight - lbs (kg)

## TORONTO

+1 416 755 2291

#### BUFFALO

+1 716 693 8813

## BIRMINGHAM

+44 (0) 8444 145 145

#### MANCHESTER

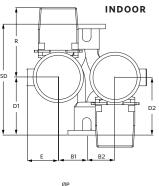
+44 (0) 8444 145 145

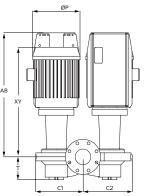
### BANGALORE

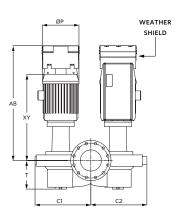
+91 (0) 80 4906 3555

# SHANGHAI

+86 21 3756 6696







ARMSTRONGFLUIDTECHNOLOGY.COM