

DESIGN ENVELOPE 4300 VIL

SINGLE PHASE | 0408-005.0 | SUBMITTAL

File No: 100.4295

Date: OCTOBER 27, 2014

Supersedes: NEW

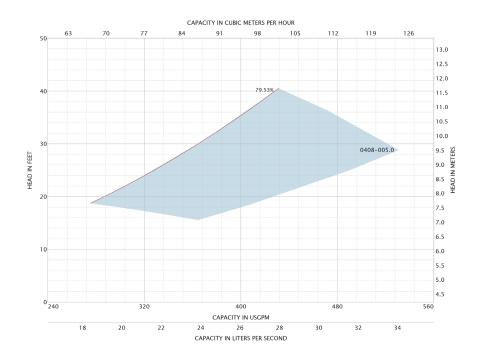
Date: NEW

Job:		Repre	Representative:				
			Order	No:	Date:		
Engineer: Su Contractor: Ap			Submitted by:		Date:		
			Appro	proved by:			
PUMP DESIGI	N DATA			CONTROLS DATA			
No. of pumps:		Tag:		Power supply:	Volts: 200-240VA		
Capacity:	USgpm (L/s)	Head:	ft (m)	•	Freq: 50/60Hz	Phase: 1	
Liquid:		Viscosity:		Sensorless Control:	Standard		
Temperature:	°F (°C)	Specific gravity: _		Minimum system pressure to be maintained:		ft (m)*	
Suction: 4" (100mm) Discharge: 4" (100mm)			oomm)	: Orientation:	: □ L1 (default) □	L2	
				Protocol (standard):		 □ BACnet™ MS/TI	
MOTOR DESIGN DATA			Protocol (optional):	: □ LonWorks®			
HP: 5	крм : 1450	Frame size:		Enclosure:	: ☐ Indoor – UL TYPE 12		
Enclosure:	Volts: 208	Freq: 60 Hz		•	☐ Outdoor - UL T	YPE 4X with other Shield	
Phase: 3	Efficiency: NE	EMA premium			☐ Outdoor - UL T		
				Disconnect switch:	□ Non-fused		
MAXIMUM PUMP OPERATING CONDITIONS				EMI/RFI control:	1-phase IVS102 units do not meet the EN61800-3 directive		
ANSI 125 175 psig at 150°F (12 bars at 65°C) 100 psig at 300°F (7 bars at 150°C)				Harmonic suppression:	Dual DC-link reactors (Equivalent: 5% AC line reactor) Supporting IEEE 519-1992 requirements**		
ANSI 250				Cooling:	Fan-cooled through	gh back channel	
375 psig at 150°F (26 bars at 65°C) 260 psig at 300°F (21 bars at 150°C)				Ambient temperature:	a-10°c to +45°c up to above sea level (-1 3300 ft)		
 Tolerance of ±0.125" (±3 mm) should be used For exact installation, data please write factory for 			Analog I/o:	Two current or vo one current outpu			
certified dimen		o		Digital ı/o:	Six programmable be configured as o		
				Pulse inputs:	Two programmab	le	
MECHANICAL SEAL DESIGN DATA				Relay outputs:	Two programmab	le	
See file no. 43.50 for standard mechanical seal details as				Communication port:	1-RS485, 1-USB		
indicated below				*If minimum maintained system pressure is not known: Default to 40% of design head **The IVS 102 drive is a low harmonic drive via built-in DC line reactors. This does not			
Armstrong seal reference number			guaranty performance to any system wide harmonic specification or the costs to meet a system wide specification. If supplied with the system electrical details, Armstrong will run a computer simulation of the system wide harmonics. If system				
□ A1 (c) □ Others:							

harmonic levels are exceeded Armstrong can also recommend additional harmonic

 $\label{eq:mitigation} \mbox{mitigation and the costs for such mitigation}.$

2



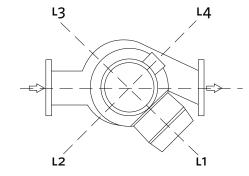
Performance curves are for reference only.

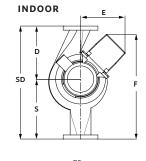
 ${\it Confirm \ current \ performance \ data \ with \ Armstrong \ {\it ACE \ Online \ selection \ software.}}$

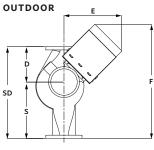
DIMENSION DATA

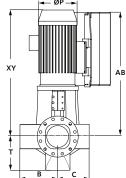
	INDOOR (UL TYPE 12/ODP)	OUTDOOR (UL TYPE 4X/TEFC)
Frame size:	184	184
Size:	4×4×8	4×4×8
HP:	5	5
RPM:	1450	1450
AB:	29.39(746)	35.42(900)
в:	8.00(203)	8.00(203)
c:	6.31(160)	6.31(160)
D:	11.00(279)	11.00(279)
E:	14.42(366)	17.92(455)
F:	14.42(366)	17.90(455)
P:	10.38(264)	9.56(243)
s:	14.00(356)	14.00(356)
SD:	25.00(635)	25.00(635)
T:	8.00(203)	8.00(203)
XY:	26.69(678)	26.57(675)
Weight:	341(154.7)	369(167.4)

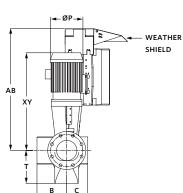
Dimensions - inch (mm) Weight - lbs (kg)











BUFFALO

TORONTO

+1 716 693 8813

+1 416 755 2291

BIRMINGHAM

+44 (0) 8444 145 145

MANCHESTER

+44 (0) 8444 145 145

BANGALORE

+91 (0) 80 4906 3555

SHANGHAI

+86 21 3756 6696

ARMSTRONG FLUID TECHNOLOGY ESTABLISHED 1934

ARMSTRONGFLUIDTECHNOLOGY.COM