

DESIGN ENVELOPE 4300 VIL 1619-700.0 SUBMITTAL

See file no. 43.50 for standard mechanical seal details as

indicated below

☐ c1 (a)

Armstrong seal reference number

☐ Others: __

File No: 100.4246

Date: DECEMBER 17, 2015

Supersedes: 100.4226

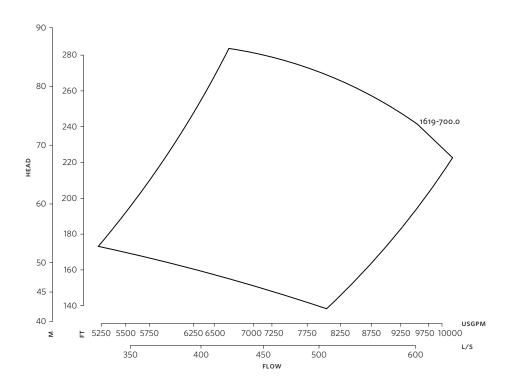
Date: AUGUST 14, 2015

Job:	Repre	esentative:	
	Orde	r No:	Date:
Engineer: Submir		nitted by:	Date:
Contractor: Appro		oved by:	Date:
		,	
PUMP DESIGN DATA		CONTROLS DATA	
No. of pumps:	Tag:	Sensorless Control:	Standard
Capacity:USgpm (L/s) Liquid:		Minimum system pressure to be maintained:	ft (m)*
Temperature: °F (°C)		Orientation:	□ L1 (default) □ L2 □ L3 □ L4
Suction: 16" (400 mm)	Discharge: 16" (400 mm)	Protocol (standard):	☐ Modbus RTU ☐ BACnet TM MS/TP☐ Johnson® N2 ☐ Siemens® FLN
OSHPD Seismic Certification OSP-0422-10 UL STD 778 & CSA STD C22.2 NO.108 certified		Protocol (optional):	□ LonWorks®
		Enclosure:	☐ Indoor - UL TYPE 12
		Fused disconnect switch:	
MOTOR DESIGN DATA HP: RPM: Frame size: _	Enclosure:	EMI/RFI control:	Integrated filter designed to meet EN61800-3
Volts: Hertz: 60 F Efficiency: NEMA premium 12.12	dz Phase: 3	Harmonic suppression:	Dual pc-link reactors (Equivalent: 5% Ac line reactor) Supporting IEEE 519-1992 requirements**
		Cooling:	Fan-cooled through back channel
MAXIMUM PUMP OPERATIN ANSI 125	IG CONDITIONS	Ambient temperature:	-10°C to +45°C up to 1000 meters above sea level (-14°F to +113°F, 3300 ft)
175 psig at 150°F (12 bars at 65°C) 100 psig at 300°F (7 bars at 150°C)		Analog I/o:	Two current or voltage inputs, one current output
ANSI 250		Digital 1/0:	Six programmable inputs (two can be configured as outputs)
375 psig at 150°F (26 bars at 65°C) 260 psig at 300°F (21 bars at 150°C)		Pulse inputs:	Two programmable
		Relay outputs:	Two programmable
 Tolerance of ±0.125" (±3 mm) sho For exact installation, data please certified dimensions 		Communication port:	1-RS485, 1-USB
MECHANICAL SEAL DESIGN DATA		**The IVS 102 drive is a low harmonic of guaranty performance to any system a system wide specification. If suppl	sure is not known: Default to 40% of design head drive via built-in pc line reactors. This does not in wide harmonic specification or the costs to meet lied with the system electrical details, Armstrong e system wide harmonics. If system harmonic

levels are exceeded Armstrong can also recommend additional harmonic mitigation

and the costs for such mitigation.

2



Performance curves are for reference only.

 $\label{thm:confirm} \text{Confirm current performance data with $Armstrong $\ ACE Online selection software.}$

DIMENSION DATA

INDOOR (UL TYPE 12/ODP)

Frame size: 500

Size: 16×16×19

HP: 700

RPM: 1800

B: 22.88(581)

c: 15.66(398)

C. 13.00(390)

D: 36.00(914)

P: 34.00(864) **S:** 36.00(914)

sp: 72.00(1829)

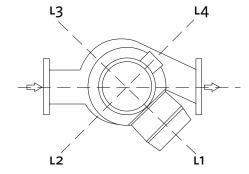
T: 17.78(452)

XY: 108.10(2746)

Weight: 10314(4678.4)

Dimensions - inch (mm) Weight - lbs (kg)

INDOOR



TORONTO

+1 416 755 2291

BUFFALO

+1 716 693 8813

BIRMINGHAM

+44 (0) 8444 145 145

MANCHESTER

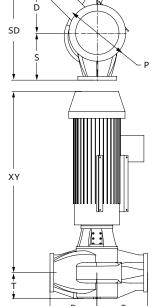
+44 (0) 8444 145 145

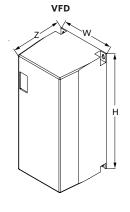
BANGALORE

+91 (0) 80 4906 3555

SHANGHAI

+86 21 3756 6696





See file no. 94.65 for VFD dimensions

ARMSTRONG FLUID TECHNOLOGY ESTABLISHED 1934

ARMSTRONGFLUIDTECHNOLOGY.COM