

DESIGN ENVELOPE 4280 END SUCTION

0108-003.0 | SUBMITTAL

File No: 103.5525

Date: AUGUST 1, 2018

Supersedes: 103.5525

Date: MARCH 30, 2018

Job:		Representative:				
			Order No:	Date:		
Engineer:			Submitted by:	Date:		
			Approved by:	Date:		
PUMP DESIGN	I DATA		CONTROLS DATA			
No. of pumps:		Tag:	Protocol (standard):	□ BACnet™ MS/TP		
Capacity:	USgpm (L/s)	Head:ft (m)		☐ BACnet™ TCP/IP		
Liquid:		Viscosity:		☐ Modbus RTU		
Temperature:	°F (°C)	Specific gravity:	Enclosure:	☐ Indoor – UL TYPE 12		
Suction: 1.5" (40m	nm) Flanged		Fused disconnect switch:			
Discharge: 1" (25mm) Tapped holes			ЕМІ/RFI control:	ol: Integrated filter designed to meet		
OSHPD Seismic Certific	•			EN61800-3		
UL STD 778 & CSA STD Test report is supplied		rtified	Harmonic suppression:	Dual pc-link reactors (equivalent: 5%		
MOTOR DESIGN DATA				AC line reactor) supporting IEEE		
		Frame size: 182JM		519-1992 requirements**		
Enclosure: TEFC			•	Fan-cooled through back channel		
		MA premium 12.12	Ambient temperature:	-10° C to $+45^{\circ}$ C up to 1000 meters above sea level (+14°F to +113°F, 3300 ft)		
MAXIMUM PUMP OPERATING CONDITIONS			Analog I/o:	: Two current or voltage inputs, one speed output		
☐ ANSI 125 - (CONSTRUCTION: BF)			Digital ı/o:	Two inputs, two outputs		
175 psig at 150°F (12 bar at 65°C)			Pulse inputs:	Two programmable		
140 psig at 250°F (10 bar at 121°C)			Relay outputs:	: Two programmable		
☐ ANSI 250 - (CONSTRUCT	ION: DBF)	Communication port:	1-RS485		
300 psig at 150°F (20 bar at 65°C) 250 psig at 250°F (17 bar at 121°C)			guaranty performance to any systen	**The IVS drive is a low harmonic drive via built-in DC line reactors. This does not guaranty performance to any system wide harmonic specification or the costs to meet a system wide specification. If supplied with the system electrical details, Armstrong		
FLOW READO	UT ACCUR	ACY	•	e system wide harmonics. If system harmonic		
The Design Envelope model selected will provide flow reading on the controls local keypad & digitally for the			and the costs for such mitigation.	levels are exceeded Armstrong can also recommend additional harmonic mitigation and the costs for such mitigation.		

MECHANICAL SEAL DATA

±5% accuracy.

BMS. The model readout will be factory tested to ensure

Seal type: 2A Stationary seat: Silicone carbide Secondary seal: EPDM Rotating hardware: Stainless steel Spring: Stainless steel

FLUID TYPE	ALL GLYCOLS > 30% WT CONC		ALL OTHER NON-POTABLE FLUIDS		POTABLE (DRINKING) WATER	
Temperature	up to 200°F / 93°C	over 200°F / 93°C	up to 200°F / 93°C	over 200°F / 93°C	up to 200°F / 93°C	over 200°F / 93°C
Rotating face	Silicone carbide		Resin bonded carbon	Antimony loaded carbon	Resin bonded carbon	
Seat elastomer	EPDM (L-cup)	EPDM (O-ring)	EPDM (L-cup)	EPDM (O-ring)	EPDM (L-cup)	EPDM (0-ring)
Material code	SCsc L EPSS 2A	SCsc o epss 2A	C-SC L EPSS 2A	ACsc o epss 2A	C-SC L EPSS 2A	C-SC O EPSS 2A

2

OPTIONS

SENSORLESS BUNDLE (STANDARD)



Operation of pump without a remote sensor. Includes:

- Sensorless control
- Flow readout
- Constant flow
- Constant pressure

Minimum system pressure to be maintained ft (m)

* If minimum maintained system pressure is not known: Default to 40% of design head

□ PARALLEL SENSORLESS



Operation of multiple pumps without a remote sensor

Minimum system pressure to be maintained ft (m)

* If minimum maintained system pressure is not known: Default to 40% of design head

☐ ENERGY PERFORMANCE BUNDLE



Provides energy savings on oversized systems by adjusting pump parameters to on-site conditions. Includes:

- Auto-flow balancing Automatically determines control curve between design flow at on-site system head, and minimum (zerohead) flow for energy savings
- Maximum flow control Limits flow rate to pre-set maximum for potential energy savings

Maximum flow rate gpm (L/s)

*Only available if sensorless bundle is enabled

□ PROTECTION BUNDLE



Protects other flow sensitive equipment by setting limits of pump operation. Includes:

- Minimum flow control Attempts to maintain flow rate to pre-set minimum to protect equipment in system
- Bypass valve control Actuates a bypass valve to protect flow sensitive equipment if pre-set minimum flow rate is reached

Minimum flow rate gpm (L/s)

□ ZONE OPTIMIZATION BUNDLE



Controls pumps to ensure multiple zones are satisfied for heating or cooling

 2 sensor control - Controls pumps in a 2-zone application to ensure both zones are always satisfied for heating or cooling

□ DUAL SEASON SETUP



Pre-sets heating and cooling parameters for pumps in 2-pipe systems

Cooling

Duty point	gpm (L/s) at	ft (m)
Minimum syste	m pressure to be maint	ained
	ft (m)	
Heating		
Duty point	gpm (L/s) at	ft (m)
Minimum syste	m pressure to be maint	ained
	ft (m)	

OPTIONAL SERVICES

ON-SITE PUMP COMMISSIONING



Where purchased and applicable, onsite commissioning by an Armstrong representative will include setting up communication with the Pump (not wiring to BAS), adjusting parameters to match on-site conditions, register the pumps for enhanced warranty and connect the pumps to the router as part of the activation of Pump Manager.

PUMP MANAGER



As a Performance Management Service, Pump Manager is an online automated fault detection and diagnostic service for sustained performance and enhanced reliability. It includes advanced trending, alerts of variance in performance and automated reports.

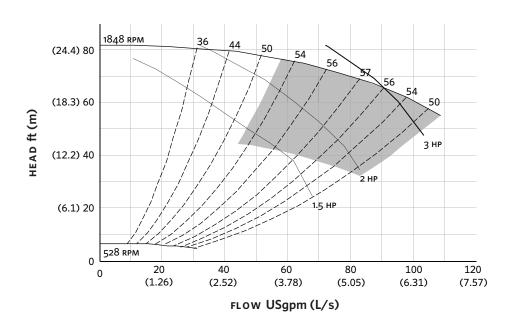
Available in yearly increments. Includes an option for a price discount on the Extended Warranty Service.

^{*}Only available if sensorless bundle is enabled

^{*}The Service requires an active internet connection.

3

EXTENDED SPEED



Performance curves are for reference only.

 $Confirm\ current\ performance\ data\ with\ Armstrong\ {\tt ACE}\ Online\ selection\ software.$

DIMENSION DATA

INDOOR (UL TYPE 12/ODP)

Frame size: 182JM

Size: 1.5×1×8

HP: 3

RPM: 1800

A: 7.50 (191)

B: 6.10 (155)

c max: 21.07 (535)

D1: 5.25 (133)

D2: 4.50 (114)

D2. 4.30 (114

2E: 9.08 (231)

F: 4.50 (114) **H:** 0.47 (12)

HD: 6.89 (175)

HI: 21.64 (550)

HV: 13.67 (347)

N: 6.29 (160)

NaN1: 6.00 (152)

x: 6.50 (165)

y: 4.00 (102)

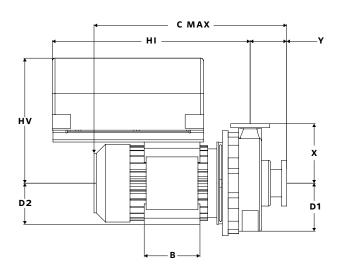
Casing foot hole: 0.63 (16)

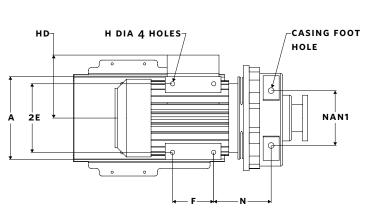
Weight: 275 (124.7)

Dimensions - inch (mm) Weight - lbs (kg)

- Tolerance of ±0.125" (±3 mm) should be used
- For exact installation, data please write factory for certified dimensions

INDOOR





TORONTO

23 BERTRAND AVENUE TORONTO, ONTARIO CANADA M1L 2P3 +1 416 755 2291

BUFFALO

93 EAST AVENUE NORTH TONAWANDA, NEW YORK U.S.A. 14120-6594 +1 716 693 8813

BIRMINGHAM

HEYWOOD WHARF, MUCKLOW HILL HALESOWEN, WEST MIDLANDS UNITED KINGDOM B62 8DJ +44 (0) 8444 145 145

MANCHESTER

WOLVERTON STREET
MANCHESTER
UNITED KINGDOM
M11 2ET
+44 (0) 8444 145 145

BANGALORE

#59, FIRST FLOOR, 3RD MAIN MARGOSA ROAD, MALLESWARAM BANGALORE, INDIA 560 003 +91 (0) 80 4906 3555

SHANGHAI

UNIT 903, 888 NORTH SICHUAN RD. HONGKOU DISTRICT, SHANGHAI CHINA 200085 +86 (0) 21 5237 0909

SÃO PAULO

RUA JOSÉ SEMIÃO RODRIGUES AGOSTINHO, 1370 GALPÃO 6 EMBU DAS ARTES SAO PAULO, BRAZIL +55 11 4785 1330

ARMSTRONG FLUID TECHNOLOGY ESTABLISHED 1934

ARMSTRONGFLUIDTECHNOLOGY.COM

